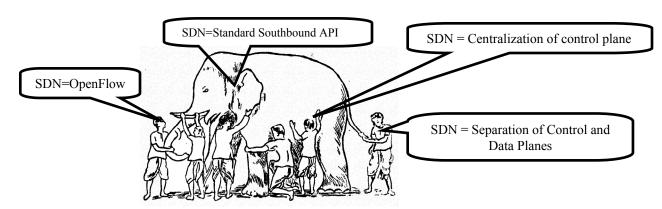
# OpenFlow, Software Defined Networking (SDN) and Network Function Virtualization (NFV)



#### Raj Jain

Washington University in Saint Louis Saint Louis, MO 63130 Jain@cse.wustl.edu

These slides and audio/video recordings of this tutorial are at:

http://www.cse.wustl.edu/~jain/tutorials/unsw14.htm



- 1. OpenFlow and Tools
- 2. Software Defined Networking (SDN)
- 3. Network Function Virtualization (NFV)

#### Part I: OpenFlow and Tools

- Planes of Networking
- OpenFlow
- OpenFlow Switches including Open vSwitch
- OpenFlow Evolution
- OpenFlow Configuration Protocol (OF-Config)
- OpenFlow Notification Framework
- OpenFlow Controllers

#### **Part II: Software Defined Networking**

- □ What is SDN?
- Alternative APIs: XMPP, PCE, ForCES, ALTO
- OpenDaylight SDN Controller Platform and Tools

#### **Part III: Network Function Virtualization**

- □ What is NFV?
- NFV and SDN Relationship
- ETSI NFV ISG Specifications
- Concepts, Architecture, Requirements, Use cases
- Proof-of-Concepts and Timeline

#### Part I: OpenFlow and Tools

- Planes of Networking
- OpenFlow
- OpenFlow Operation
- OpenFlow Evolution
- OpenFlow Configuration Protocol (OF-Config)
- OpenFlow Notification Framework
- OpenFlow Controllers

#### **Planes of Networking**

- Data Plane: All activities involving as well as resulting from data packets sent by the end user, e.g.,
  - > Forwarding
  - > Fragmentation and reassembly
  - > Replication for multicasting
- □ Control Plane: All activities that are <u>necessary</u> to perform data plane activities but do not involve end-user data packets
  - Making routing tables
  - > Setting packet handling policies (e.g., security)
  - > Base station beacons announcing availability of services

Ref: Open Data Center Alliance Usage Model: Software Defined Networking Rev 1.0,"

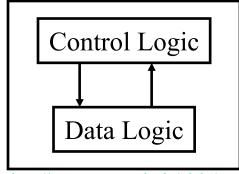
http://www.opendatacenteralliance.org/docs/Software\_Defined\_Networking\_Master\_Usage\_Model\_Rev1.0.pdf

#### Planes of Networking (Cont)

- Management Plane: All activities related to provisioning and monitoring of the networks
  - > Fault, Configuration, Accounting, Performance and Security (FCAPS).
  - > Instantiate new devices and protocols (Turn devices on/off)
  - $\rightarrow$  Optional  $\Rightarrow$  May be handled manually for small networks.
- Services Plane: Middlebox services to improve performance or security, e.g.,
  - Load Balancers, Proxy Service, Intrusion Detection, Firewalls, SSL Off-loaders
  - ➤ Optional ⇒ Not required for small networks

#### Data vs. Control Logic

- □ Data plane runs at line rate,
   e.g., 100 Gbps for 100 Gbps Ethernet ⇒ Fast Path
   ⇒ Typically implemented using special hardware,
   e.g., Ternary Content Addressable Memories (TCAMs)
- Some exceptional data plane activities are handled by the CPU in the switch ⇒ Slow path
   e.g., Broadcast, Unknown, and Multicast (BUM) traffic
- All control activities are generally handled by CPU



http://www.cse.wustl.edu/~jain/tutorials/unsw14.htm

# **OpenFlow: Key Ideas**

- 1. Separation of control and data planes
- 2. Centralization of control
- 3. Flow based control

Ref: N. McKeown, et al., ``OpenFlow: Enabling Innovation in Campus Networks," ACM SIGCOMM CCR, Vol. 38, No. 2, April 2008, pp. 69-74.

#### **History of OpenFlow**

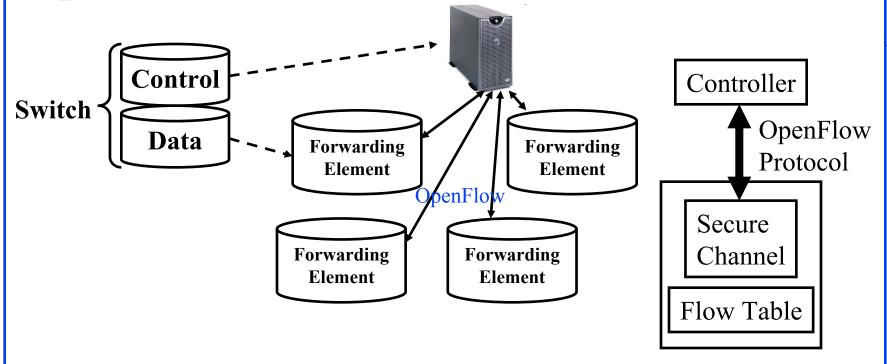
- □ 2006: Martin Casado, a PhD student at Stanford and team propose a clean-slate security architecture (SANE) which defines a centralized control of security (in stead of at the edge as normally done). Ethane generalizes it to all access policies.
- □ April 2008: OpenFlow paper in ACM SIGCOMM CCR
- □ 2009: Stanford publishes OpenFlow V1.0.0 specs
- ☐ June 2009: Martin Casado co-founds Nicira
- March 2010: Guido Appenzeller, head of clean slate lab at Stanford, cofounds Big Switch Networks
- March 2011: Open Networking Foundation is formed
- □ Oct 2011: First Open Networking Summit.

  Juniper, Cisco announce plans to incorporate.
- □ July 2012: VMware buys Nicira for \$1.26B
- Nov 6, 2013: Cisco buys Insieme for \$838M

Ref: ONF, "The OpenFlow Timeline," <a href="http://openflownetworks.com/of\_timeline.php">http://openflownetworks.com/of\_timeline.php</a>
Washington University in St. Louis

http://www.cse.wustf.edu/~jain/tutorials/unsw14.htm

#### Separation of Control and Data Plane



- Control logic is moved to a controller
- Switches only have forwarding elements
- One expensive controller with a lot of cheap switches
- OpenFlow is the protocol to send/receive forwarding rules from controller to switches

#### **OpenFlow V1.0**

□ On packet arrival, match the header fields with flow entries in a table, if any entry matches, update the counters indicated in that entry and perform indicated actions

Flow Table: Header Fields Counters Actions
Header Fields Counters Actions

Header Fields Counters Actions

Header Fields Counters Actions

Ingress Ether Ether VLAN VLAN IP IP IP IP Src L4 Dst L4 Source Dest ID Dst | Proto | ToS | Port Port Priority Src Port

Ref: http://archive.openflow.org/documents/openflow-spec-v1.0.0.pdf

Washington University in St. Louis <a href="http://www.cse.wustl.edu/~jain/tutorials/unsw14.htm">http://www.cse.wustl.edu/~jain/tutorials/unsw14.htm</a>

#### Flow Table Example

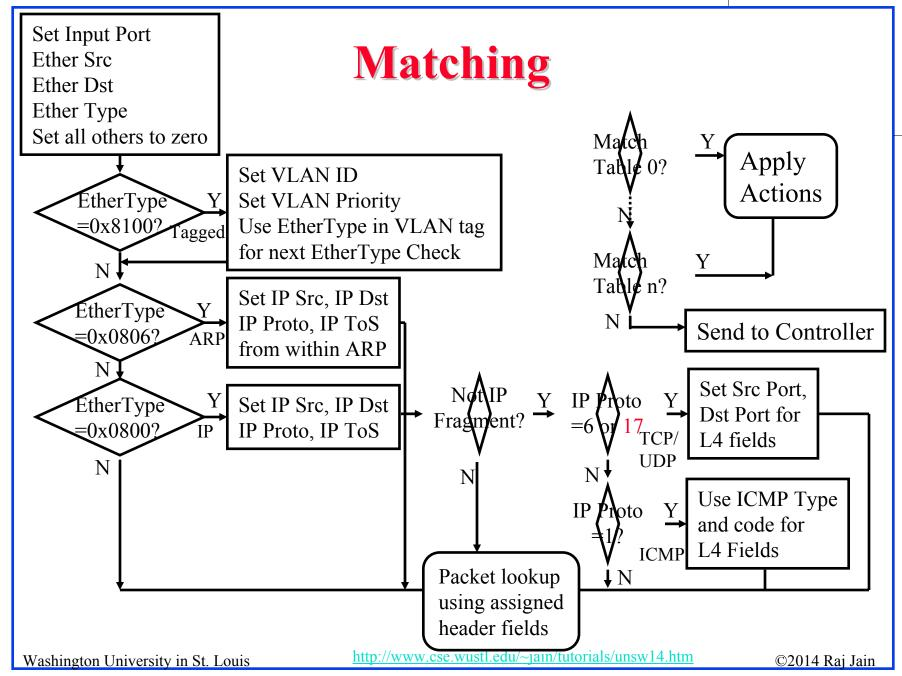
Port	Src MAC	Dst MAC	VLAN ID	Priority	EtherType	Src IP	Dst IP	IP Proto	IP ToS	Src L4 Port ICMP Type	Dst L4 Port ICMP Code	Action	Counter
*	*	0A:C8:*	*	*	*	*	*	*	*	*	*	Port 1	102
*	*	*	*	*	*	*	192.168.*.*	*	*	*	*	Port 2	202
*	*	*	*	*	*	*	*	*	*	21	21	Drop	420
*	*	*	*	*	*	*	*	0x806	*	*	*	Local	444
*	*	*	*	*	*	*	*	0x1*	*	*	*	Controller	1

- □ Idle timeout: Remove entry if no packets received for this time
- Hard timeout: Remove entry after this time
- ☐ If both are set, the entry is removed if either one expires.

Ref: S. Azodolmolky, "Software Defined Networking with OpenFlow," Packt Publishing, October 2013, 152 pp., ISBN:978-1-84969-872-6 (Safari Book)

Washington University in St. Louis

 $\underline{http://www.cse.wustl.edu/\sim}jain/tutorials/unsw14.htm$ 



#### **Counters**

Per Table	Per Flow	Per Port	Per Queue	
Active Entries	Received Packets	Received Packets	Transmit Packets	
Packet Lookups	Received Bytes	Transmitted Packets	Transmit Bytes	
Packet Matches	Duration (Secs)	Received Bytes	Transmit overrun	
			errors	
	Duration (nanosecs)	Transmitted Bytes		
		Receive Drops		
		Transmit Drops		
		Receive Errors		
		Transmit Errors		
		Receive Frame		
		Alignment Errors		
		Receive Overrun		
		erorrs		
		Receive CRC		
		Errors		
		Collisions		

Washington University in St. Louis

 $\underline{http://www.cse.wustl.edu/\sim}jain/tutorials/unsw14.htm$ 

©2014 Raj Jain

#### **Actions**

- □ Forward to Physical Port *i* or to *Virtual Port*:
  - > All: to all interfaces <u>except</u> incoming interface
  - > Controller: encapsulate and send to controller
  - > Local: send to its local networking stack
  - > Table: Perform actions in the flow table
  - > In\_port: Send back to input port
  - > Normal: Forward using traditional Ethernet
  - > Flood: Send along minimum spanning tree except the incoming interface
- $\square$  Enqueue: To a particular queue in the port  $\Rightarrow$  QoS
- Drop
- Modify Field: E.g., add/remove VLAN tags, ToS bits, Change TTL

#### **Actions (Cont)**

- Masking allows matching only selected fields,
   e.g., Dest. IP, Dest. MAC, etc.
- ☐ If header matches an entry, corresponding actions are performed and counters are updated
- ☐ If no header match, the packet is queued and the header is sent to the controller, which sends a new rule. Subsequent packets of the flow are handled by this rule.
- Secure Channel: Between controller and the switch using TLS
- Modern switches already implement flow tables, typically using Ternary Content Addressable Memories (TCAMs)
- □ Controller can change the forwarding rules if a client moves
   ⇒ Packets for mobile clients are forwarded correctly
- □ Controller can send flow table entries beforehand (**Proactive**) or Send on demand (**Reactive**). OpenFlow allows both models.

Washington University in St. Louis

http://www.cse.wustl.edu/~jain/tutorials/unsw14.htm

©2014 Rai Jain

#### Hardware OpenFlow Switches

- □ Arista 7050
- Brocade MLXe, Brocade CER, Brocade CES
- Extreme Summit x440, x460, x670
- Huawei openflow-capable router platforms
- □ HP 3500, 3500yl, 5400zl, 6200yl, 6600, and 8200zl (the old-style L3 hardware match platform)
- HP V2 line cards in the 5400zl and 8200zl (the newer L2 hardware match platform)
- □ IBM 8264
- Juniper (MX, EX)
- □ NEC IP8800, NEC PF5240, NEC PF5820
- NetGear 7328SO, NetGear 7352SO
- □ Pronto (3290, 3295, 3780) runs the shipping pica8 software
- Switch Light platform

#### Software OpenFlow Switches

- □ Indigo: Open source implementation that runs on physical switches and uses features of the ASICs to run OpenFlow
- LINC: Open source implementation that runs on Linux, Solaris, Windows, MacOS, and FreeBSD
- □ Pantou: Turns a commercial wireless router/access point to an OpenFlow enabled switch. OpenFlow runs on OpenWRT. Supports generic Broadcom and some models of LinkSys and TP-Link access points with Broadcom and Atheros chipsets.
- □ Of13softswitch: User-space software switch based on Ericsson TrafficLab 1.1 softswitch
- XORPlus: Open source switching software to drive high-performance ASICs. Supports STP/RSTP/MSTP, LCAP, QoS, VLAN, LLDP, ACL OSPF/ECMP, RIP, IGMP, IPv6, PIM-SM
- **□** Open vSwitch

Ref: http://www.openvswitch.org/, http://www.projectfloodlight.org/indigo/, http://flowforwarding.github.io/LINC-Switch/, http://github.com/CPqD/openflow-openwrt, http://cpqd.github.io/ofsoftswitch13/, http://sourceforge.net/projects/xorplus

Washington University in St. Louis

http://www.cse.wustl.edu/~jain/tutorials/unsw14.htm

©2014 Rai Jain

#### **Open vSwitch**

- Open Source Virtual Switch
- Nicira Concept
- Can Run as a stand alone hypervisor switch or as a distributed switch across multiple physical servers
- □ Default switch in XenServer 6.0, Xen Cloud Platform and supports Proxmox VE, VirtualBox, Xen KVM
- □ Integrated into many cloud management systems including OpenStack, openQRM, OpenNebula, and oVirt
- □ Distributed with Ubuntu, Debian, Fedora Linux. Also FreeBSD
- Intel has an accelerated version of Open vSwitch in its own Data Plane Development Kit (DPDK)

Ref: <a href="http://openvswitch.org/">http://openvswitch.org/</a>

#### **Open vSwitch Features**

- Inter-VM communication monitoring via:
  - NetFlow: Cisco protocol for sampling and collecting traffic statistics (RFC 3954)
  - > **sFlow**: Similar to NetFlow by sflow.org (RFC 3176)
  - > **Jflow**: Juniper's version of NetFlow
  - > NetStream: Huawei's version of NetFlow
  - > IPFIX: IP Flow Information Export Protocol (RFC 7011) IETF standard for NetFlow
  - > SPAN, RSPAN: Remote Switch Port Analyzer port mirroring by sending a copy of all packets to a monitor port
  - > **GRE-tunneled mirrors**: Monitoring device is remotely connected to the switch via a GRE tunnel

#### **Open vSwitch Features (Cont)**

- □ Link Aggregation Control Protocol (LACP)
- □ IEEE 802.1Q VLAN
- □ IEEE 802.1ag Connectivity Fault Management (CFM)
- Bidirectional Forwarding Detection (BFD) to detect link faults (RFC 5880)
- □ IEEE 802.1D-1998 Spanning Tree Protocol (STP)
- Per-VM traffic policing
- OpenFlow
- Multi-table forwarding pipeline
- □ IPv6
- □ GRE, VXLAN, IPSec tunneling
- Kernel and user-space forwarding engine options

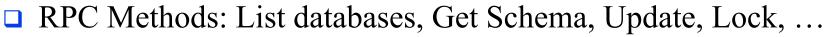
#### **OVSDB**

- Open vSwitch Database Management Protocol (OVSDB)
- Monitoring capability using publish-subscribe mechanisms
- Stores both provisioning and operational state
- □ Java Script Object Notation (JSON) used for schema format and for JSON-RPC over TCP for wire protocol (RFC 4627)

<database-schema>

"name": <id>
"version": <version>

"tables": {<id>: <table-schema>,...}



 Open vSwitch project includes open source OVSDB client and server implementations

Ref: B. Pfaff and B. Davie, "The Open vSwitch Database Management Protocol," IETF draft, Oct 2013, <a href="http://tools.ietf.org/html/draft-pfaff-ovsdb-proto-04">http://tools.ietf.org/html/draft-pfaff-ovsdb-proto-04</a>

Washington University in St. Louis

http://www.cse.wustl.edu/~jain/tutorials/unsw14.htm

©2014 Raj Jain

OpenFlow

ovs-vswitchd

Forwarding Path

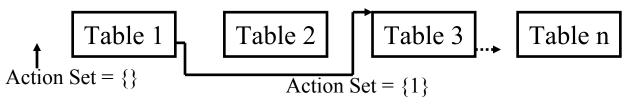
Control and Mgmt Cluster

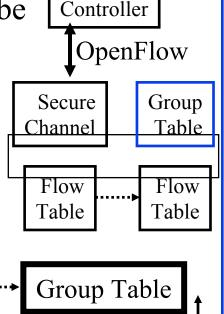
OVSDB.

**OVSDB Server** 

#### **OpenFlow V1.1**

- □ V1: Perform action on a match. Ethernet/IP only. Single Path Did not cover MPLS, Q-in-Q, ECMP, and efficient Multicast
- □ V1.1 Introduced *Table chaining, Group Tables, and added MPLS Label and MPLS traffic class to match fields.*
- □ **Table Chaining**: On a match, instruction may be
  - Immediate actions: modify packet, update match fields and/or
  - > Update action set, and/or
  - > Send match data and action set to *Table n*,
  - ➤ Go to <u>Group Table</u> entry n





Action Set =  $\{1,3,6,...\}$ 

http://www.cse.wustl.edu/~jain/tutorials/unsw14.htm

©2014 Raj Jain

# OpenFlow V1.1 (Cont)

- On a miss, the instruction may be to send packet to controller or continue processing with the sequentially next table
- Group Tables: each entry has a variable number of buckets
  - > All: Execute each bucket. Used for Broadcast, Multicast.
  - > **Select**: Execute one *switch selected* bucket. Used for port mirroring. Selection may be done by hashing some fields.
  - > **Indirect**: Execute one *predefined* bucket.
  - ightharpoonup Fast Failover: Execute the first live bucket  $\Rightarrow$  Live port
- New Features supported:
  - > Multipath: A flow can be sent over one of several paths
  - > MPLS: multiple labels, traffic class, TTL, push/pop labels
  - > Q-in-Q: Multiple VLAN tags, push/pop VLAN headers
  - > Tunnels: via virtual ports

Ref: <a href="http://archive.openflow.org/documents/openflow-spec-v1.1.0.pdf">http://archive.openflow.org/documents/openflow-spec-v1.1.0.pdf</a>

#### **OpenFlow V1.2**

- 1. IPv6 Support: Matching fields include IPv6 source address, destination address, protocol number, traffic class. ICMPv6 type, ICMPv6 code, IPv6 neighbor discovery header fields, and IPv6 flow labels.
- 2. Extensible Matches: Type-Length-Value (TLV) structure. Previously the order and length of match fields was fixed.
- 3. Experimenter extensions through dedicated fields and code points assigned by ONF

#### **OpenFlow 1.3**

- □ IPv6 extension headers: Can check if Hop-by-hop, Router, Fragmentation, Destination options, Authentication, Encrypted Security Payload (ESP), unknown extension headers are present
- □ MPLS Bottom-of-Stack bit matching
- MAC-in-MAC encapsulation
- □ Tunnel ID meta data: Support for tunnels (VxLAN, ...)
- □ Per-Connection Event Filtering: Better filtering of connections to multiple controllers
- Many auxiliary connections to the controller allow to exploit parallelism
- Better capability negotiation: Requests can span multiple messages
- More general experimenter capabilities allowed
- A separate flow entry for table miss actions

Ref: <a href="https://www.opennetworking.org/images/stories/downloads/sdn-resources/onf-specifications/openflow/openflow-spec-v1.3.0.pdf">https://www.opennetworking.org/images/stories/downloads/sdn-resources/onf-specifications/openflow/openflow-spec-v1.3.0.pdf</a>
Washington University in St. Louis

<a href="https://www.cse.wustl.edu/~jain/tutorials/unsw14.htm">http://www.cse.wustl.edu/~jain/tutorials/unsw14.htm</a>
©2014 Raj Jain

#### OpenFlow V1.3 (Cont)

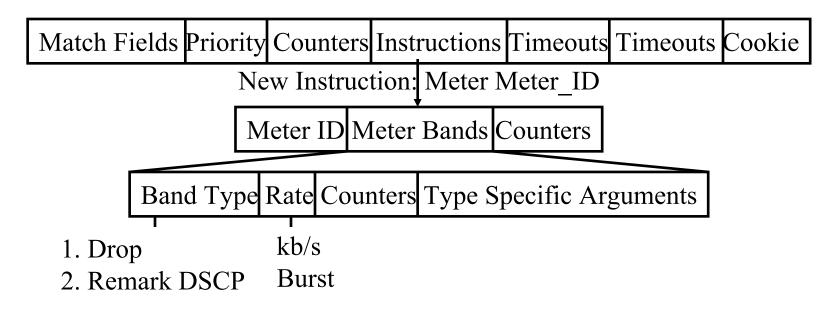
- Cookies: A cookie field is added to messages containing new packets sent to the controller. This helps controller process the messages faster than if it had to search its entire database.
- □ **Duration**: Duration field has been added to most stats. Helps compute rates.
- □ Per-flow counters can be disabled to improve performance
- Per Flow Meters and meter bands
- Meter: Switch element that can measure and control the rate of packets/bytes.

  - > A meter may have multiple bands

► Time

# OpenFlow V1.3 (Cont)

- > If on triggering a band the meter drops the packet, it is called rate limiter.
- > Other QoS and policing mechanisms can be designed using these meters
- > Meters are attached to a flow entry not to a queue or a port.
- > Multiple flow entries can all point to the same meter.



#### **OpenFlow V1.4**

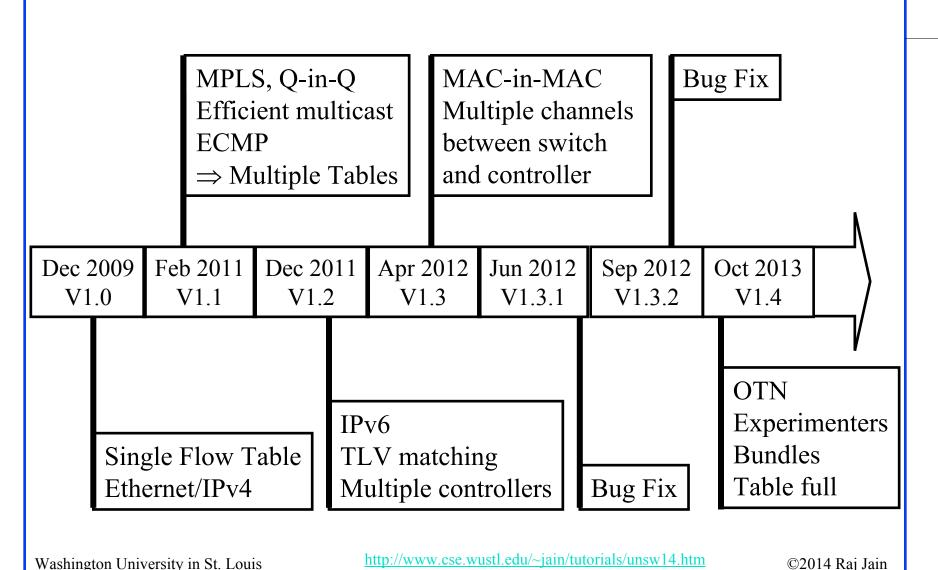
- □ Optical ports: Configure and monitor transmit and receive frequencies of lasers and their power
- □ Improved Extensibility: Type-Length-Value (TLV) encodings at most places ⇒ Easy to add new features in future
- Extended Experimenter Extension API: Can easily add ports, tables, queues, instructions, actions, etc.
- More information when a packet is sent to controller, e.g., no match, invalid TTL, matching group bucket, matching action, ...
- Controllers can select a subset of flow tables for monitoring
- □ Switches can evict entries of lower importance if table full
- Switches can notify controller if table is getting full
- □ Atomic execution of a **bundle** of instructions

Ref: <a href="https://www.opennetworking.org/images/stories/downloads/sdn-resources/onf-specifications/openflow/openflow-spec-v1.4.0.pdf">https://www.opennetworking.org/images/stories/downloads/sdn-resources/onf-specifications/openflow/openflow-spec-v1.4.0.pdf</a>
Washington University in St. Louis

<a href="https://www.opennetworking.org/images/stories/downloads/sdn-resources/onf-specifications/openflow/openflow-spec-v1.4.0.pdf">https://www.opennetworking.org/images/stories/downloads/sdn-resources/onf-specifications/openflow/openflow-spec-v1.4.0.pdf</a>
Washington University in St. Louis

<a href="https://www.cse.wustl.edu/~jain/tutorials/unsw14.htm">https://www.cse.wustl.edu/~jain/tutorials/unsw14.htm</a>
©2014 Raj Jain</a>

# **OpenFlow Evolution Summary**



#### **Bootstrapping**

- Switches require initial configuration: Switch IP address,
   Controller IP address, Default gateway
- Switches connect to the controller
- Switch provides configuration information about ports
- □ Controller installs a rule to forward LLDP packets to controller and then sends, one by one, LLDP packets to be sent out to port i (i=1, 2, ..., n) which are forwarded to respective neighbors. The neighbors send the packets back to controller.
- Controller determines the topology from LLDP packets
- LLDP is a one-way protocol to advertise the capabilities at fixed intervals.

Ref: S. Sharma, et al., "Automatic Bootstrapping of OpenFlow Networks," 19<sup>th</sup> IEEE Workshop on LANMAN, 2013, pp. 1-6, <a href="http://ieeexplore.ieee.org/stamp/stamp.jsp?tp=&arnumber=6528283">http://ieeexplore.ieee.org/stamp/stamp.jsp?tp=&arnumber=6528283</a> (Available to subscribers only)

Washington University in St. Louis

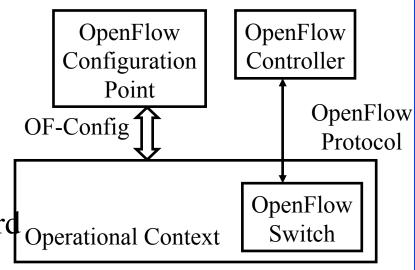
http://www.cse.wustl.edu/~jain/tutorials/unsw14.htm

# **OpenFlow Configuration Protocol (OF-Config)**

- OpenFlow Control Point: Entity that configures OpenFlow switches
- OF-Config: Protocol used for configuration and management of OpenFlow Switches.

Assignment of OF controllers so that switches can initiate connections to them:

- > IP address of controller
- > Port number at the controller
- Transport protocol: TLS or TCP
- Configuration of queues (min/max rates) and ports
- Enable/disable receive/forward speed, media on ports

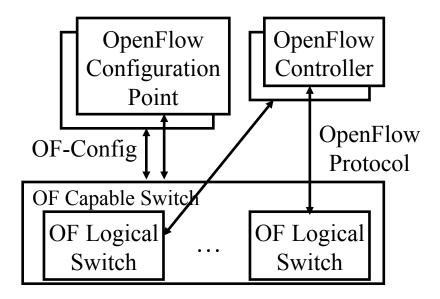


Ref: Cisco, "An Introduction to OpenFlow," Feb 2013,

http://www.cisco.com/web/solutions/trends/open\_network\_environment/docs/cisco\_one\_webcastan, introduction\_to\_openflowfebruary142013.pdf
Washington University in St. Louis http://www.cse.wustf.edu/~jain/tutorials/unsw14.htm ©2014 Raj Jain

#### **OF-Config (Cont)**

- A physical switch = one or more logical switches each controlled by an OF Controller
- OF-Config allows configuration of logical switches.



Ref: ONF, "OpenFlow Management and Configuration Protocol (OF-Config 1.1.1)," March 23, 2013,

https://www.opennetworking.org/images/stories/downloads/sdn-resources/onf-specifications/openflow-config/of-config-1-1-1.pdf

Washington University in St. Louis

http://www.cse.wustl.edu/~jain/tutorials/unsw14.htm

©2014 Raj Jain

35

#### **OF-Config Concepts**

- □ OF Capable Switch: Physical OF switch.

  Can contain one or more OF logical switches.
- □ OpenFlow Configuration Point: configuration service
- □ **OF Controller**: Controls logical switch via OF protocol
- **□ Operational Context**: OF logical switch
- OF Queue: Queues of packets waiting for forwarding
- □ OF Port: forwarding interface. May be physical or logical.
- □ OF Resource: ports, queues, certificates, flow tables and other resources of OF capable switches assigned to a logical switch
- **Datapath ID**: 64-ID of the switch. Lower 48-bit = Switch MAC address, Upper 16-bit assigned by the operator

#### **OF-Config Evolution**

- □ V1.0 (Jan 2012): Based on OpenFlow V1.2
  - > Assign controllers to logical switches
  - > Retrieve logical switch configurations
  - > Configure ports and queues
- □ V1.1 (May 2012): Based on OpenFlow V1.3
  - > Configuration of certificates
  - > Capability Discovery: Retrieve logical switch capabilities
  - > Configure logical tunnels (VXLAN, NVGRE, ...)
- □ V1.1.1 (Jan 2013): Bug Fix. Versioning support
- V1.2: Based on OpenFlow V1.4
  - > Simple topology Detection
  - > Assigning resources to logical switches

Ref: https://www.opennetworking.org/images/stories/downloads/sdn-resources/onf-specifications/openflow-config/of-config1dot0-final.pdf
https://www.opennetworking.org/images/stories/downloads/sdn-resources/onf-specifications/openflow-config/of-config-1.1.pdf
https://www.opennetworking.org/images/stories/downloads/sdn-resources/onf-specifications/openflow-config/of-config-1-1-1.pdf
Washington University in St. Louis
http://www.cse.wustl.edu/~jain/tutorials/unsw14.htm
©2014 Rai Jain

#### **OpenFlow Notification Framework**

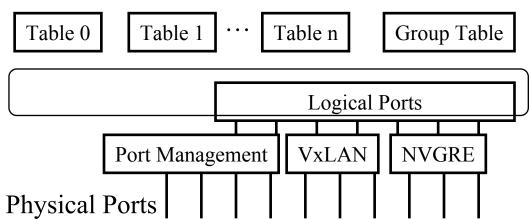
- **Notification**: Event triggered messages, e.g., link down
- □ Publish/subscribe model: Switch = publisher. OpenFlow controller or OpenFlow config points, and others can subscribe. They will be notified about the events they subscribe.
- □ Use ITU-T M.3702 Notifications: Attribute value change, Communication alarm, Environmental alarm, Equipment alarm, QoS alarm, Processing error alarm, Security alarm, State change, Object creation and deletion
- □ Pre-existing Notifications: Do not fit in the framework but will be recognized.
  - > OpenFlow: Packet-in, Flow removed, Port Status, Error, Hello, Echo request, Echo reply, Experimenter
  - > OpenFlow Config: OpenFlow logical switch instantiation, OpenFlow capability switch capability change, Successful OpenFLow session establishment, Failed OpenFlow session establishment, Port failure or recovery

    www onennetworking.org/images/stories/downloads/sdn-resources/onf-specifications/openflow-config/of-notifications-framework-1.0.pdf

http://www.cse.wustl.edu/~iain/tutorials/unsw14.htm Washington University in St. Louis ©2014 Rai Jain

#### **Implementation Issues**

- 40+ matching fields in a flow
- Multiple tables, each with a large number of flow entries
- Instructions and actions for each table
- Need VXLAN, NVGRE, etc. support
- □ For a large network, flow level programming can take a long time



Ref: R. Oshana and S. Addepalli, "Networking Trends- Software Defined Networking, Network Virtualization and Cloud Orchestration," Asia Power Arch. Conf, Oct 2012, <a href="https://www.power.org/wp-content/uploads/2012/10/13.-FSL-SDN-Openflow-and-Cloud-computing-UPD Rob-Oshana.pdf">https://www.power.org/wp-content/uploads/2012/10/13.-FSL-SDN-Openflow-and-Cloud-computing-UPD Rob-Oshana.pdf</a>
Washington University in St. Louis

©2014 Rai Jain

#### **OpenFlow: Future Work Items**

- Each controller has its own way to program.

  Need a common standard "Northbound API" (ONF NBI group)
- No standard API for communication between controllers of overlapping domain ⇒ Need an East-West API
- Ability to continue operation when the controller is down
- Many other packet formats (non-IP, non-Ethernet, ...)
- □ Flow  $\Rightarrow$  Decide once, use many times  $\Rightarrow$  Performance
  - > But does not help non-flow based request/response apps
- Need API to encrypt data plane packets, to inject packets, to instantiate a service, such as a firewall, IDS, on the switch
- Need to program an abstract view, e.g., source to destination, without knowing the physical network

Ref: http://onrc.stanford.edu/research modern sdn stack.html

Ref: T. Nadeau and K. Gray, "SDN," O'Reilly, 2013, 384 pp, ISBN:978-1-449-34230-2

Washington University in St. Louis <a href="http://www.cse.wustl.edu/~jain/tutorials/unsw14.htm">http://www.cse.wustl.edu/~jain/tutorials/unsw14.htm</a>

#### **OpenFlow Controllers**

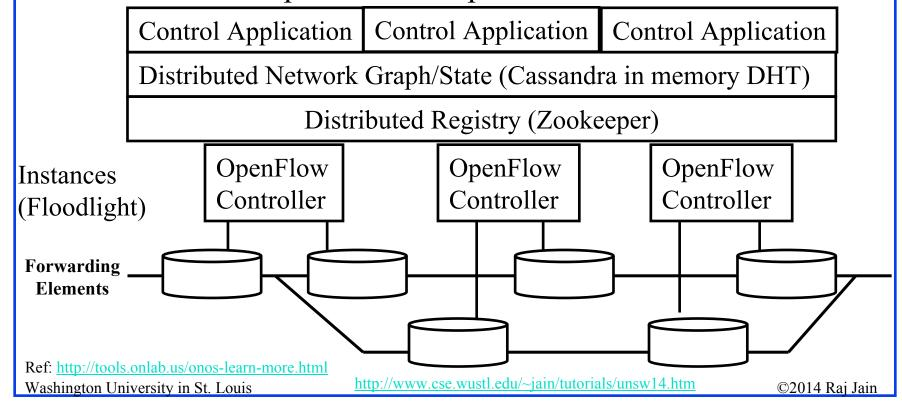
- 1. NOX
- 2. POX
- 3. SNAC
- 4. Beacon
- 5. Trema
- 6. Maestro
- 7. Floodlight
- 8. ONIX
- 9. ONOS

Many more...This is not a complete list.

#### **ONOS**

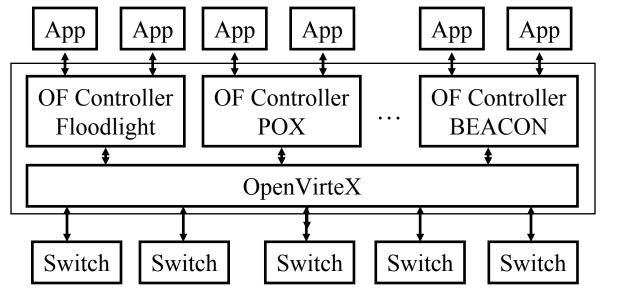
- Open Network Operating System:Distributed OpenFlow OS for a large WAN
- 8-10 instances in a cluster.

  Each Instance responsible for a part of a network



# OpenVirteX (OVX)

- □ Transparent Proxy between OpenFlow switches and multiple OpenFlow Controllers. Slices defined by header fields.
- □ Creates network slices that can be managed by different controllers ⇒ Isolates slices from each other
- ightharpoonup All control traffic goes through OVX  $\Rightarrow$  Slight latency



Ref: http://tools.onlab.us/ovx.html

Washington University in St. Louis <a href="http://www.cse.wustl.edu/~jain/tutorials/unsw14.htm">http://www.cse.wustl.edu/~jain/tutorials/unsw14.htm</a>

#### **Mininet**

- Widely used open source network emulation environment.
- □ Can simulate a number of end-hosts, switches, routers, links on a Linux
- Used for rapid prototyping of software define networks
- Built-in Open vSwitch, and a OpenFlow capable switch
- □ Command line launcher and Python API for creating networks of varying sizes, e.g., *mn* –*topo tree*, *depth*=2, *fanout*=3
- □ Useful diagnosite commands like iperf, ping, and other commands in a host, e.g., *mininet*> *h11 ifconfig* −*a*
- Mininet code for several popular commercial switches are available.

Ref: <a href="https://github.com/mininet/minin

# **Summary of Part I**

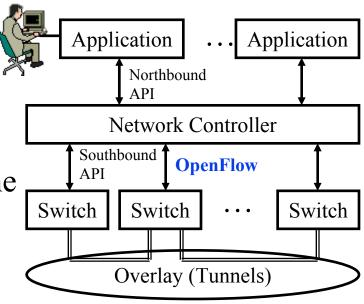
- 1. Four planes of Networking: Data, Control, Management, Service
- OpenFlow separates control plane and moves it to a central controller ⇒ Simplifies the forwarding element
- 3. Switches match incoming packets with flow entries in a table and handle it as instructed. The controller supplies the flow tables and other instructions.
- 4. OpenFlow has been extended to IPv4, MPLS, IPv6, and Optical Network. But more work ahead.
- 5. ONOS controller, OVX virtualization, Mininet for emulation

# Part II: Software Defined Networking (SDN)

- □ What is SDN?
- Alternative APIs: XMPP, PCE, ForCES, ALTO
- OpenDaylight SDN Controller Platform and Tools

# **Origins of SDN**

- SDN originated from OpenFlow
- Centralized Controller
  - $\Rightarrow$  Easy to program
  - ⇒ Change routing policies on the fly
  - ⇒ Software Defined Network (SDN)
- □ Initially, SDN=
  - Separation of Control and Data Plane
  - Centralization of Control
  - > OpenFlow to talk to the data plane
- Now the definition has changed significantly.



#### **ONF Definition of SDN**

#### "What is SDN?

The physical separation of the network control plane from the forwarding plane, and where a control plane controls several devices."

- 1. Directly programmable
- 2. Agile: Abstracting control from forwarding
- 3. Centrally managed
- 4. Programmatically configured
- 5. Open standards-based vendor neutral

The above definition includes *How*.

Now many different opinions about *How*.

⇒SDN has become more general.

Need to define by *What*?



Ref: <a href="https://www.opennetworking.org/index.php?option=com\_content&view=article&id=686&Itemid=272&lang=en">https://www.opennetworking.org/index.php?option=com\_content&view=article&id=686&Itemid=272&lang=en</a>
Washington University in St. Louis

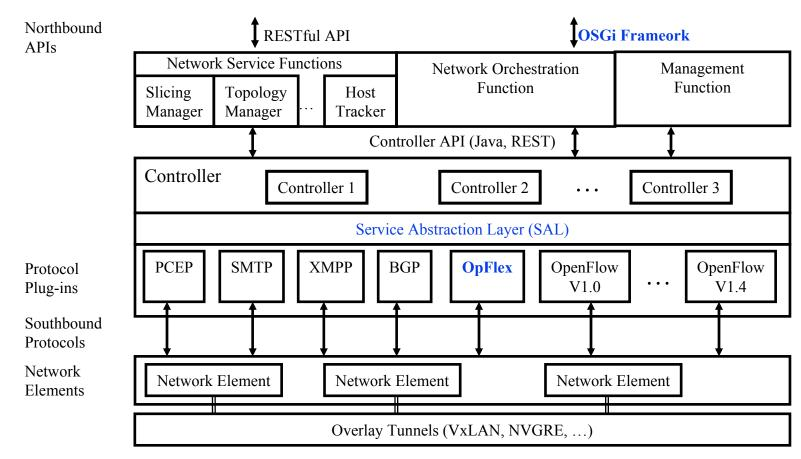
<a href="https://www.opennetworking.org/index.php?option=com\_content&view=article&id=686&Itemid=272&lang=en">https://www.opennetworking.org/index.php?option=com\_content&view=article&id=686&Itemid=272&lang=en</a>
Washington University in St. Louis

©2014 Rai Jain

#### What do We need SDN for?

- 1. Virtualization: Use network resource without worrying about where it is physically located, how much it is, how it is organized, etc.
- 2. Orchestration: Manage thousands of devices
- 3. Programmable: Should be able to change behavior on the fly.
- 4. Dynamic Scaling: Should be able to change size, quantity
- **5. Automation**: Lower OpEx
- 6. Visibility: Monitor resources, connectivity
- 7. Performance: Optimize network device utilization
- 8. Multi-tenancy: Sharing expensive infrastructure
- 9. Service Integration
- 10. Openness: Full choice of Modular plug-ins
- 11. Unified management of computing, networking, and storage

# SDN 2.0: OpenDaylight Style SDN



- □ NO-OpenFlow (Not Only OpenFlow) Multi-Protocol
- □ New work in **IETF** XMPP, ALTO, I2RS, PCEP, ....
- Linux Foundation

Washington University in St. Louis

http://www.cse.wustl.edu/~jain/tutorials/unsw14.htm

©2014 Raj Jain

#### **Current SDN Debate: What vs. How?**

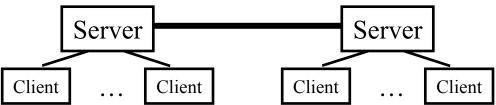
- □ SDN is easy if control plane is centralized but not necessary.
  Distributed solutions may be required for legacy equipment and for fail-safe operation.
- □ Complete removal of control plane may be harmful.

  Exact division of control plane between centralized controller and distributed forwarders is yet to be worked out
- □ SDN is easy with a standard southbound protocol like OpenFlow but one protocol may not work/scale in all cases
  - > Diversity of protocols is a fact of life.
  - > There are no standard operating systems, processors, routers, or Ethernet switches.
- ☐ If industry finds an easier way to solve the same problems by another method, that method may win. E.g., ATM vs. MPLS.

# XMPP

#### **XMPP**

- Extensible Messaging and Presence Protocol
- $\square$  Extensible  $\Rightarrow$  Using XML
- □ Similar to SMTP email protocol but for near real-time communication
- Each client has an ID, e.g., john@wustl.edu/mobile (John's mobile phone)
- $\Box$  Client sets up a connection with the server  $\Rightarrow$  Client is online
- □ Presence: Server maintains contact addresses and may let other contacts know that this client is now on-line
- **Messaging**: When a client sends a "chat" message to another clients, it is forwarded to these other clients
- Messages are "pushed" (⇒ real-time) as opposed to "polled" as in SMTP/POP emails.



Ref: P. Saint-Andre, et al., "XMPP: The Definitive Guide," O'Reilly, 2009, 320 pp., ISBN:9780596521264 (Safari Book) Washington University in St. Louis <a href="http://www.cse.wustl.edu/~jain/tutorials/unsw14.htm">http://www.cse.wustl.edu/~jain/tutorials/unsw14.htm</a> ©2014 Raj Jain



# XMPP (Cont)

#### **XMPP**

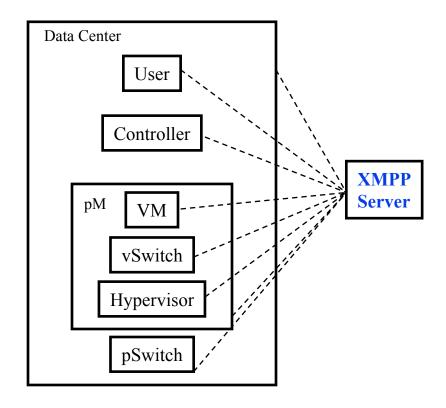
- XMPP is IETF standardization of Jabber protocol
- □ RFC 6121 defines XMPP using TCP connections. But HTTP is often used as transport to navigate firewalls
- □ All messages are XML encoded
  - ⇒ Not efficient for binary file transfers
  - ⇒ Out-of-band binary channels are often used with XMPP.
- □ A number of open-source implementations are available
- □ Variations of it are widely used in most instant messaging programs including Google, Skype, Facebook, ..., many games
- □ Used in IoT and data centers for management. Network devices have XMPP clients that respond to XMPP messages containing CLI management requests ⇒ You can manage your network using any other XMPP client, e.g., your mobile phone
- Arista switches can be managed by XMPP, Juniper uses XMPP as a southbound protocol for SDN

Ref: http://en.wikipedia.org/wiki/XMPP

#### **XMPP** in Data Centers

■ Everything is an XMPP entity.

It has its own contact list and authorizations.

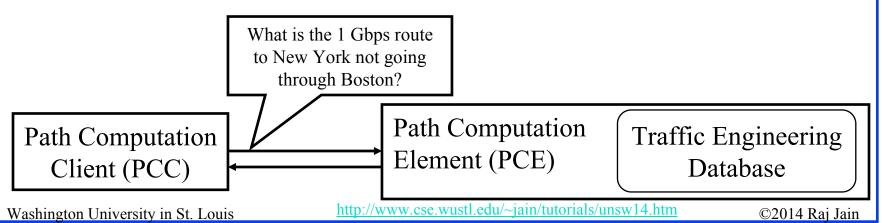


Ref: <a href="https://github.com/ArchipelProject/Archipel/wiki/Architecture-%26-Concepts">https://github.com/ArchipelProject/Archipel/wiki/Architecture-%26-Concepts</a>
Washington University in St. Louis

<a href="https://www.cse.wustl.edu/~jain/tutorials/unsw14.htm">https://www.cse.wustl.edu/~jain/tutorials/unsw14.htm</a>

# **Path Computation Element (PCE)**

- MPLS and GMPLS require originating routers to find paths that satisfy multiple constraints including not using any backup routers and having a given bandwidth etc.
- □ This may require more computer power or network knowledge than a router may have.
- □ IETF PCE working group has developed a set of protocols that allow a Path computation client (PCC), i.e., router to get the path from path computation element (PCE)
- □ PCE may be centralized or may be distributed in many or every router.



# PCE (Cont)

- □ PCE separates the route computation function from the forwarding function.
- Both functions may be resident in the same box or different boxes.
- □ 25+ RFCs documenting protocols for:
  - > PCE-to-PCC communication
  - > PCE-to-PCE communication (Multiple PCEs)
  - > PCE discovery

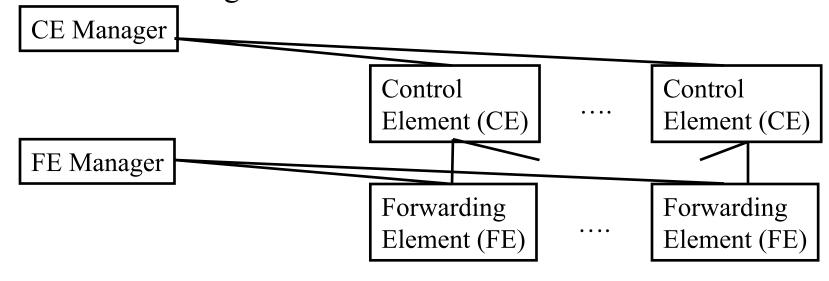
Ref: <a href="http://datatracker.ietf.org/wg/pce/">http://datatracker.ietf.org/wg/pce/</a>

Ref: http://en.wikipedia.org/wiki/Path computation element

Washington University in St. Louis <a href="http://www.cse.wustl.edu/~jain/tutorials/unsw14.htm">http://www.cse.wustl.edu/~jain/tutorials/unsw14.htm</a>

# Forwarding and Control Element Separation (ForCES)

- □ IETF working group since July 2001
- □ Control Elements (CEs) prepare the routing table for use by forwarding elements (FEs).
- Each CE may interact with one or more FEs
- There may be many CEs and FEs managed by a CE manager and a FE manager

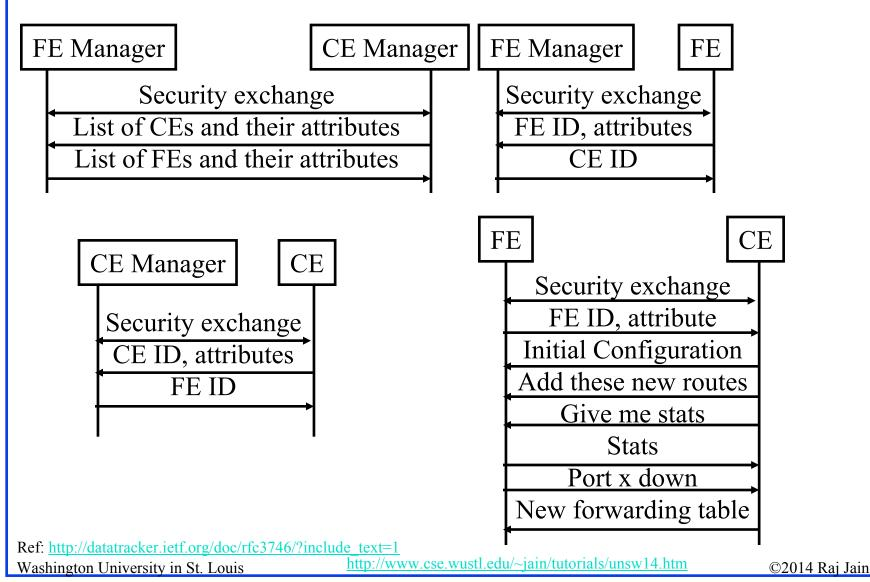


#### ForCES (Cont)

- □ Idea of control and data plane separation was used in BSD 4.4 *routing sockets* in early 1990s. It allowed routing tables to be controlled by a simple command line or by a route daemon.
- □ ForCES protocol supports exchange of:
  - > Port type, link speed, IP address
  - > IPv4/IPv6 unicast/multicast forwarding
  - > QoS including metering, policing, shaping, and queueing
  - > Packet classification
  - High-touch functions, e.g., Network Address Translation (NAT), Application-level Gateways (ALG)
  - > Encryptions to be applied to packets
  - > Measurement and reporting of per-flow traffic information

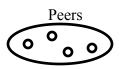
Ref: http://datatracker.ietf.org/doc/rfc3654/?include\_text=1

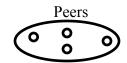
# Sample ForCES Exchanges



# **Application Layer Traffic Optimization** (ALTO)

■ IETF working group to optimize P2P traffic ⇒ Better to get files from nearby peers





- □ Provide guidance in peer selection
- ALTO Server: Has knowledge of distributed resources
- ALTO Client: Requests information from servers about the appropriate peers
- □ Ratio Criteria: Topological distance, traffic charges, ...
- ALTO Server could get information from providers or from nodes about their characteristics, e.g., flat-rate or volume based charging
- A client may get the list of potential peers and send it to the server, which can return a ordered list
- Also need a protocol for ALTO server discovery

Ref: J. Seedorf and E. Berger, "ALTO Problem Statement," <a href="http://datatracker.ietf.org/doc/rfc5693/?include\_text=1">http://datatracker.ietf.org/doc/rfc5693/?include\_text=1</a>

Ref: Y. Lee, et al., "ALTO Extensions for collecting Data Center Resource Information,"

http://datatracker.ietf.org/doc/draft-lee-alto-ext-dc-resource/?include\_text=1

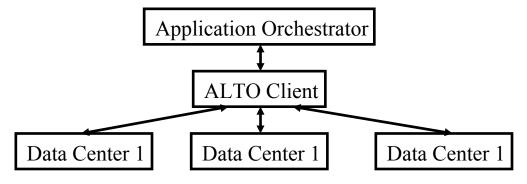
Washington University in St. Louis

http://www.cse.wustl.edu/~jain/tutorials/unsw14.htm

©2014 Raj Jain

#### **ALTO Extension**

- Now being extended to locate resources in data centers
- Need to be able to express
  - > resource (memory, storage, CPU, network) availability
  - > Cost of these resources
  - > Constraints on resources, e.g., bandwidth
  - > Constraints on structure, e.g., Power consumption
- ALTO client gets the info from various providers
- ☐ Issue of privacy of resource and cost info for the provider



Washington University in St. Louis

http://www.cse.wustl.edu/~jain/tutorials/unsw14.htm

©2014 Raj Jain

# **Summary of Part II**



- 1. SDN is the framework to automatically manage and control a large number of network devices and services in a multi-tenant environment
- 2. OpenFlow originated SDN but now many different southbound and northbound APIs, intermediate services and tools are being discussed and implemented by the industry, e.g., XMPP, ForCES, PCE, ALTO
- 3. OpenDaylight SDN Controller platform is the leading open source SDN controller project under Linux Foundation
- 4. It uses REST APIs and OSGI framework for modularity

#### Part III: Network Function Virtualization (NFV)

- □ What is NFV?
- NFV and SDN Relationship
- ETSI NFV ISG Specifications
- Concepts, Architecture, Requirements, Use cases
- Proof-of-Concepts and Timeline

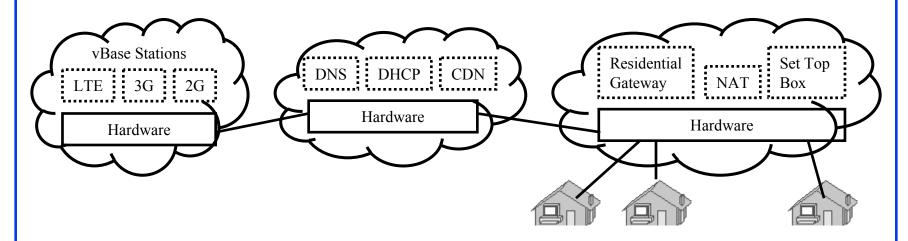
#### **Four Innovations of NFV**

- 4. Standard API's between Modules
- 3. Implementation in Virtual Machines
- 2. Network Function Modules
- 1. Software implementation of network

#### **Network Function Virtualization (NFV)**

- Fast standard hardware ⇒ Software based Devices
   Routers, Firewalls, Broadband Remote Access Server (BRAS)
   ⇒ A.k.a. white box implementation
- 2. Function Modules (Both data plane and control plane)

  ⇒ DHCP (Dynamic Host control Protocol), NAT (Network Address Translation), Rate Limiting,

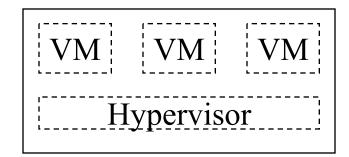


Ref: ETSI, "NFV – Update White Paper," Oct 2013, <a href="http://www.tid.es/es/Documents/NFV">http://www.tid.es/es/Documents/NFV</a> White <a href="http://www.tead/es/es/Documents/NFV">PaperV2.pdf</a> (Must read)
Washington University in St. Louis

\$\text{Louis}\$ \frac{\text{http://www.cse.wustl.edu/~jain/tutorials/unsw14.htm}\$ \$\text{@2014 Raj Jain}\$

# NFV (Cont)

- 3. Virtual Machine implementation
  - ⇒ Virtual appliances
  - ⇒ All advantages of virtualization (quick provisioning, scalability, mobility, Reduced CapEx, Reduced OpEx, ...)



**4. Standard APIs**: New ISG (Industry Specification Group) in ETSI (European Telecom Standards Institute) set up in November 2012

# Why We need NFV?

- 1. Virtualization: Use network resource without worrying about where it is physically located, how much it is, how it is organized, etc.
- 2. Orchestration: Manage thousands of devices
- 3. Programmable: Should be able to change behavior on the fly.
- 4. Dynamic Scaling: Should be able to change size, quantity
- 5. Automation
- 6. Visibility: Monitor resources, connectivity
- 7. Performance: Optimize network device utilization
- 8. Multi-tenancy
- 9. Service Integration
- 10. Openness: Full choice of Modular plug-ins

Note: These are exactly the same reasons why we need SDN.

Washington University in St. Louis

http://www.cse.wustl.edu/~jain/tutorials/unsw14.htm

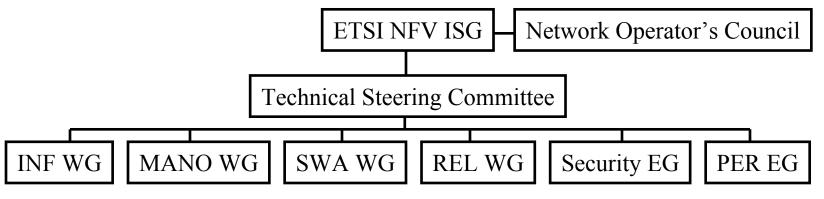
# NFV and SDN Relationship

- Concept of NFV originated from SDN
  - ⇒ First ETSI white paper showed overlapping Venn diagram
  - ⇒ It was removed in the second version of the white paper
- NFV and SDN are complementary.
   One does not depend upon the other.
   You can do SDN only, NFV only, or SDN and NFV.
- Both have similar goals but approaches are very different.
- SDN needs new interfaces, control modules, applications. NFV requires moving network applications from dedicated hardware to virtual containers on commercial-off-the-shelf (COTS) hardware
- NFV is present. SDN is the future.
- Virtualization alone provides many of the required features
- Not much debate about NFV.

#### **Mobile Network Functions**

- □ Switches, e.g., Open vSwitch
- □ Routers, e.g., Click
- Home Location Register (HLR),
- Serving GPRS Support Node (SGSN),
- □ Gateway GPRS Support Node (GGSN),
- Combined GPRS Support Node (CGSN),
- Radio Network Controller (RNC),
- Serving Gateway (SGW),
- Packet Data Network Gateway (PGW),
- Residential Gateway (RGW),
- Broadband Remote Access Server (BRAS),
- Carrier Grade Network Address Translator (CGNAT),
- Deep Packet Inspection (DPI),
- Provider Edge (PE) Router,
- Mobility Management Entity (MME),
- Element Management System (EMS)

#### **ETSI NFV ISG**



- □ Industry Specification Group (ISG)'s goal is to define the requirements.
- Four Working Groups:
  - > INF: Architecture for the virtualization Infrastructure
  - > MANO: Management and orchestration
  - > **SWA**: Software architecture
  - > **REL**: Reliability and Availability, resilience and fault tolerance

Ref: M. Cohn, "NFV, An Insider's Perspective: Part 1: Goals, History, and Promise," Sep 2013,

http://www.sdncentral.com/education/nfv-insiders-perspective-part-1-goals-history-promise/2013/09/

Washington University in St. Louis <a href="http://www.cse.wustl.edu/~jain/tutorials/unsw14.htm">http://www.cse.wustl.edu/~jain/tutorials/unsw14.htm</a>

©2014 Raj Jain

# **ETSI NFV ISG (Cont)**

- Two Expert Groups:
  - > Security Expert Group: Security
  - Performance and Portability Expert Group: Scalability, efficiency, and performance VNFs relative to current dedicated hardware

# **NFV Specifications**

- 1. NFV Use cases (GS NFV 001)
- 2. NFV Architectural Framework (GS NFV 002)
- 3. Terminology for Main Concepts in NFV (GS NFV 003)
- 4. NFV Virtualization Requirements (GS NFV 004)
- 5. NFV Proof of Concepts Framework (GS NFV-PER 002)

## **NFV Concepts**

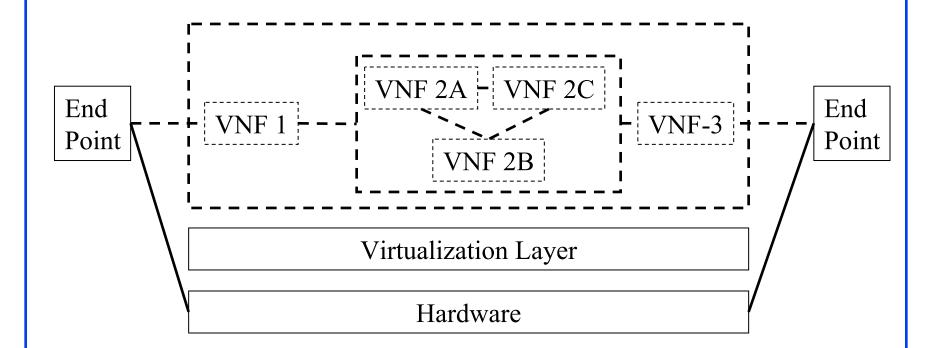
- Network Function (NF): Functional building block with a well defined interfaces and well defined functional behavior
- □ Virtualized Network Function (VNF): Software implementation of NF that can be deployed in a virtualized infrastructure
- VNF Set: Connectivity between VNFs is not specified, e.g., residential gateways
- VNF Forwarding Graph: Service chain when network connectivity order is important, e.g., firewall, NAT, load balancer
- NFV Infrastructure (NFVI): Hardware and software required to deploy, mange and execute VNFs including computation, networking, and storage.

Ref: ETSI, "Architectural Framework," Oct 2013, <a href="http://www.etsi.org/deliver/etsi\_gs/NFV/001\_099/002/01.01.01\_60/gs\_NFV002v010101p.pdf">http://www.etsi.org/deliver/etsi\_gs/NFV/001\_099/002/01.01.01\_60/gs\_NFV002v010101p.pdf</a>
Ref: ETSI, "NFV Terminology for Main Concepts in NFV," Oct 2013, <a href="http://www.etsi.org/deliver/etsi\_gs/NFV/001\_099/003/01.01.01\_60/gs\_NFV003v010101p.pdf">http://www.etsi.org/deliver/etsi\_gs/NFV/001\_099/003/01.01.01\_60/gs\_NFV003v010101p.pdf</a>
Ref: W. Xu, et al., "Data Models for NFV," IETF Draft, Sep 2013, <a href="http://tools.ietf.org/html/draft-xjz-nfv-model-datamodel-00">http://tools.ietf.org/html/draft-xjz-nfv-model-datamodel-00</a>
Washington University in St. Louis

\[
\text{02014 Rai Jain}
\]
\[
\text{Q2014 Rai Jain}
\]

# **Network Forwarding Graph**

An end-to-end service may include nested forwarding graphs



Ref: ETSI, "Architectural Framework," Oct 2013,

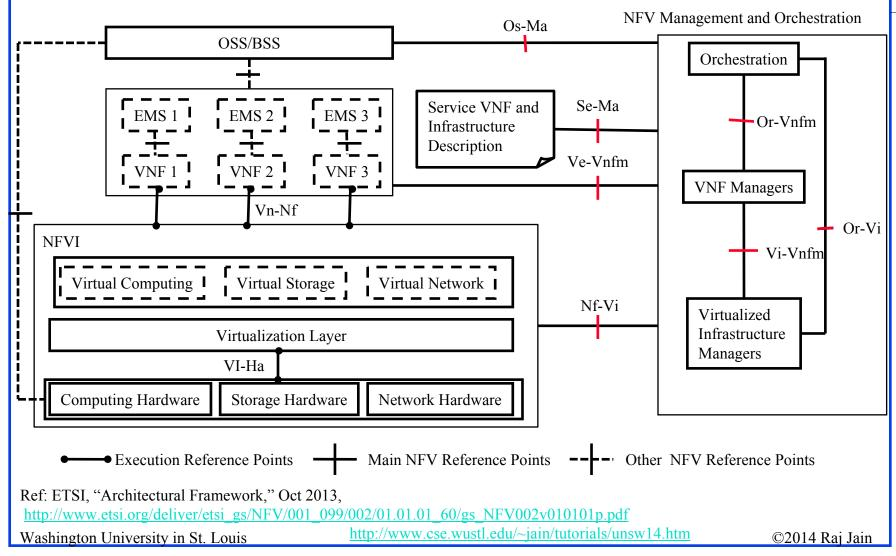
http://www.etsi.org/deliver/etsi\_gs/NFV/001\_099/002/01.01.01\_60/gs\_NFV002v010101p.pdf

Washington University in St. Louis

http://www.cse.wustl.edu/~jain/tutorials/unsw14.htm

©2014 Raj Jain

#### **NFV** Architecture



#### **NFV Reference Points**

Reference Point: Points for inter-module specification

- 1. Virtualization Layer-Hardware Resources (VI-Ha)
- 2. VNF NFVI (Vn-Nf)
- 3. Orchestrator VNF Manager (Or-Vnfm)
- 4. Virtualized Infrastructure Manager VNF Manager (Vi-Vnfm)
- 5. Orchestrator Virtualized Infrastructure Manager (Or-Vi)
- 6. NFVI-Virtualized Infrastructure Manager (Nf-Vi)
- 7. Operation Support System (OSS)/Business Support Systems (BSS) NFV Management and Orchestration (Os-Ma)
- 8. VNF/ Element Management System (EMS) VNF Manager (Ve-Vnfm)
- 9. Service, VNF and Infrastructure Description NFV Management and Orchestration (Se-Ma): VNF Deployment template, VNF Forwarding Graph, service-related information, NFV infrastructure information

Ref: ETSI, "Architectural Framework," Oct 2013, <a href="http://www.etsi.org/deliver/etsi\_gs/NFV/001\_099/002/01.01.01\_60/gs\_NFV002v010101p.pdf">http://www.etsi.org/deliver/etsi\_gs/NFV/001\_099/002/01.01.01\_60/gs\_NFV002v010101p.pdf</a>
Washington University in St. Louis

<a href="http://www.cse.wustl.edu/~jain/tutorials/unsw14.htm">http://www.cse.wustl.edu/~jain/tutorials/unsw14.htm</a>
©2014 Raj Jain</a>

## **NFV Framework Requirements**

- 1. General: Partial or full Virtualization, Predictable performance
- 2. Portability: Decoupled from underlying infrastructure
- 3. Performance: as described and facilities to monitor
- **4. Elasticity**: Scalable to meet SLAs. Movable to other servers.
- 5. Resiliency: Be able to recreate after failure.

  Specified packet loss rate, calls drops, time to recover, etc.
- 6. Security: Role-based authorization, authentication
- 7. Service Continuity: Seamless or non-seamless continuity after failures or migration

Ref: ETSI, "NFV Virtualization Requirements,", Oct 2013, 17 pp.,

http://www.etsi.org/deliver/etsi\_gs/NFV/001\_099/004/01.01.01\_60/gs\_NFV004v010101p.pdf

Washington University in St. Louis

## **NFV Framework Requirements (Cont)**

- 8. Service Assurance: Time stamp and forward copies of packets for Fault detection
- **9. Energy Efficiency Requirements**: Should be possible to put a subset of VNF in a power conserving sleep state
- 10. Transition: Coexistence with Legacy and Interoperability among multi-vendor implementations
- 11. Service Models: Operators may use NFV infrastructure operated by other operators

### **NFV Use Cases**

#### □ Cloud:

- 1. NFV infrastructure as a service (NFVIaaS) like IaaS
- 2. Virtual Network Functions (VNFs) as a service (VNFaaS) like SaaS
- 3. VNF forwarding graphs (Service Chains)
- 4. Virtual Network Platform as a Service (VNPaaS) like PaaS

#### **■ Mobile**:

- 5. Virtualization of the Mobile Core Network and IMS
- 6. Virtualization of Mobile Base Station

#### **□** Data Center:

7. Virtualization of CDNs

#### □ Access/Residential:

- 8. Virtualization of the Home environment
- Fixed Access NFV

Ref: ETSI, "NFV Use Cases," <a href="http://www.etsi.org/deliver/etsi\_gs/NFV/001\_099/001/01.01.01\_60/gs\_NFV001v010101p.pdf">http://www.etsi.org/deliver/etsi\_gs/NFV/001\_099/001/01.01.01\_60/gs\_NFV001v010101p.pdf</a>

Ref: M. Cohn, "NFV Insider's Perspective, Part 2: There's a Network in NFV – The Business Case for SDN," Sep 2013,

http://www.sdncentral.com/education/nfv-insiders-perspective-part-2-theres-network-nfv-business-case-sdn/2013/09/

Washington University in St. Louis <a href="http://www.cse.wustl.edu/~jain/tutorials/unsw14.htm">http://www.cse.wustl.edu/~jain/tutorials/unsw14.htm</a> ©2014 Raj Jain

# **NFV Proof of Concepts (PoCs)**

ETSI has formed and NFV ISG PoC Forum. Following modules have been demoed:

- Virtual Broadband Remote Access Server (BRAS) by British Telecom
- 2. Virtual IP Multimedia System (IMS) by Deutsche Telekom
- 3. Virtual Evolved Packet Core (vEPC) by Orange Silicon Valley
- 4. Carrier-Grade Network Address Translator (CGNAT) and Deep Packet Inspection (DPI), Home Gateway by Telefonica
- 5. Perimeta Session Border Controller (SBC) from Metaswitch
- 6. Deep packet inspection from Procera

Most of these are based on Cloud technologies, e.g., OpenStack

Ref: M. Cohn, "NFV Group Flocks to Proof-of-Concept Demos," Aug 2013,

http://www.sdncentral.com/technology/nfv-group-flocks-to-proof-of-concept-models/2013/08/

Washington University in St. Louis

# **Summary of Part III**

- 1. NFV aims to reduce OpEx by automation and scalability provided by implementing network functions as virtual appliances
- 2. NFV allows all benefits of virtualization and cloud computing including orchestration, scaling, automation, hardware independence, pay-per-use, fault-tolerance, ...
- 3. NFV and SDN are independent and complementary. You can do either or both.
- 4. NFV requires standardization of reference points and interfaces to be able to mix and match VNFs from different sources
- 5. NFV can be done now. Several of virtual functions have already been demonstrated by carriers.



## **Overall Summary**

- 1. Four planes of Networking: Data, Control, Mgmt, Service
- 2. OpenFlow separates control plane and moves it to a central controller ⇒ Simplifies the forwarding element
- 3. SDN is the framework to automatically manage and control a large number of multi-tenant network devices and services
- 4. OpenFlow originated SDN but now many different southbound and northbound APIs, intermediate services and tools are being discussed and implemented by the industry,
- 5. OpenDaylight SDN Controller platform is the leading open source SDN controller project under Linux Foundation
- 6. NFV reduces OpEx by automation and scalability provided by implementing network functions as virtual appliances

## **Acronyms**

□ ACI Application Policy Infrastructure

□ ACL Access Control List

□ AEX Application Information Exposure

□ ALG Application Level Gateway

ALTO Application Layer Traffic Optimization

■ ANDSF Access Network Discovery and Selection Function

□ API Application Programming Interface

□ APIC Application Policy Infrastructure Controller

ARP Address Resolution Protocol

□ ASICs Application Specific Integrated Circuit

ATIS Association for Telecom Industry Solutions

□ ATM Asynchronous Transfer Mode

□ AVNP Active Virtual Network Management Protocol

□ BFD Bidirectional Forwarding Detection

BGP Border Gateway Protocol

□ BIRD Bird Internet Routing Daemon

□ BNC Big Switch Network Controller

□ BRAS Broadband Remote Access Server

BSD Berkeley Software Distribution

□ BSS Business Support Systems

BUM Broadcast, Unknown, and Multicast

CapEx Capital Expenditure

CDN Content Distribution Network

CDN Content Distribution Network

CDNI Content Distribution Network Interconnection

□ CE Control Element

□ CFM Connectivity Fault Management

□ CGNAT Carrier-Grade Network Address Translator

□ CGSN Combined GPRS Support Node

CLI Command Line Interface

CMS Content Management System

Commercial-off-the-shelf COTS

**CPU** Central Processing Unit

Create, Read, Update, Delete **CRUD** 

**CSP** Cloud Service Provider

Data Direct I/O Technology DDIO

**Dynamic Frequency Channel Allocation** DFCA

**DHCP Dynamic Host control Protocol** 

Domain Name System DNS

DOVE Distributed Overlay Virtual Ethernet

**Deep Packet Inspection** DPI

Differentiated Service Control Point DSCP

DVS Distributed Virtual Switch

**ECMP** Equal Cost Multipath

**Endpoint Identifier** EID

Element Management System EMS

ESP **Encrytec Security Payload** 

LISI European Telecom Standards Institu	ETSI	European Telecom Standards Institute
---	------	--------------------------------------

□ FCAPS Faults, configuration, accounting, performance, and security

□ FE Forwarding Element

□ FIB Forwarding information base

□ ForCES Forwarding and Control Element Separation

□ GGSN Gateway GPRS Support Node

GMPLS Generalized Multi-Protocol Label Switching

□ GRE Generic Routing Encapsulation

□ GUI Graphical User Interface

□ HLR Home Location Register

HTML Hypertext Markup Language

□ HTTP Hypertext Transfer Protocol

□ I2AEX Infrastructure to Application Information Exposure

□ IaaS Infrastructure as a Service

□ ICMP Internet Control Message Protocol

☐ ICSI International Computer Science Institute

□ ID Identifier

□ IDS Intrusion Detection System

□ IEEE Institution of Electrical and Electronic Engineers

□ IETF Internet Engineering Task Force

□ IGMP Internet Group Management Protocol

□ IGP Interior Gateway Protocol

□ IMS IP Multimedia System

□ INF Architecture for the virtualization Infrastructure

□ IoT Internet of Things

□ IP Internet Protocol

□ IPFIX IP Flow Information Export Protocol

□ IPSec IP Security

□ IPv4 Internet Protcol version 4

□ IPv6 Internet Protocol version 6

□ IRTF Internet Research Taskforce

□ IS-IS Intermediate System to Intermediate System

Washington University in St. Louis

ISG **Industry Specification Group** 

ISO **International Standards Organization** 

**JSON** Java Script Object Notation

Java Virtual Machine JVM

KVM Kernel-based Virtual Machine

LACP Link Aggregation Control Protocol

LAN Local Area Network

LISP **Locator-ID Separation Protocol** 

LLDP Link Layer Discovery Protocol

Link State LS

LSP Label Switched Path

MAC Media Access Control

MAN Metropolitan Area Network

MANO Management and orchestration

Mobility Management Entity MME

Multi-protocol Label Switching **MPLS** 

□ NAT Network Address Translation

□ NF Network Function

NFV Network Function Virtualization

NFVI Network Function Virtualization Infrastructure

□ NFVIaaS NFVI as a Service

□ NIB Network Information Base

NIC Network Interface Card

□ NSF National Science Foundation

□ NTP Network Time Protocol

□ NTT Nippon Telegraph and Telephone

□ NVGRE Network Virtualization using Generic Routing Encapsulation

■ NVO3 Network Virtualization over L3

□ NVP Network Virtualization Platform

□ OF OpenFlow

OFlops OpenFlow Operations Per Second

OLSR Optimized Link State Routing

ON.LAB	Open Networking Lab at Stanford

- OnePK Open Network Environment Platform Kit
- ONFOpen Networking Foundation
- ONV OpenDaylight Network Virtualization
- openQRM Open Clusters Resource Manager
- OpenWRT
   Open WRT54G (Linksys product name) software
- OpEx
  Operational Expenses
- OS Operating System
- OSCP OpenDaylight SDN Controller Platform
- OSGi Open Services Gateway Initiative
- OSPFOpen Shortest Path First
- OSS Operation Support System
- OTN Optical Transport Network
- OVS Open Virtual Switch
- OVSDB Open Virtual Switch Database
- PaaS Platform as a Service

PCC Path Computation Client

PCE Path Computation Element

PCEP Path Computation Element Protocol

□ PE Provider Edge

PGW Packet Data Network Gateway

□ PIM-SM Protocol Independent Multicast - Sparse Mode

□ PIM Protocol Independent Multicast

□ PoC Proof-of-Concept

PoP Point of Presence

POP Post Office Protocol

PSTN Public Switched Telephone Network

□ PWE3 Pseudo wire Emulation Edge to Edge

QoS Quality of Service

RAN
Radio area networks

□ REL Reliability, Availability, resilience and fault tolerance group

REST Representational State Transfer

□ RFC Request for Comments

RGW Residential Gateway

□ RIB Routing Information Base

RIP Routing Information Protocol

□ RLOC Routing Locator

□ RNC Radio Network Controller

□ RPC Remote Procedure Call

RS Routing System

□ RSPAN Remote Switch Port Analyzer

□ SaaS Software as a Service

□ SAL Service Abstraction Layer

□ SBC Session Border Controller

□ SDN Software Defined Networking

□ SGSN Serving GPRS Support Node

□ SGW Serving Gateway

□ SIP Session Initiation Protocol

□ SLA Service Level Aggrement

□ SMTP Simple Mail Transfer Protocol

SNAC Name of an OpenFlow controller

SNMP Simple Network Management Protocol

□ SPAN Switch Port Analyzer

□ SSH Secure Socket Host

□ SSL Secure Socket Layer

STP Spanning Tree Protocol

STT Stateless TCP-like Transport

□ SWA Software architecture

□ TAS Telephony Application Server

□ TCAM Ternary Content Addressable Memory

□ TCL Tool Command Language

□ TCP Transmission Control Protocol

☐ TE Traffic Engineering

□ TIA Telecom Industry Association

□ TLS Transport Level Security

□ TLV Type-Length-Value

□ TMF TM Forum

□ ToS Type of Service

□ TRILL Transparent Interconnection of Lots of Links

□ TTL Time to Live

□ TTP Table Typing Patterns

UC University of California

UDP User Datagram Protocol

□ URI Uniform Resource Identifier

vBridge Virtual Bridge

□ vEPC Virtual Evolved Packet Core

□ VIRL Virtual Internet Routing Lab

□ VLAN Virtual Local Area Network

VM Virtual Machine

VNF Virtual Network Function

VNFaaS
VNF as a Service

VNS Virtual Network Segement

VPN Virtual Private Network

vSwitch Virtual Switch

□ VT-d Virtualization Technology for Direct IO

□ VT-x Virtualization Technology

□ VTEP Virtual Tunnel End Point

VTN Virtual Tenant Network

VxLAN Virtual Extensible Local Area Network

WAN
Wide Area Network

■ WG Working Group

□ XML Extensible Markup Language

■ XMPP Extensible Messaging and Presence Protocol

XORP eXensible Open Router Platform