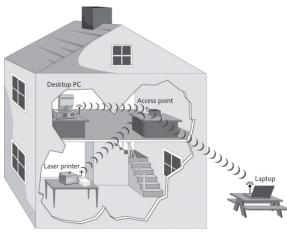
# IEEE 802.11 Wireless LANs Part I: Basics



Raj Jain

Professor of Computer Science and Engineering Washington University in Saint Louis Saint Louis, MO 63130 Jain@cse.wustl.edu Audio/Video recordings of this class lecture are available at: <u>http://www.cse.wustl.edu/~jain/cse574-18/</u>

Washington University in St. Louis

http://www.cse.wustl.edu/~jain/cse574-18/



- 1. IEEE 802.11 Features
- 2. IEEE 802.11 Physical Layers
- 3. IEEE 802.11 MAC
- 4. IEEE 802.11 Architecture
- 5. Frame Format
- 6. Power Management

Note: This is 1<sup>st</sup> of 2 lectures on Wi-Fi. The 2<sup>nd</sup> lecture covers recent developments such as high-throughput Wi-Fi, white spaces, etc. Washington University in St. Louis <u>http://www.cse.wustl.edu/~jain/cse574-18/</u> ©2018 Rai Jain

5-2

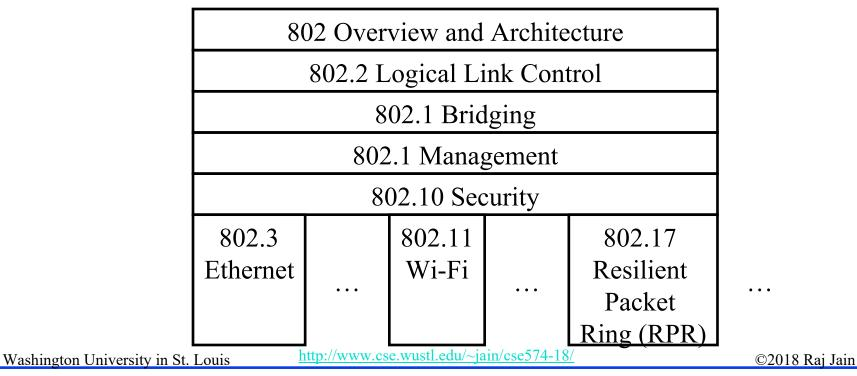
## **IEEE 802.11 vs. Wi-Fi**

- □ IEEE 802.11 is a standard
- □ Wi-Fi = "Wireless Fidelity" is a trademark
- Fidelity = Compatibility between wireless equipment from different manufacturers
- Wi-Fi Alliance is a non-profit organization that does the compatibility testing (WiFi.org)
- 802.11 has many options and it is possible for two equipment based on 802.11 to be incompatible.
- All equipment with "Wi-Fi" logo have selected options such that they will interoperate.

Washington University in St. Louis

### **IEEE Standards Numbering System**

- □ IEEE 802.\* and IEEE 802.1\* standards (e.g., IEEE 802.1Q-2011) apply to all IEEE 802 technologies:
  - ► IEEE 802.3 Ethernet
  - ≻ IEEE 802.11 Wi-Fi
  - ▹ IEEE 802.16 WiMAX



## **IEEE Standards Numbering (Cont)**

- IEEE 802.11\* (e.g., 802.11i) standards apply to all Wi-Fi devices but may not apply to ZigBee devices which are based on 802.15,
- □ Standards with all upper case letters are base standards, e.g., IEEE 802.1AB-2009
- Standards with lower case are additions/extensions/revisions.
   Merged with the base standard in its next revision.
   e.g., IEEE 802.1w-2001 was merged with IEEE 802.1D-2004
- □ Standards used to be numbered, sequentially, e.g., IEEE 802.1a, ..., 802.1z, 802.1aa, 802.1ab, ...
- Recently they started showing base standards in the additions, e.g., IEEE 802.1Qau-2010

Washington University in St. Louis

http://www.cse.wustl.edu/~jain/cse574-18/

#### **IEEE 802.11 Features**

- Original IEEE 802.11-1997 was at 1 and 2 Mbps.
   Newer versions at 11 Mbps, 54 Mbps, 108 Mbps, 200 Mbps,...
- □ All versions use "License-exempt" spectrum
- Need ways to share spectrum among multiple users and multiple LANs \U00c4 Spread Spectrum (CDMA)
- **Three Phys:** 
  - Direct Sequence (DS) spread spectrum using ISM band
  - Frequency Hopping (FH) spread spectrum using ISM band
  - Diffused Infrared (850-900 nm) bands
- Supports multiple priorities
- □ Supports time-critical and data traffic
- Power management allows a node to doze off

Washington University in St. Louis

http://www.cse.wustl.edu/~jain/cse574-18/

#### **ISM Bands**

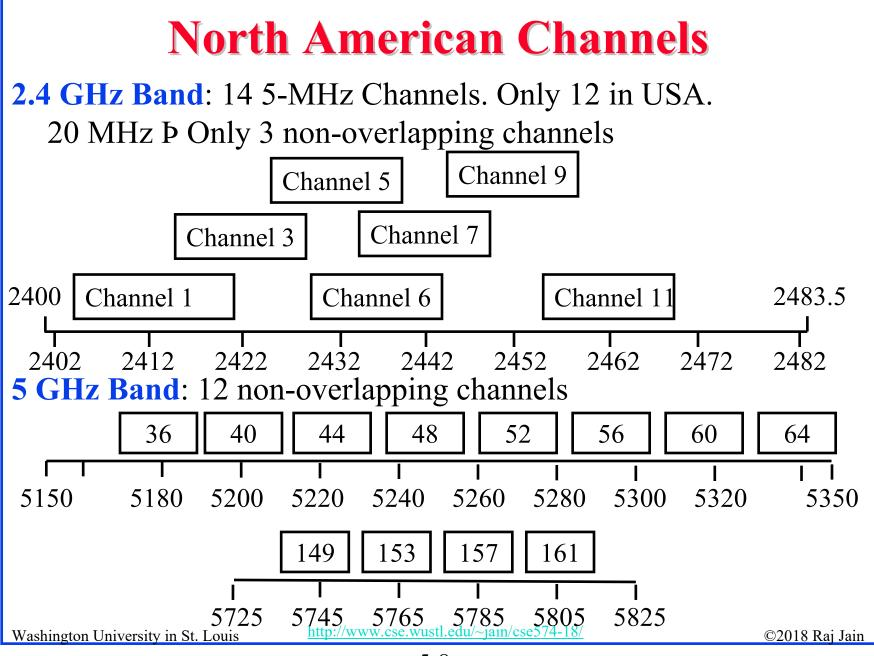
#### □ Industrial, Scientific, and Medical bands. License exempt

From	То	Bandwidth	Availability
6.765 MHz	6.795 MHz	30 kHz	
13.553 MHz	13.567 MHz	14 kHz	Worldwide
26.957 MHz	27.283 MHz	326 kHz	Worldwide
40.660 MHz	40.700 MHz	40 kHz	Worldwide
433.050 MHz	434.790 MHz	1.74 MHz	Europe, Africa, Middle east,
			Former Soviet Union
902.000 MHz	928.000 MHz	26 MHz	America, Greenland
2.400 GHz	2.500 GHz	100 MHz	Worldwide
5.725 GHz	5.875 GHz	150 MHz	Worldwide
24.000 GHz	24.250 GHz	250 MHz	Worldwide
61.000 GHz	61.500 GHz	500 MHz	
122.000 GHz	123.000 GHz	1 GHz	
244 GHz	246 GHz	2 GHz	

Ref: http://en.wikipedia.org/wiki/ISM\_band

Washington University in St. Louis

http://www.cse.wustl.edu/~jain/cse574-18/



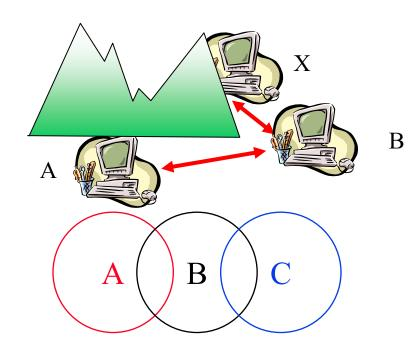
<sup>5-8</sup> 

## **IEEE 802.11 Physical Layers**

- □ Issued in several stages
- □ First version in 1997: IEEE 802.11
  - > Includes MAC layer and three physical layer specifications
  - > Two in 2.4-GHz band and one infrared
  - > All operating at 1 and 2 Mbps
  - > No longer used
- **Two additional amendments in 1999:** 
  - IEEE 802.11a-1999: 5-GHz band, 54 Mbps/20 MHz, OFDM
  - > IEEE 802.11b-1999: 2.4 GHz band, 11 Mbps/22 MHz
- □ Fourth amendment:
  - IEEE 802.11g-2003 : 2.4 GHz band, 54 Mbps/20 MHz, OFDM

Washington University in St. Louis

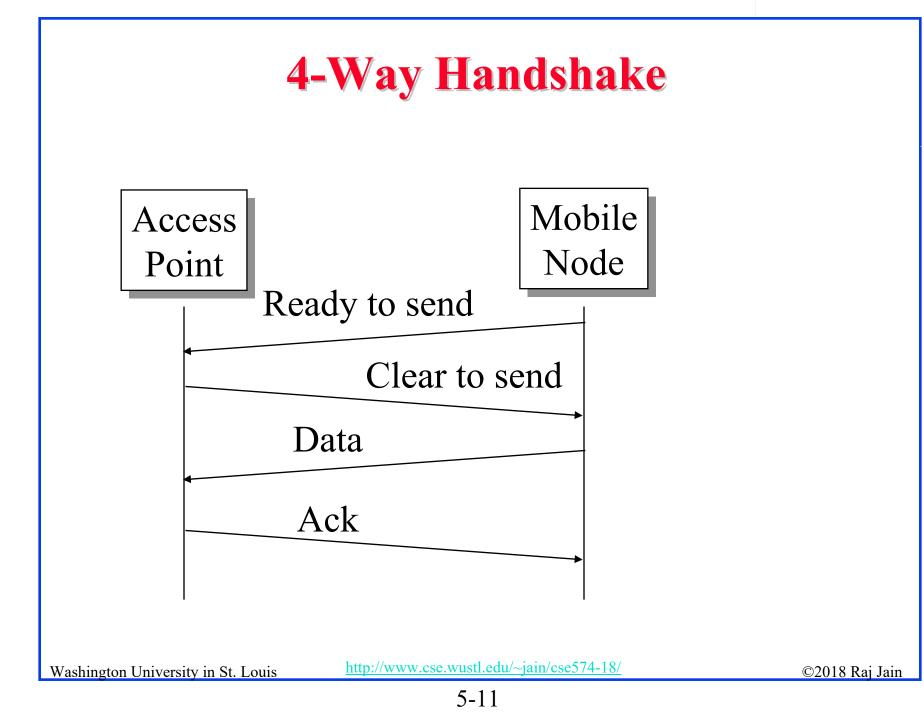
#### **Hidden Node Problem**



- □ A can hear B, B can hear C, but C cannot hear A.
- □ C may start transmitting while A is also transmitting
   ⇒ A and C can't detect collision.
- CSMA/CD is not possible
   ⇒ Only the receiver can help avoid collisions

Washington University in St. Louis

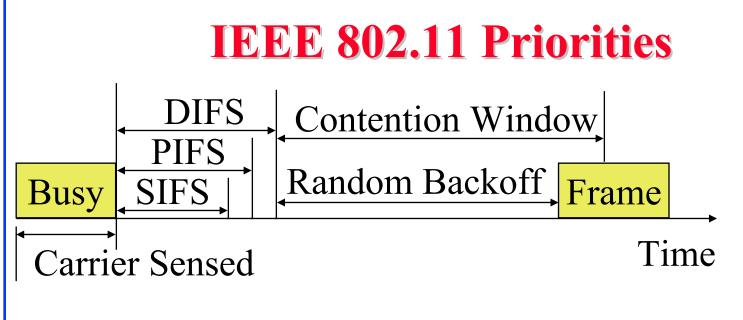
http://www.cse.wustl.edu/~jain/cse574-18/



## **IEEE 802.11 MAC**

- Carrier Sense Multiple Access with Collision Avoidance (CSMA/CA)
- □ Listen before you talk. If the medium is busy, the transmitter backs off for a random period.
- Avoids collision by sending a short message: Ready to send (RTS) RTS contains dest. address and <u>duration</u> of message. Tells everyone to backoff for the duration.
- Destination sends: Clear to send (CTS)
   Other stations set their network allocation vector (NAV) and wait for that duration
- $\Box$  Can not detect collision  $\Rightarrow$  Each packet is acked.
- □ MAC-level retransmission if not acked.

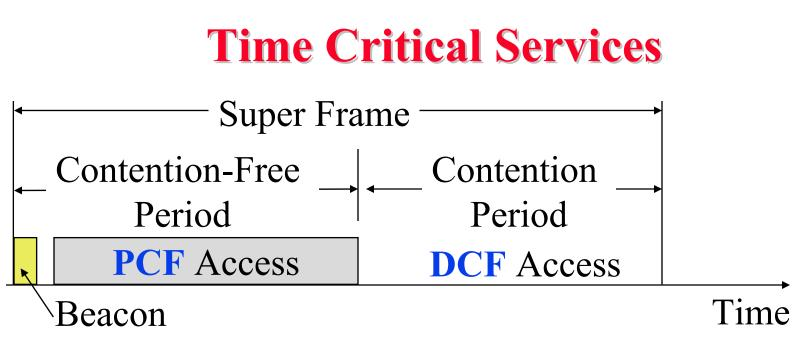
Washington University in St. Louis



- □ Initial interframe space (IFS)
- Highest priority frames, e.g., Acks, use short IFS (SIFS)
- Medium priority time-critical frames use "Point Coordination Function IFS" (PIFS)
- Asynchronous data frames use "Distributed coordination function IFS" (DIFS)

Washington University in St. Louis

http://www.cse.wustl.edu/~jain/cse574-18/



- Timer critical services use Point Coordination Function
- □ The point coordinator allows only one station to access
- Coordinator sends a beacon frame to all stations.
   Then uses a polling frame to allow a particular station to have contention-free access
- □ Contention Free Period (CFP) varies with the load.

Washington University in St. Louis

http://www.cse.wustl.edu/~jain/cse574-18/

## **IEEE 802.11 DCF Backoff**

- □ MAC works with a single FIFO Queue
- □ Three variables:
  - Contention Window (CW)
  - Backoff count (BO)
  - > Network Allocation Vector (NAV)
- If a frame (RTS, CTS, Data, Ack) is heard, NAV is set to the duration in that frame. Stations sense the media after NAV expires.
- □ If the medium is idle for DIFS, and backoff (BO) is not already active, the station draws a random BO in [0, CW] and sets the backoff timer.
- □ If the medium becomes busy during backoff, the timer is stopped and a new NAV is set. After NAV, back off continues.

Washington University in St. Louis

http://www.cse.wustl.edu/~jain/cse574-18/

# **IEEE 802.11 DCF Backoff (Cont)** □ Initially and after each successful transmission: $CW = CW_{min}$ □ After each unsuccessful attempt $CW = min\{2CW + 1, CW_{max}\}$ **Example**: CWmin=3, CWmax=127 3, 7, 15, 31, 63, 127, 127, 127, ...

## **Typical Parameter Values**

- □ For DS PHY: Slot time = 20 us, SIFS = 10 us, CWmin = 31, CWmax = 1023
- □ For FH PHY: Slot time = 50 us, SIFS = 28 us, CWmin = 15, CWmax = 1023
- I1a: Slot time = 9 us, SIFS= 16 us, CWmin= 15, CWmax=1023
- 11b: Slot time = 20 us, SIFS = 10 us, CWmin= 31, CWmax=1023
- Ill 11g: Slot time = 20 us or 9 us, SIFS = 10 us, CWmin= 15 or 31, CWmax=1023
- $\square PIFS = SIFS + 1 \text{ slot time}$
- $\Box DIFS = SIFS + 2 \text{ slot times}$

## **Virtual Carrier Sense**

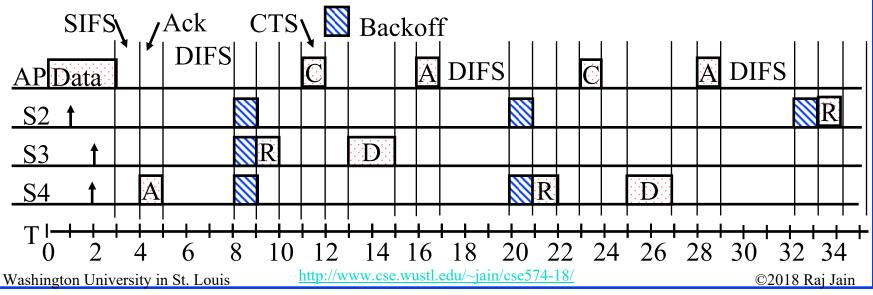
- Every frame has a "Duration ID" which indicates how long the medium will be busy.
  - RTS has duration of RTS + SIF + CTS + SIF + Frame + SIF + Ack
  - CTS has duration of CTS + SIF + Frame + SIF + Ack
  - Frame has a duration of Frame + SIF + ACK
  - > ACK has a duration of ACK
- □ All stations keep a "Network Allocation Vector (NAV)" timer in which they record the duration of the each frame they hear.
- Stations do not need to sense the channel until NAV becomes zero.

Washington University in St. Louis

http://www.cse.wustl.edu/~jain/cse574-18/

### **DCF Example**

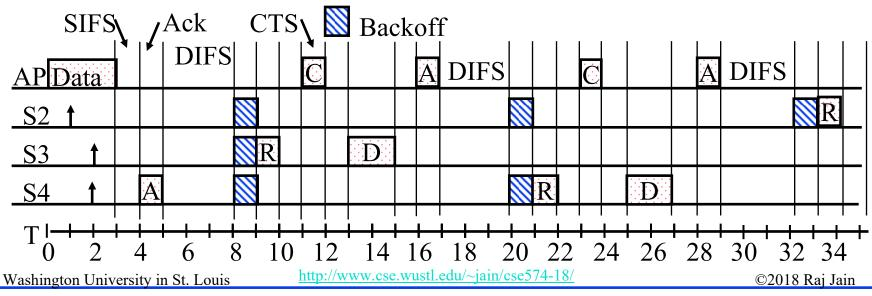
- $\Box$  Example: Slot Time = 1, CWmin = 5, DIFS=3, PIFS=2, SIFS=1
- $\Box$  T=1 Station 2 wants to transmit but the media is busy
- $\Box$  T=2 Stations 3 and 4 want to transmit but the media is busy
- $\Box$  T=3 Station 1 finishes transmission.
- □ T=4 Station 1 receives ack for its transmission (SIFS=1) Stations 2, 3, 4 set their NAV to 1.
- □ T=5 Medium becomes free
- □ T=8 DIFS expires. Stations 2, 3, 4 draw backoff count between 0 and 5. The counts are 3, 1, 2



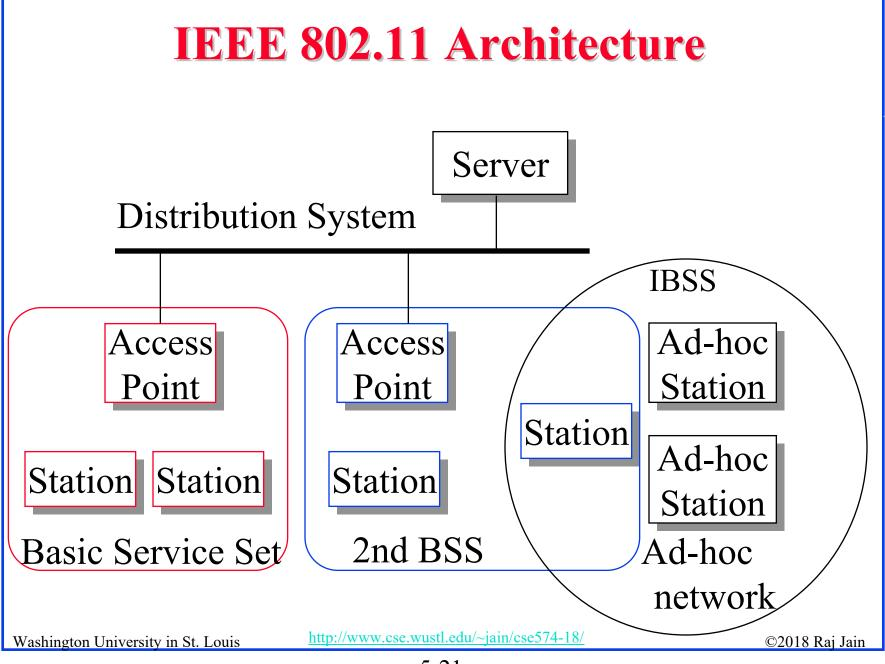
<sup>5-19</sup> 

## **DCF Example (Cont)**

- T=9 Station 3 starts transmitting. Announces a duration of 8 (RTS + SIFS + CTS + SIFS + DATA + SIFS + ACK). Station 2 and 4 pause backoff counter at 2 and 1 resp. and wait till T=17
- □ T=15 Station 3 finishes data transmission
- $\Box$  T=16 Station 3 receives Ack.
- □ T=17 Medium becomes free
- □ T=20 DIFS expires. Station 2 and 4 notice that there was no transmission for DIFS.Stations 2 and 4 start their backoff counter from 2 and 1, respectively.
- □ T=21 Station 4 starts transmitting RTS



5 - 20



<sup>5-21</sup> 

## **IEEE 802.11 Architecture (Cont)**

- □ **Basic Service Area (BSA)** = Cell
- □ Each BSA may have several access points (APs)
- □ Basic Service Set (BSS)
  - = Set of stations associated with one AP
- □ **Distribution System (DS)** wired backbone
- Extended Service Area (ESA) = Multiple BSAs interconnected via a distribution system
- □ Extended Service Set (ESS)
  - = Set of stations in an ESA
- □ Independent Basic Service Set (IBSS): Set of computers in ad-hoc mode. May not be connected to wired backbone.
- Ad-hoc networks coexist and interoperate with infrastructurebased networks

Washington University in St. Louis

http://www.cse.wustl.edu/~jain/cse574-18/

#### **Frame Format**

Fram Contro	e Dur ol	ration/ ID	Adr 1	Adr	2 Adr	3 Sec Cont	q trol	Adr 4	Info	CRC			
16b 16b 48b 48b 16b 48b 32b													
Prot.	Туре	Sub	To	From	More Frag.	Retry	Po	wer N	lore	WEP	Order		
ver. 2b	2b	type 4b	1b	1b	Frag. 1b	1b	11 mg	$\frac{1}{2}$	b	1b	1b		

- □ Type: Control, management, or data
- Sub-Type: Association, disassociation, re-association, probe, authentication, de-authentication, CTS, RTS, Ack, ...
- **Retry/retransmission**
- Going to Power Save mode
- □ More buffered data at AP for a station in power save mode
- □ Wireless Equivalent Privacy (Security) info in this frame
- **Strict ordering**

Washington University in St. Louis

http://www.cse.wustl.edu/~jain/cse574-18/

## **MAC Frame Fields**

#### **Duration/Connection ID**:

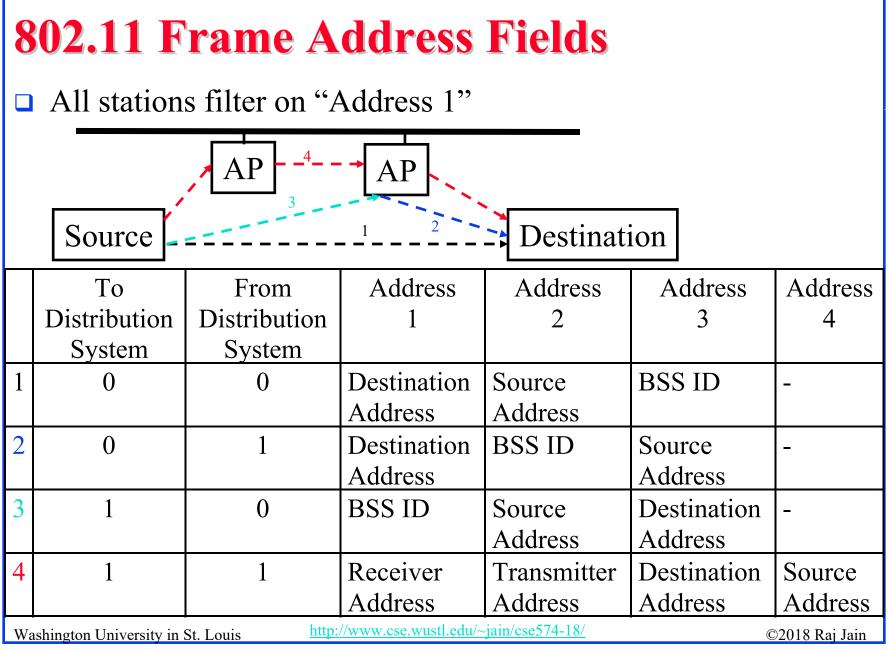
- If used as duration field, indicates time (in us) channel will be allocated for successful transmission of MAC frame. Includes time until the end of Ack
- In some control frames, contains association or connection identifier

#### □ Sequence Control:

- > 4-bit fragment number subfield
  - □ For fragmentation and reassembly
- > 12-bit sequence number
- > Number frames between given transmitter and receiver

Washington University in St. Louis

http://www.cse.wustl.edu/~jain/cse574-18/



# **802.11 Power Management**

 Station tells the base station its mode: Power saving (PS) or active



- □ Mode changed by power mgmt bit in the frame control header.
- □ All packets destined to stations in PS mode are buffered
- AP broadcasts list of stations with buffered packets in its beacon frames: Traffic Indication Map (TIM)
- Subscriber Station (SS) sends a PS-Poll message to AP, which sends one frame. More bit in the header P more frames.
- With 802.11e unscheduled Automatic Power Save Delivery (APSD): SS transmits a data or null frame with power saving bit set to 0. AP transmits all buffered frames for SS.
- □ With Scheduled APSD mode: AP will transmit at prenegotiated time schedule. No need for polling.
- Hybrid APSD mode: PS-poll for some. Scheduled for other categories
  Washington University in St. Louis
  <u>http://www.cse.wustl.edu/~jain/cse574-18/</u>
  ©2018 Rai Jain

5-26



- 1. 802.11 uses Frequency hopping, Direct Sequence CDMA, OFDM
- 2. 802.11 PHYs: 802.11, 802.11a, 802.11b, 802.11g
- 3. Allows both: Ad-Hoc vs. Infrastructure-based
- 4. 802.11 supports single FIFO Q. Uses SIFS, PIFS, DIFS

Washington University in St. Louis

http://www.cse.wustl.edu/~jain/cse574-18/

#### **Homework 5**

Two 802.11 stations get frames to transmit at time t=0. The 3<sup>rd</sup> station (AP) has just finished transmitting data for a long packet at t=0 to Station 1. The transmission parameters are: Slot time=1, SIFS=1, DIFS=3, CWmin=5, CWmax=7. Assume that the pseudo-random number generated are 1, 3. The data size for both stations is 3 slots. Draw a transmission diagram. At what time the two packets will get acknowledged assuming no new arrivals.



## **Reading List**

□ IEEE 802.11 Tutorial,

https://ptolemy.berkeley.edu/projects/ofdm/ergen/docs/ieee.pdf

A Technical Tutorial on the IEEE 802.11 Protocol, <u>http://www.sss-mag.com/pdf/802\_11tut.pdf</u>



## Wikipedia Links

- □ <u>http://en.wikipedia.org/wiki/Wireless\_LAN</u>
- □ <u>http://en.wikipedia.org/wiki/IEEE\_802.11</u>
- □ <u>http://en.wikipedia.org/wiki/Channel\_access\_method</u>
- <u>http://en.wikipedia.org/wiki/Direct-sequence\_spread\_spectrum</u>
- □ <u>http://en.wikipedia.org/wiki/Wi-Fi</u>
- <u>http://en.wikipedia.org/wiki/Distributed\_Coordination\_Function</u>
- □ <u>http://en.wikipedia.org/wiki/Carrier\_sense\_multiple\_access</u>
- http://en.wikipedia.org/wiki/Multiple\_Access\_with\_Collision\_Avoidance\_f or\_Wireless
- □ <u>http://en.wikipedia.org/wiki/Beacon\_frame</u>
- □ <u>http://en.wikipedia.org/wiki/IEEE\_802.11</u>
- □ <u>http://en.wikipedia.org/wiki/IEEE\_802.11 (legacy\_mode)</u>
- □ <u>http://en.wikipedia.org/wiki/IEEE\_802.11\_RTS/CTS</u>
- □ <u>http://en.wikipedia.org/wiki/List\_of\_WLAN\_channels</u>
- □ <u>http://en.wikipedia.org/wiki/Point\_Coordination\_Function</u>
- □ <u>http://en.wikipedia.org/wiki/Service\_set\_(802.11\_network)</u>
- □ <u>http://en.wikipedia.org/wiki/Wi-Fi\_Alliance</u>

Washington University in St. Louis

http://www.cse.wustl.edu/~jain/cse574-18/

## Acronyms

- □ Ack Acknowledgement
- □ AP Access Point
- □ APSD Automatic Power Save Delivery
- **BO** Backoff
- **BSA** Basic Service Area
- BSS Basic Service Set
- BSSID Basic Service Set Identifier
- □ CA Collision Avoidance
- □ CD Collision Detection
- **CDMA** Code Division Multiple Access
- **CFP** Contention Free Period
- **CRC** Cyclic Redundancy Check
- **CSMA** Carrier Sense Multiple Access
- □ CTS Clear to Send
- □ CW Congestion Window
- CWmax Maximum Congestion Window

Washington University in St. Louis

http://www.cse.wustl.edu/~jain/cse574-18/

## Acronyms (Cont)

- **CWmin** Minimum Congestion Window
- DA Destination Address
- DCF Distributed Coordination Function
- □ DIFS DCF Inter-frame Spacing
- DS Direct Sequence
- **ESA** Extended Service Area
- **ESS** Extended Service Set
- **G** FH Frequency Hopping
- □ FIFO First In First Out
- GHz Giga Hertz
- □ IBSS Independent Basic Service Set
- □ ID Identifier
- □ IEEE Institution of Electrical and Electronics Engineers
- □ IFS Inter-frame spacing
- □ ISM Instrumentation, Scientific and Medical
- LAN Local Area Network

Washington University in St. Louis

http://www.cse.wustl.edu/~jain/cse574-18/

## Acronyms (Cont)

- MAC Media Access Control
- □ MHz Mega Hertz
- MIMO Multiple Input Multiple Output
- NAV Network Allocation Vector
- OFDM Orthogonal Frequency Division Multiplexing
- **D** PCF Point Coordination Function
- PHY Physical Layer
- PIFS PCF inter-frame spacing
- □ PS Power saving
- **RA** Receiver Address
- RPR Resilient Packet Ring
- RTS Ready to Send
- □ SA Source Address
- □ SIFS Short Inter-frame Spacing

Washington University in St. Louis

## Acronyms (Cont)

- □ SS Subscriber Station
- □ TA Transmitter's Address
- **TIM** Traffic Indication Map
- □ WEP Wired Equivalent Privacy
- □ Wi-Fi Wireless Fidelity
- UWLANWireless Local Area Network

### **Scan This to Download These Slides**



5-35

## **Related Modules**



CSE567M: Computer Systems Analysis (Spring 2013), https://www.youtube.com/playlist?list=PLjGG94etKypJEKjNAa1n\_1X0bWWNyZcof

CSE473S: Introduction to Computer Networks (Fall 2011), https://www.youtube.com/playlist?list=PLjGG94etKypJWOSPMh8Azcgy5e\_10TiDw





Recent Advances in Networking (Spring 2013),

https://www.youtube.com/playlist?list=PLjGG94etKypLHyBN8mOgwJLHD2FFIMGq5

CSE571S: Network Security (Fall 2011),

https://www.youtube.com/playlist?list=PLjGG94etKypKvzfVtutHcPFJXumyyg93u





Video Podcasts of Prof. Raj Jain's Lectures,

https://www.youtube.com/channel/UCN4-5wzNP9-ruOzQMs-8NUw

Washington University in St. Louis

http://www.cse.wustl.edu/~jain/cse574-18/

5 - 36

