# CSE570 Project Guidelines

### Raj Jain Washington University in Saint Louis Saint Louis, MO 63130 Jain@cse.wustl.edu These slides are available on-line at:

http://www.cse.wustl.edu/~jain/cse570-13/

Washington University in St. Louis

http://www.cse.wustl.edu/~jain/cse570-13/

©2013 Raj Jain



- Project Requirements, End-Goal
- Literature Search
- Outline: Preparation Process, Mind Maps
- □ Writing: Organization, List of Acronyms, References
- □ HTML Style Guidelines
- Draft Submission
- Final Submission

Washington University in St. Louis

http://www.cse.wustl.edu/~jain/cse570-13/

©2013 Raj Jain

### **Project Schedule**

Mon 10/07 Mon 10/14 Mon 10/28 Mon 11/18 reviewed Mon 11/25 Mon 12/02

**Topic Selection References** Due **Outline** Due Final Paper Due -> Peer **Reviews** Returned

Revised Report Due

### **Project Requirements**

- Comprehensive Survey: Technical Papers, Industry Standards, Products
- Will be published on my website,
   Better ones may be submitted to magazines or journals

### **Project Requirements (Cont)**

- □ No copyright violations:
  - $\Rightarrow$  You need to re-draw all figures
  - $\Rightarrow$  You need to summarize all ideas in your \*own\* words
  - $\Rightarrow$  Cannot copy any part of text or figure unmodified
  - $\Rightarrow$  Short quotes ok
  - $\Rightarrow$  Any unmodified figures need permissions
  - Any infringement will result in forfeiture of grades even after graduation.

See papers in previous courses, e.g., <u>http://www.cse.wustl.edu/~jain/cse567-13/index.html</u> <u>http://www.cse.wustl.edu/~jain/cse571-11/index.html</u> <u>http://www.cse.wustl.edu/~jain/cse574-10/index.html</u>

### **End-Goal**

Paper that can be published as a survey paper in any magazine, journal, conference

### **Google Search Modifiers**

- □ filetype:pdf, doc, ppt, pptx
- □ site:wustl.com
- □ intitle:trend
- □ inurl:trend
- allintitle:Networking Trends
- □ Allinurl:
- $\square "" \Rightarrow Exact Phrase$
- OR
- □ AND
- $\square + \Rightarrow Must include$
- $\Box \ \Rightarrow Not include$
- $\square ~X \Rightarrow X \text{ or similar}$
- $\square \ ^* \Rightarrow Wildcard$

Washington University in St. Louis

http://www.cse.wustl.edu/~jain/cse570-13/

©2013 Raj Jain

### **Google Search (Cont)**

- Google search, <u>http://en.wikipedia.org/wiki/Google\_Search</u>
- □ How to search Google, <u>http://www.wikihow.com/Search-Google</u>
- Google Guide Quick reference: Google advance operators cheat sheet, <u>http://www.googleguide.com/advanced\_operators\_reference.html</u>
- Search Tips & Tricks –Inside Search Google, <u>http://www.google.com/insidesearch/tipstricks/all.html</u>
- 12 Quick tips to search Google like an expert, <u>http://blog.hubspot.com/blog/tabid/6307/bid/1264/12-Quick-Tips-To-Search-Google-Like-An-Expert.aspx</u>
- Basic search help web search help, <u>http://www.google.com/support/websearch/bin/answer.py?hl=en&answer=134479&</u> <u>rd=1</u>
- More search help web search help, <u>http://www.google.com/support/websearch/bin/answer.py?hl=en&answer=136861&</u> <u>topic=1221265</u>
- Search results options, <u>http://www.google.com/support/websearch/bin/answer.py?hl=en&answer=142143&</u> <u>topic=1221265</u>
- Search preferences,

http://www.google.com/support/websearch/bin/answer.py?hl=en&answer=35892&r d=1

Washington University in St. Louis

http://www.cse.wustl.edu/~jain/cse570-13/

©2013 Raj Jain

### **Literature Search**

- Conduct searches in two phases. In the first phase, use the title words of your project. After reading these, conduct another more comprehensive search.
- Remove articles that are not useful
- □ No limit to the number of references
- □ Follow the references in references

### **HTML Style Guidelines**

- □ See papers from previous classes on my website for details
- Use plain text editors with simple html
- □ No Java, flash, animation
- Do not use HTML generated by MS Word. It will not pass any HTML validation test. Save the word file as plain text and add HTML tags.
- Learn to use special characters in text and reference URLs. See <u>http://tntluoma.com/sidebars/codes/</u>

### Header

```
<!DOCTYPE
<html lang="en">
<head>
<meta http-equiv="content-type"
<meta name="Author"
<meta http-equiv="content-language"
<meta name="robots"
<meta name="Keywords"
<meta name="Classification"
<meta name="Description"
<title>
</head>
```

### Body

```
<body>
<h1>Title</h1>
<B>Author</B>, Permanent-Email
<hr>
<h2>Abstract:</h2>
. . .
<hr>
See Also:
<hr>
```

### **Body (Cont)**

```
<h2><a id="toc"></a>Table of Contents:</h2>
a href="#sec2">2. 10-Gigabit Ethernet Overview
<a href="#sec2.1">2.1 Benefits of 10-Gigabit
  Ethernet</a>
. . .
<hr>
```

### **Body (cont)**

<h2><a id="intro"></a>Introduction</h2>

```
[<a href="#grow99">Grow99</a>]
```

Washington University in St. Louis

...

<br>

# **Project Homework 2**

- Prepare a short webpage (written manually) using most of the tags indicated in this handout
- □ Include one image/photo in the page
- □ Validate the page using validator.w3.org
- Submit the html source file printout, web page printout, and the URL
- **Remember:** 
  - > To add all meta tags specified in the handout
  - > Validate the page
  - Load it in an ad-free area

### **WUSTL Engineering Student Webpages**

- Web page creation in WUSTL:
  <u>http://eit.engineering.wustl.edu/help/Create\_webpage.asp</u>
- □ There are two servers that students can use:
  - > shell.cec.wustl.edu (CEC)
  - > ssh.seas.wustl.edu (SEAS)

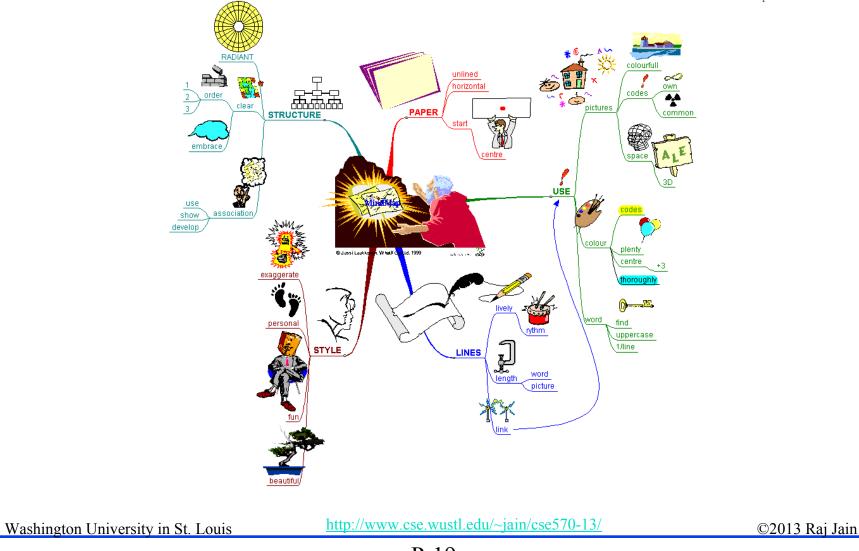
### **Common Mistakes in Homework 2**

Not using parameters for meta tagsNot validating

### **Outline Preparation Process**

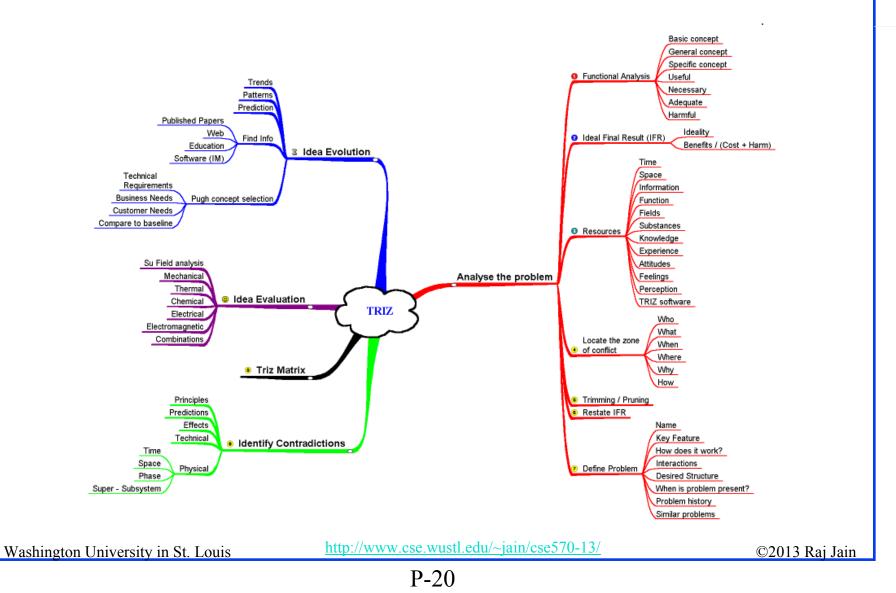
- □ Read abstract and stop if irrelevant
- Underline the key points in the paper
- □ Write the key summary on the first page of the paper
- □ Prepare a text document with the key ideas
- Keep adding to this text document document from different papers with [refs, page, paragraph]
- □ Import the text document in PowerPoint
- □ Add figures and clean up the outline
- Like getting ready to make a presentation to the class

### **Mind Maps**

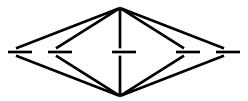


P-19

### Mind Maps (cont)



### **Diamond Writing Style**



- Each paper should start with an introduction and end with a summary.
- Each section should start with a short introduction and end with a summary with a lead in to the next section. The same applies to subsections.
- □ All subsections should be of comparable length.
- □ Add an appendix with all abbreviations
- □ Add a list or discussion of related products

# Writing Style

- Readers want to get to the information fast. Keep the nonessential stuff at the end.
- □ Check thoroughly for grammar and spelling.
- □ Avoid excessive use of abbreviations.
- Be consistent in case and usage: MOBILE, Mobile, mobile

### Organization

- Every paper should have an introduction and a summary.
- Divide paper in to sections.
- □ Every section should have a lead-in paragraph.
- Header level should correspond to the level in table of contents.

### **Organization (Cont)**

- **Title**
- □ Author
- □ Abstract
- □ Keywords
- □ See Also:, References to Other Reports
- **Table of Contents**
- Introduction
- Other Sections
- Summary
- References
- □ List of Acronyms
- Date Last Modified:
- Note: This paper is available on-line at http://www.cse.wustl.edu/~jain/cse570-
  - 13/ftp/%directory%/index.html

Washington University in St. Louis

http://www.cse.wustl.edu/~jain/cse570-13/

©2013 Raj Jain

### **Organization (Cont)**

### □ Table of Contents

- > Sections and subsections
- Numbering n.n
- > 3-7 subsections per section
- > 3-7 sections per paper
- > Include one first and 2nd level headers n. and n.n
- > Do not include 3rd and higher levels, e.g., n.n.n

### **Title/Keywords/Abstract**

#### **Title**

- Based on Table of contents
- Searchable
- □ Abstract
  - Based on Table of Contents
  - ➤ 3-7 sentences
  - Emphasize what part of course was used in the paper
- □ Key Search words
  - Based on Table of contents
  - > Acronyms and full names
- Description:
  - > One line based on ToC and Abstract

### **Organization (Cont)**

### Introduction

> Explain what the topic is about.

### **Other Sections**

- □ Each section less than 3 pages.
- Each section needs at least one introductory paragraph. Do not start with a subsection.
- □ Each subsection at least 1 paragraph.
- □ All sections/subsections should be numbered n. n.n
- □ If you borrowed several sentences from some source, italicize the text and indicate the source.

Never write a sentence with the original source in front of you. This will block you from writing it in your own words. Write ideas from source, merge ideas from different sources, and then write the ideas in your own words.

Washington University in St. Louis

http://www.cse.wustl.edu/~jain/cse570-13/

# **Other Sections (Cont)**

- Always include citations for sources of ideas even if the expression is yours.
- Redraw the line drawings. Avoid copy and paste as much as possible (e.g., for photographs).
- If there is no author, e.g., a web page, use the site name followed by a number, e.g., [wikipedia02] in the body of the text, with full title and url in the reference list.
- □ If mulitple papers in the same year from the same last name, use [lastnameyya] [lastnameyyb],... in the text.

Washington University in St. Louis

http://www.cse.wustl.edu/~jain/cse570-13/

### **Summary**

- One or more sentences about the each issue.
- Based on Table of Contents
- □ Key lessons

### References

#### Style of References

- > Author(s), "Title," Source, date, pages, url
- > The URL should show up as well as have a link.
- > All references should be annotated and have links.
- Order in the most important first and indicate so
- □ In the text point to the end
- □ In the end point to actual URL. Provide URL.
- □ Find URL for published papers
- □ Remove references that are useless.
- □ [Authoryy] notation.
- □ Exception: Standards, company documents, RFCs.

Washington University in St. Louis

http://www.cse.wustl.edu/~jain/cse570-13/

©2013 Raj Jain

#### P-31

### **List of Acronyms**

- Search the text
- Define on first use
- Avoid acronym use if used less than 5 times.
- Exception: Commonly used acronyms, e.g., CPU, I/O, IP, ...

### **Figures/Tables**

- □ All figures should be numbered 1, 2, ...
- □ All tables should be numbered 1, 2, ...
- □ All figures should have a title below the figure
- □ All tables should have a title above the table
- All figures/tables should be referenced in the text and explained.
- □ Should be placed close to their references.
- To prepare figures in Windows use blank slides in PowerPoint using the font sizes to be used in the paper. Group the figure as one object. Copy and use <u>paste special</u> as "Enhanced Windows Metafile (EMF)" for best quality.
- Do not rescale figures in Word. Rescaling the fonts reduces their quality.

### **Draft Submission**

- Submit 4 hardcopies
- □ In the draft:
  - For the review purposes, the author's name and email should be removed. Substitute last 3 digits of your student ID.
  - Add keywords after abstract
- Spell check
- Grammar Check

### **Editorial**

- Check all acronyms. All acronyms should be defined on first use.
- Check capitalization. No unnecessary capitalization. Headers are usually capitalized.
- □ Spell Check entire document.
- K=1024, k=1000. Disk storage is measured in KB, network link speeds are measured in kb. kbps not Kbps.
- Leave a space between numbers and units, e.g., 15 km not 15km.

# **Editorial (Cont)**

- □ Look for special characters
- American English: Signaling, Synchronization
- □ Check for continuity
- Break long paragraphs.
- □ Single space between paragraphs.
- □ The paper should be 10-15 pages long
- □ If you copy any figures, give reference and credit
- □ Use the template supplied

### **Common Mistakes**

- No Figures
- □ Figure/equations fonts too large
- □ Figures with no title or number or reference
- □ Figures/tables overflowing the margins
- □ References with no annotation
- References not cited
- □ Key pieces of information w/o references
- □ Tables w/o references
- Papers too short

### **Common Mistakes (Cont)**

- No comparison of different alternatives
- No Acronyms
- No summary
- Incorrect reference style
- No keywords

Washington University in St. Louis

http://www.cse.wustl.edu/~jain/cse570-13/

©2013 Raj Jain

### **HTML Guidelines (Cont)**

- □ File name: index.html, fig1.gif, fig2.gif, ..., fig.ppt
- Keep PowerPoint figure source files in the same directory although these may not be referenced in the paper
- Keep all references relative.
   Absolute: http://www.cse.wustl.edu/~jain/papers/x.ps
   Relative: papers/x.ps
- Keep the whole paper in one file "index.html" with figures in fign.gif in the same directory. No Subdirectories.
- All files names should have eight characters or less for name and 3 characters or less for extension (MS/DOS compatible). The only exception is index.html

### **HTML Guidelines (Cont)**

- □ All filenames and extensions should be lowercase and contain no spaces.
- Ensure there is a link attached to
  - <u>author@cse.wustl.edu</u>
  - Every line in Table of contents
- □ Spread references throughout the document. Use mnemonic references with link attached to them, e.g., [Cisco99]
- □ Keep all internal anchor names and ids lowercase without spaces or special characters, e.g., cisco99.
- Use only id or name not both: <A name="xx"> <A id="xx">
- □ All img should have alt.
- □ Do not resize images in html. Resize them before using. Prepare figures so that there is no rescaling required. Use 12 point fonts in PowerPoint.
- □ Center all figures, tables, and equations
- □ Serially number all figures as 1, 2, ... not 1.1 2.1 etc.
- □ Serially number all tables as 1, 2, ...
- No font tags

Washington University in St. Louis

http://www.cse.wustl.edu/~jain/cse570-13/

©2013 Raj Jain

### **Final Submission**

- □ Validate your page on:
  - > W3C Markup Validation Service, http://validator.w3.org/
  - > HTML code check by Net Mechanic, http://www.netmechanic.com/toolbox/html-code.htm
  - > CSE HTML Validator , http://www.htmlvalidator.com/
- Check URLs. Check local anchors.
- Remember to submit copies of unusual references (not available in the library or the Internet) with the final paper.

### **Final Submission (Cont)**

- □ No WinWord generated HTML
- □ You can use WinWord for spell checking the text
- Use plain text editor to insert HTML tags..
- □ Submit the final HTML version as a single zip file
- □ No Tar/tgz files (please submit only one zip file with all files)
- Filename: 8-or-less-letters-short-project-name.zpi
   Rename zip file to .zpi for transmission through email.
- Email .zpi file to: jain@cse.wustl.edu with the subject field of "CSE570 Project Report"

### **Common Mistakes**

- □ Used doc generated HTML file
- Did not validate HTML.
- □ Incorrect title.
- Images resized in HTML. Height and Width attribute in the images do not match those of the actual image.

### Checklist

#### T F

- 1.  $\Box \Box$  Are Keywords appropriate?
- 2.  $\Box \Box$  Is the title satisfactory?
- 3.  $\Box$  Does the abstract clearly summarize the topic discussed?
- 4.  $\Box$  Table of Contents logically organized?
- 5.  $\Box$  Does introduction entice you to read the rest of the paper?
- 6.  $\Box \Box$  Major ideas and topics received enough attention?
- 7.  $\Box$   $\Box$  Are individual sections and subsections of uniform length?
- 8.  $\Box$  Are references correctly formatted and spread throughout?
- 9.  $\Box$  Include author, title, dates, pages, and URL?
- 10.  $\Box$  Did the author follow the diamond explanation principle?
- 11.  $\Box \Box$  Acronyms used properly and listed?
- 12.  $\Box$  Figures and Tables (Clearly labeled and professional looking, referenced in the text and explained)
- 13.  $\Box$   $\Box$  Are paragraphs of right length (not too long or too short)?
- 14.  $\Box$  Do the subheadings clarify the sections of the text?
- 15.  $\Box$   $\Box$  Was the material ordered in a way that was logical, clear, and easy to follow?
- 16.  $\Box \Box$  Is there any portion of the text that could be omitted?
- 17.  $\Box$  Does the summary point out the key results?
- 18.  $\Box \Box$  Copyright violations in text, figures, or tables?
- 19.  $\Box$  Text checked for Grammar, Spelling, Punctuation errors

20. Is the quality good enough for publication in IEEE Magazine? Washington University in St. Louis

©2013 Raj Jain

#### P-44