# Selection of Techniques and Metrics

Raj Jain
Washington University in Saint Louis
Saint Louis, MO 63130
Jain@cse.wustl.edu

These slides are available on-line at:

http://www.cse.wustl.edu/~jain/cse567-11/

Washington University in St. Louis

CSE567M



- Criteria for Selecting an Evaluation Technique
- □ Three Rules of Validation
- Selecting Performance Metrics
- Commonly Used Performance Metrics
- Utility Classification of Metrics
- Setting Performance Requirements

Washington University in St. Louis

CSE567M

#### Criteria for Selecting an Evaluation Technique

		Analytical		
Criterion		Modeling	Simulation	Measurement
1.	Stage	Any	Any	Postprototype
2.	Time required	Small	Medium	Varies
3.	Tools	Analysts	Computer languages	Instrumentation
4.	$Accuracy^a$	Low	Moderate	Varies
5.	Trade-off evaluation	Easy	Moderate	Difficult
6.	Cost	Small	Medium	High
7.	Saleability	Low	Medium	High

<sup>&</sup>lt;sup>a</sup> In all cases, result may be misleading or wrong.

Washington University in St. Louis

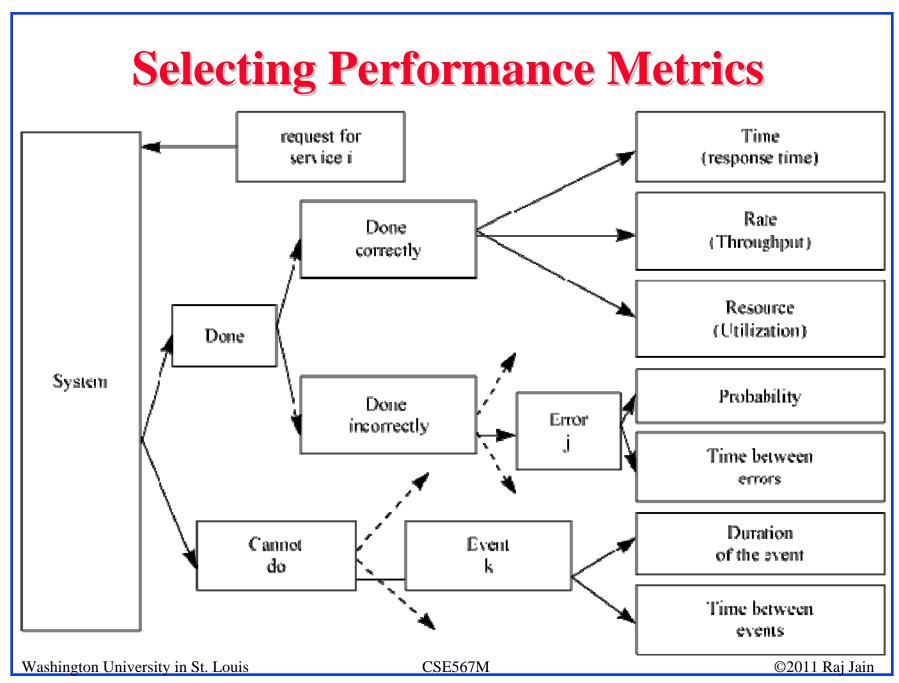
CSE567M

#### Three Rules of Validation

- □ Do not trust the results of a **simulation model** until they have been validated by analytical modeling or measurements.
- □ Do not trust the results of an **analytical model** until they have been validated by a simulation model or measurements.
- Do not trust the results of a **measurement** until they have been validated by simulation or analytical modeling.

Washington University in St. Louis

CSE567M



## **Selecting Metrics**

- □ Include:
  - > Performance Time, Rate, Resource
  - > Error rate, probability
  - > Time to failure and duration
- □ Consider including:
  - > Mean and variance
  - > Individual and Global
- Selection Criteria:
  - > Low-variability
  - > Non-redundancy
  - > Completeness

Washington University in St. Louis

CSE567M

#### **Case Study: Two Congestion Control Algorithms**

- Service: Send packets from specified source to specified destination in order.
- Possible outcomes:
  - > Some packets are delivered in order to the correct destination.
  - > Some packets are delivered out-of-order to the destination.
  - > Some packets are delivered more than once (duplicates).
  - > Some packets are dropped on the way (lost packets).

Washington University in St. Louis

CSE567M

- Performance: For packets delivered in order,
  - $\rightarrow$  Time-rate-resource  $\Rightarrow$ 
    - □ Response time to deliver the packets
    - □ Throughput: the number of packets per unit of time.
    - □ Processor time per packet on the source end system.
    - □ Processor time per packet on the destination end systems.
    - □ Processor time per packet on the intermediate systems.
  - ➤ Variability of the response time ⇒ Retransmissions
    - □ Response time: the delay inside the network

- > Out-of-order packets consume buffers
  - ⇒ Probability of out-of-order arrivals.
- > Duplicate packets consume the network resources
  - ⇒ Probability of duplicate packets
- > Lost packets require retransmission
  - ⇒ Probability of lost packets
- > Too much loss cause disconnection
  - ⇒ Probability of disconnect

■ Shared Resource ⇒ Fairness

$$f(x_1, x_2, \dots, x_n) = \frac{\left(\sum_{i=1}^n x_i\right)^2}{n \sum_{i=1}^n x_i^2}$$

- □ Fairness Index Properties:
  - > Always lies between 0 and 1.
  - $\gt$  Equal throughput  $\Rightarrow$  Fairness =1.
  - > If k of n receive x and n-k users receive zero throughput: the fairness index is k/n.

Washington University in St. Louis

CSE567M

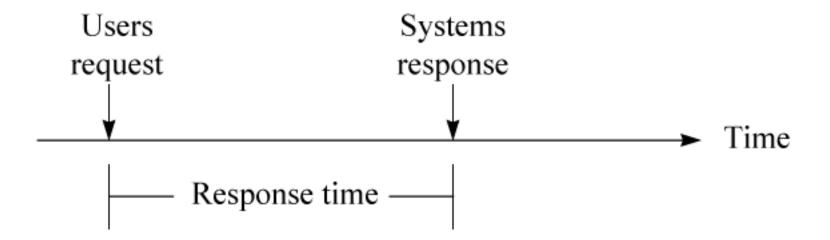
➤ Throughput and delay were found redundant ⇒
Use Power.

$$Power = \frac{Throughput}{Response Time}$$

- > Variance in response time redundant with the probability of duplication and the probability of disconnection
- > Total nine metrics.

## **Commonly Used Performance Metrics**

**□** Response time and Reaction time



Washington University in St. Louis

CSE567M

## **Response Time (Cont)**

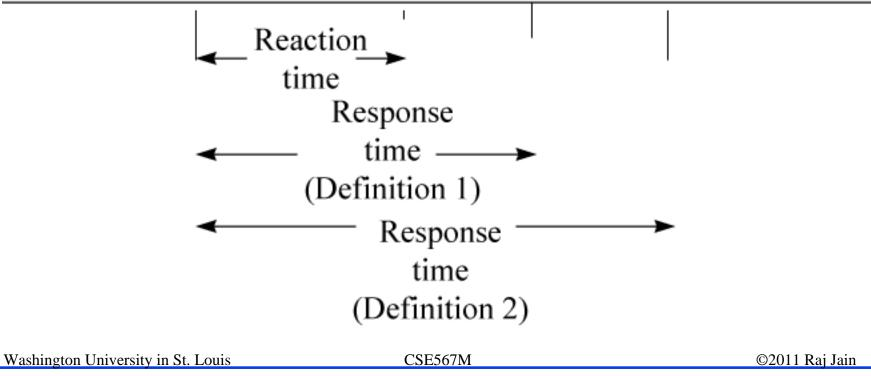
User starts request

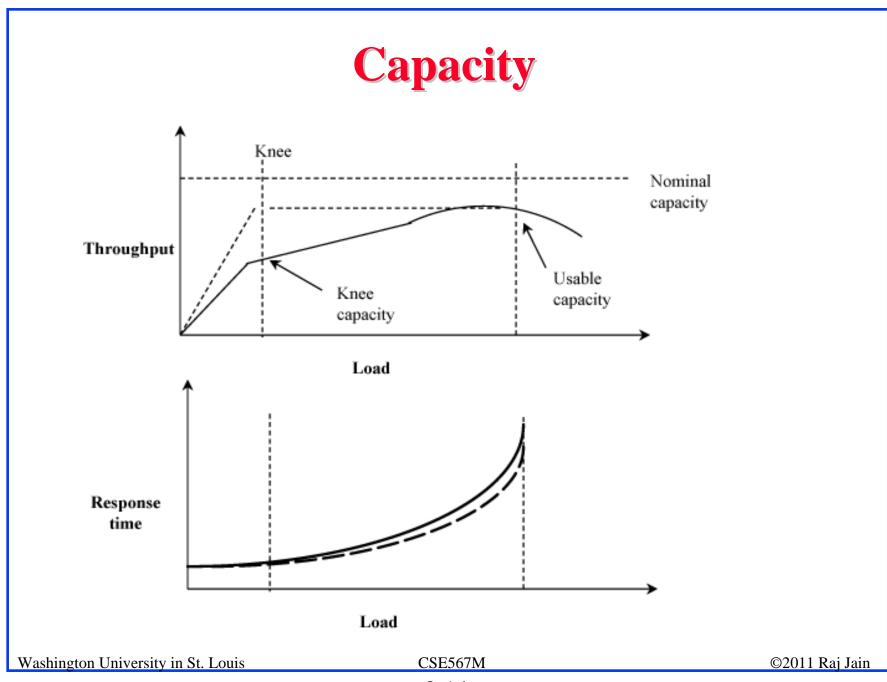
User finishes request

System System starts starts execution response response

System completes

User starts next reguest





## **Common Performance Metrics (Cont)**

- Nominal Capacity: Maximum achievable throughput under ideal workload conditions. E.g., bandwidth in bits per second. The response time at maximum throughput is too high.
- □ Usable capacity: Maximum throughput achievable without exceeding a pre-specified response-time limit
- **Knee Capacity**: Knee = Low response time and High throughput

Washington University in St. Louis

CSE567M

## **Common Performance Metrics (cont)**

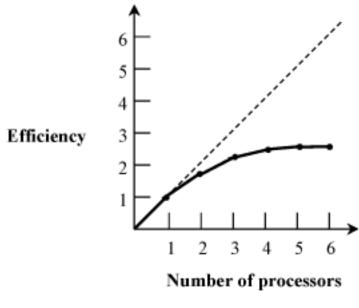
- Turnaround time = the time between the submission of a batch job and the completion of its output.
- **Stretch Factor**: The ratio of the response time with multiprogramming to that without multiprogramming.
- □ Throughput: Rate (requests per unit of time) Examples:
  - > Jobs per second
  - > Requests per second
  - Millions of Instructions Per Second (MIPS)
  - Millions of Floating Point Operations Per Second (MFLOPS)
  - Packets Per Second (PPS)
  - Bits per second (bps)
  - > Transactions Per Second (TPS)

Washington University in St. Louis

CSE567M

## **Common Performance Metrics (Cont)**

- **Efficiency**: Ratio usable capacity to nominal capacity. Or, the ratio of the performance of an *n*-processor system to that of a one-processor system is its efficiency.
- □ Utilization: The fraction of time the resource is busy servicing requests. Average fraction used for memory.



Washington University in St. Louis

CSE567M

## **Common Performance Metrics (Cont)**

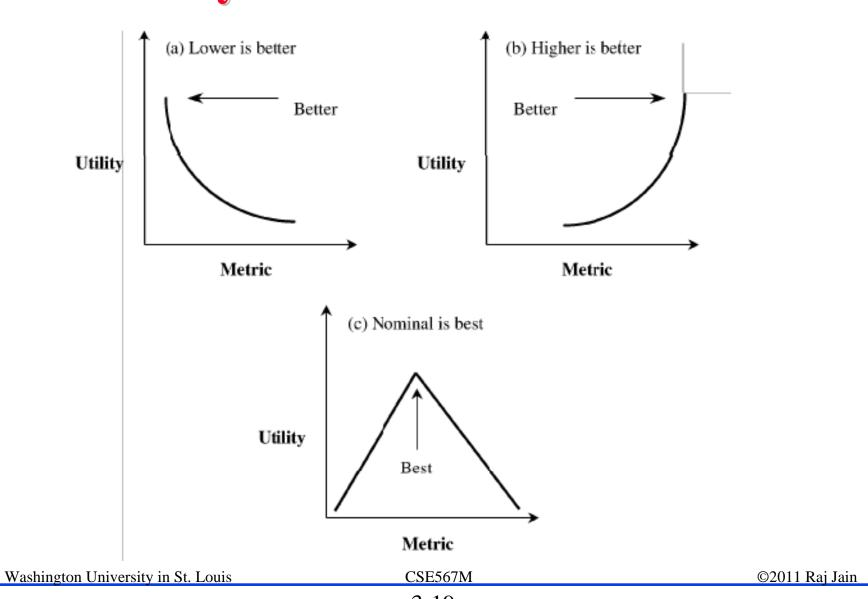
#### **□** Reliability:

- > Probability of errors
- > Mean time between errors (error-free seconds).

#### **□** Availability:

- > Mean Time to Failure (MTTF)
- > Mean Time to Repair (MTTR)
- > MTTF/(MTTF+MTTR)

# **Utility Classification of Metrics**



## **Setting Performance Requirements**

#### **■ Examples**:

- "The system should be both processing and memory efficient. It should not create excessive overhead"
- "There should be an extremely low probability that the network will duplicate a packet, deliver a packet to the wrong destination, or change the data in a packet."

#### **□** Problems:

Non-Specific

Non-Measurable

Non-Acceptable

Non-Realizable

Non-Thorough

 $\Rightarrow$  SMART

Washington University in St. Louis

CSE567M

## Case Study 3.2: Local Area Networks

- **Service**: Send frame to D
- **Outcomes:** 
  - > Frame is correctly delivered to D
  - > Incorrectly delivered
  - > Not delivered at all
- **□** Requirements:
- □ Speed
  - > The access delay at any station should be less than one second.
  - > Sustained throughput must be at least 80 Mbits/sec.
- **Reliability**: Five different error modes.
  - > Different amount of damage
- ➤ Different level of acceptability.

  Washington University in St. Louis

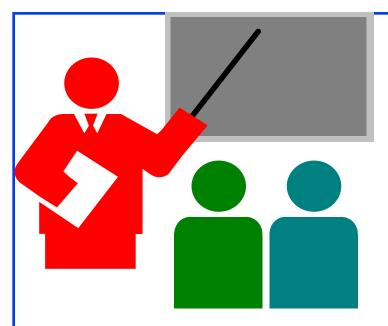
  CSE567M

- > The probability of any bit being in error must be less than 1E-7.
- > The probability of any frame being in error (with error indication set) must be less than 1%.
- > The probability of a frame in error being delivered without error indication must be less than 1E-15.
- > The probability of a frame being misdelivered due to an undetected error in the destination address must be less than 1E-18.
- > The probability of a frame being delivered more than once (duplicate) must be less than 1E-5.
- > The probability of losing a frame on the LAN (due to all sorts of errors) must be less than 1%.

- Availability: Two fault modes –
   Network reinitializations and permanent failures
  - > The mean time to initialize the LAN must be less than 15 milliseconds.
  - > The mean time between LAN initializations must be at least one minute.
  - > The mean time to repair a LAN must be less than one hour. (LAN partitions may be operational during this period.)
  - > The mean time between LAN partitioning must be at least one-half a week.

Washington University in St. Louis

CSE567M



## **Summary of Part I**

- Systematic Approach: Define the system, list its services, metrics, parameters, decide factors, evaluation technique, workload, experimental design, analyze the data, and present results
- Selecting Evaluation Technique: The life-cycle stage is the key. Other considerations are: time available, tools available, accuracy required, trade-offs to be evaluated, cost, and saleability of results.

Washington University in St. Louis

CSE567M

## **Summary (Cont)**

#### **□** Selecting Metrics:

- > For each service list time, rate, and resource consumption
- > For each undesirable outcome, measure the frequency and duration of the outcome
- > Check for low-variability, non-redundancy, and completeness.
- □ Performance requirements: Should be SMART. Specific, measurable, acceptable, realizable, and thorough.

Washington University in St. Louis

CSE567M

### Exercise 3.1

What methodology would you choose:

- a. To select a personal computer for yourself?
- b. To select 1000 workstations for your company?
- c. To compare two spread sheet packages?
- d. To compare two data-flow architectures, if the answer was required:
  - i. Yesterday?
  - ii. Next quarter?
  - iii. Next year?

Washington University in St. Louis

CSE567M

## Homework #3

- □ Read chapters 3
- Submit answers to Exercise 3.1 Email answers to jain@wustl.edu with subject line of "CSE567M Homework 3"

Washington University in St. Louis

CSE567M