
# Common Mistakes and How to Avoid Them

### Raj Jain Washington University in Saint Louis Saint Louis, MO 63130 Jain@cse.wustl.edu

These slides are available on-line at:

http://www.cse.wustl.edu/~jain/cse567-11/



# **Common Mistakes in Evaluation**

- 1. No Goals
  - No general purpose model
  - → Goals  $\Rightarrow$  Techniques, Metrics, Workload
  - Not trivial
- 2. Biased Goals
  - ``To show that OUR system is better than THEIRS''
  - $\succ$  Analysts = Jury
- 3. Unsystematic Approach
- 4. Analysis Without Understanding the Problem
- 5. Incorrect Performance Metrics
- 6. Unrepresentative Workload
- 7. Wrong Evaluation Technique

# **Common Mistakes (Cont)**

- 8. Overlook Important Parameters
- 9. Ignore Significant Factors
- 10. Inappropriate Experimental Design
- 11. Inappropriate Level of Detail
- 12. No Analysis
- 13. Erroneous Analysis
- 14. No Sensitivity Analysis
- 15. Ignoring Errors in Input
- 16. Improper Treatment of Outliers
- 17. Assuming No Change in the Future
- 18. Ignoring Variability
- 19. Too Complex Analysis

# **Common Mistakes (Cont)**

- 20. Improper Presentation of Results
- 21. Ignoring Social Aspects
- 22. Omitting Assumptions and Limitations

### **Checklist for Avoiding Common Mistakes**

- 1. Is the system correctly defined and the goals clearly stated?
- 2. Are the goals stated in an unbiased manner?
- 3. Have all the steps of the analysis followed systematically?
- 4. Is the problem clearly understood before analyzing it?
- 5. Are the performance metrics relevant for this problem?
- 6. Is the workload correct for this problem?
- 7. Is the evaluation technique appropriate?
- 8. Is the list of parameters that affect performance complete?
- 9. Have all parameters that affect performance been chosen as factors to be varied?

# **Checklist (Cont)**

- 10. Is the experimental design efficient in terms of time and results?
- 11. Is the level of detail proper?
- 12. Is the measured data presented with analysis and interpretation?
- 13. Is the analysis statistically correct?
- 14. Has the sensitivity analysis been done?
- 15. Would errors in the input cause an insignificant change in the results?
- 16. Have the outliers in the input or output been treated properly?
- 17. Have the future changes in the system and workload been modeled?
- 18. Has the variance of input been taken into account?

Washington University in St. Louis

CSE567M

# **Checklist (Cont)**

- **19**. Has the variance of the results been analyzed?
- 20. Is the analysis easy to explain?
- 21. Is the presentation style suitable for its audience?
- 22. Have the results been presented graphically as much as possible?
- 23. Are the assumptions and limitations of the analysis clearly documented?

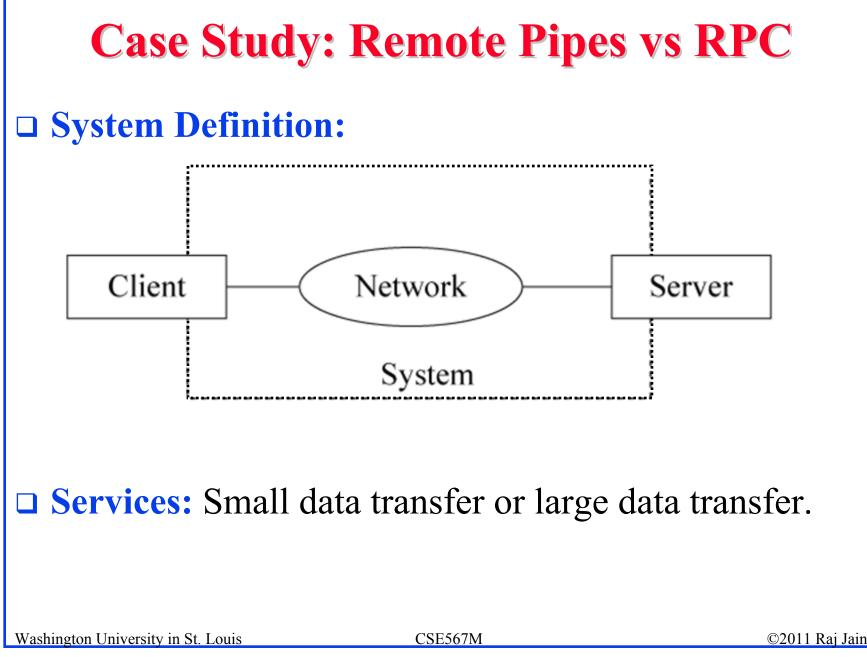
# A Systematic Approach to Performance Evaluation

- 1. State Goals and Define the System
- 2. List Services and Outcomes
- 3. Select Metrics
- 4. List Parameters
- 5. Select Factors to Study
- 6. Select Evaluation Technique
- 7. Select Workload
- 8. Design Experiments
- 9. Analyze and Interpret Data
- 10. Present Results

#### Repeat

Washington University in St. Louis

CSE567M



2-10

#### □ Metrics:

□ No errors and failures. Correct operation only.

□ Rate, Time, Resource per service.

□ Resource = Client, Server, Network

This leads to:

- Elapsed time per call.
- Maximum call rate per unit of time, or equivalently, the time required to complete a block of *n* successive calls.
- > Local CPU time per call.
- Remote CPU time per call.
- > Number of bytes sent on the link per call.

#### □ System Parameters:

- > Speed of the local CPU.
- > Speed of the remote CPU.
- > Speed of the network.
- > Operating system overhead for interfacing with the channels.
- > Operating system overhead for interfacing with the networks.
- > Reliability of the network affecting the number of retransmissions required.

### Workload parameters:

- > Time between successive calls.
- > Number and sizes of the call parameters.
- Number and sizes of the results.
- > Type of channel.
- > Other loads on the local and remote CPUs.
- > Other loads on the network.

#### **Gactors:**

- > Type of channel: Remote pipes and remote procedure calls
- Size of the Network: Short distance and long distance
- > Sizes of the call parameters: small and large.
- Number *n* of consecutive calls=Block size: 1, 2, 4, 8, 16, 32, ..., 512, and 1024.

Note:

- > Fixed: type of CPUs and operating systems.
- > Ignore retransmissions due to network errors
- > Measure under no other load on the hosts and the network.

### Evaluation Technique:

- > Prototypes implemented  $\Rightarrow$  Measurements.
- > Use analytical modeling for validation.

### □ Workload:

- Synthetic program generating the specified types of channel requests.
- Null channel requests
  - $\Rightarrow$  Resources used in monitoring and logging.

### **Experimental Design:**

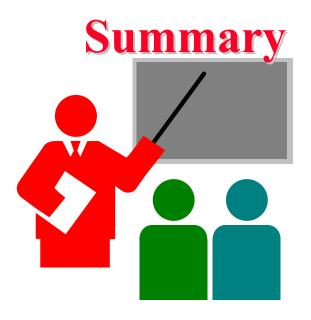
A full factorial experimental design with 2<sup>3</sup>×11=88 experiments will be used.

### **Data Analysis:**

- > Analysis of Variance (ANOVA) for the first three factors
- > Regression for number *n* of successive calls.

### **Data Presentation:**

The final results will be plotted as a function of the block size n.



- The analysis technique, metrics, workloads depend upon the goal of the study
- □ Metrics are based on services provided by the system
- System and workload parameters determine the right set of experiments
- Correct analysis and presentation of results is important

### **Exercise 2.1**

 From published literature, select an article or a report that presents results of a performance evaluation study. Make a list of good and bad points of the study. What would you do different, if you were asked to repeat the study?

### **Exercise 2.2**

- Choose a system for performance study. Briefly describe the system and list:
- a. Services
- b. Performance metrics
- c. System parameters
- d. Workload parameters
- e. Factors and their ranges
- f. Evaluation technique
- g. Workload
- Justify your choices.
- Suggestion: Each student should select a different system such as a network, database, processor, and so on.

### Homework 1

- □ Read chapters 2
- Submit answers to
  - Exercise 2.2 assuming the system is a personal computer
  - > The solution should be limited to 3 pages.
  - Submit by email to jain@wustl.edu with subject "CSE567M Homework 1"
- Due: Next Monday

### **Common Mistakes in Homework 1**

- □ Not defining the system
- □ List of metrics not based on services
- □ Mixing system and workload parameters

# **Project Homework 1**

- Search web pages, books, and journal articles from ACM Digital Library, Applied Science, Compendex, ABI/INFORM Complete, and Knovel databases at Olin Library for <u>one</u> of the following topics:
  - Computer Systems Performance Analysis
  - Computer Systems Modeling
  - Computer Systems Simulation
  - > Experimental Design
  - > Queueing Theory
- □ On the web try the following search points:
  - http://library.wustl.edu/findart.html
  - http://library.wustl.edu/fulltext/
  - http://scholar.google.com
  - http://books.google.com
  - http://a9.com/

Washington University in St. Louis

CSE567M

### **Project Homework 1 (Cont)**

- http://citeseer.ist.psu.edu/
- http://www.scirus.com/srsapp/
- http://searchnetworking.techtarget.com/bestWebLinks/
- See also http://www.searchengineguide.com/pages/Science/
- □ Ignore all entries dated 2005 or before. List others in the following format (up to 5 each):
  - > Author, "Title," publisher, year. (for 5 books)
  - "Title," URL [One line description] (for 5 web pages)
  - > Author, "Title," source (for 5 technical/magazine articles)
  - > Title, publisher, URL (for 5 journals/magazines/periodicals)
- Serially number the references and submit electronically to <u>jain@wustl.edu</u>. The mail should have a subject field of "CSE 567M Project Homework 1" (Please note the subject carefully)
  Make a list of other interesting search points and share with the class.

Washington University in St. Louis

CSE567M

### **Common Mistakes in Project Homework #1**

- Listing older books
- Listing books/Magazines/journals that have little to do with the topic – may show up in search engines because of a minor mention of the topic or words
- □ Web Pages No one line descriptions

2-24