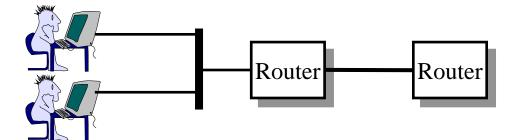
The Link Layer and LANs



Raj Jain

Washington University in Saint Louis Saint Louis, MO 63130 Jain@wustl.edu

Audio/Video recordings of this lecture are available online at:

http://www.cse.wustl.edu/~jain/cse473-24/

Student Questions

Washington University in St. Louis

http://www.cse.wustl.edu/~jain/cse473-24/

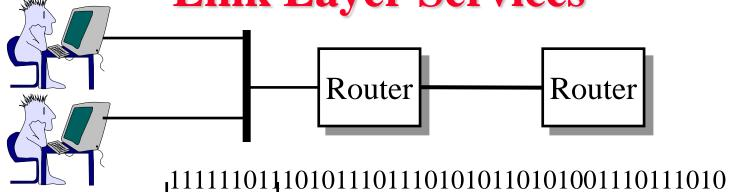


- 1. Datalink Services
- 2. Error Detection
- 3. Multiple Access
- 4. Bridging
- 5. MPLS

Note: This class lecture is based on Chapter 6 of the textbook (Kurose and Ross) and the figures provided by the authors.

Student Questions





- □ Link = One hop
- Framing: Bit patterns at begin/end of a frame
- Multiple Access: Multiple users sharing a wire
- Optional (On Lossy wireless links)
 - > Flow Control
 - > Error Detection/Correction
 - > Reliable Delivery
- **Duplex Operation**

Student Questions

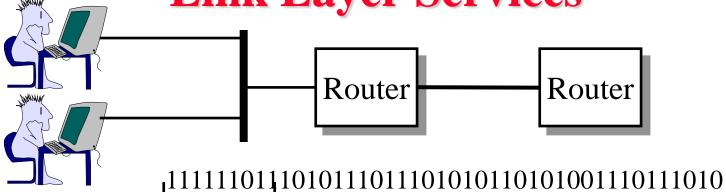
- ☐ What's the frame beginning pattern? Will the pattern change, or is the pattern ensured? Patterns are fixed but may be different for different speeds.
- ☐ Where does the MAC protocol fit under the link layer's services? Is this used to provide multiple access to users on one wire?

It is the critical part of the data link layer. Yes, it provides multiple access.

Washington University in St. Louis

http://www.cse.wustl.edu/~jain/cse473-24/





- \Box Link = One hop
- □ Framing: Bit patterns at begin/end of a frame
- Multiple Access: Multiple users sharing a wire
- Optional (On Lossy wireless links)
 - > Flow Control
 - > Error Detection/Correction
 - Reliable Delivery
- Duplex Operation

Student Questions

☐ What is a frame?

A physical layer packet

☐ When pointing at each link, it is not shown on the slides. Could you point them out?

Pointers were not recorded in the live class. I have fixed it on very complex slides.

☐ How does the implementation of links differ when they connect routers and computers?
 E.g., router to router vs. router to the computer.

Router-to-router used to be different. But now, all of them use Ethernet.

Washington University in St. Louis

Line Duplexity

■ Simplex: Transmit or receive, e.g., Television

T

R

■ Full Duplex: Transmit and receive simultaneously, e.g., Telephone

T/R

T/R

Half-Duplex: Transmit and receive alternately,
 e.g., Police Radio

Ref: Section 6.1, Review question R1

Washington University in St. Louis

http://www.cse.wustl.edu/~jain/cse473-24/

©2024 Raj Jain

Student Questions

- ☐ Is a bus network half-duplex or full duplex? *Most buses have separate lines for each direction.*
- ☐ How does the half-duplex decide which side to transmit data to? Is it a kind of multiplexing?

Like a tin-can phone. Ten-Four.





Error Detection

- Parity Checks
- Check Digit Method
- Modulo 2 Arithmetic
- Cyclic Redundancy Check (CRC)
- Popular CRC Polynomials

Student Questions

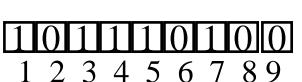
☐ How can we know which error check to use in various situations?


Each protocol designer has already selected one.

Parity Checks









4 5 6 7 8 9

1-bit error

4 5 6 7 8 9

3-bit error

2-bit error

□ Even Parity

Washington University in St. Louis

Student Questions

- Is there an advantage to using odd parity rather than even parity checks? No.
- ☐ Why do we use parity check if half of the errors cannot be detected? Why do not just use checksum instead?

Each byte of memory uses parity. I can't do checksum for each byte.

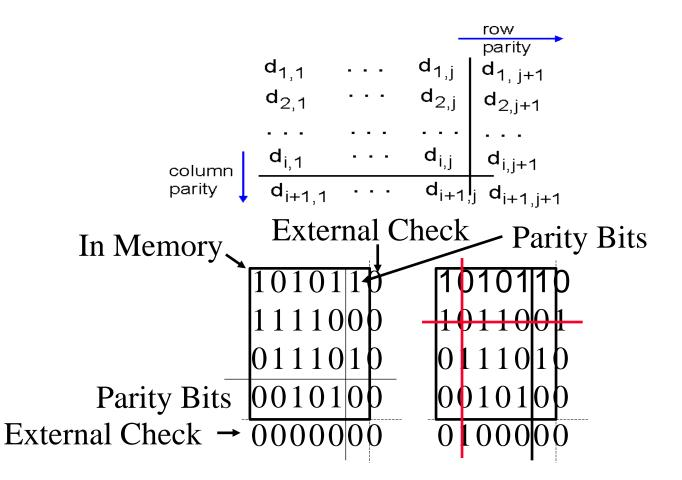
- ☐ Both odd and even parity can detect odd-bit errors but not even-bit ones. Yes
- ☐ Is the only difference in how they add their 9th bit? *Yes*
- ☐ So, do we use odd and even at the same time? No
- ☐ Can you explain even parity vs. odd? When do we use each one? Both do the same thing.
- ☐ Do we have two nine-bit sequences here? According to the number of 1s in one sequence, 1 or 0 is filled in another. Is this true? No.
- ☐ Can you explain odd parity for 2-bit errors vs. 1-bit parity for detection for all odd numbers of bit errors?

Odd parity=odd # of 1's Even parity=Even # of 1's

http://www.cse.wustl.edu/~jain/cse473-24/

Two-Dimensional Parity

Detect and correct single bit errors



Student Questions

Why are there no errors on the left chart and an error on the right? Does it have to do with even/odd numbers of 1s?

Yes. See the revised picture.

☐ Can we send and process data in bits instead of bytes? Do 9 bits take up 2 bytes in computer systems?

Each 8-bit byte is stored as 9 bits in the memory.

☐ What do you mean by "this can only detect single-bit errors"? Can't it also detect any odd number of bit errors?

Some odd number bits may not be detected.

☐ Would the extra bits also suffer from errors and thus introduce more error frames?

Of course, the error probability in longer frames is slightly higher. But any single bit error in the data or protection bits is detected.

☐ In the book, it says it can detect any combination of two-bit errors, while we said it could only detect single-bit errors. Which one is correct?

It can detect and **correct** single-bit errors. It can detect two-bit errors.

Check Digit Method

■ Make a number divisible by 9

Example: 823 is to be sent

1. Left-shift: 8230

- 2. Divide by 9, and find the remainder: 4
- 3. Subtract the remainder from 9: 9-4=5
- 4. Add the result of step 3 to step 1: 8235
- 5. Check that the result is divisible by 9.

Detects all single-digit errors except 0-9 substitutions: 7235, 8335, 8255, 8237

Detects several multiple-digit errors: 8765, 7346

It does not detect some errors: <u>73</u>35, 8<u>77</u>5, etc.

Does not detect transpositions: 2835

Credit card numbers are protected via a similar method called the "Luhn Algorithm," which detects most transpositions.

Ref: http://en.wikipedia.org/wiki/Luhn_algorithm

Washington University in St. Louis

http://www.cse.wustl.edu/~jain/cse473-24/

©2024 Raj Jain

Student Questions

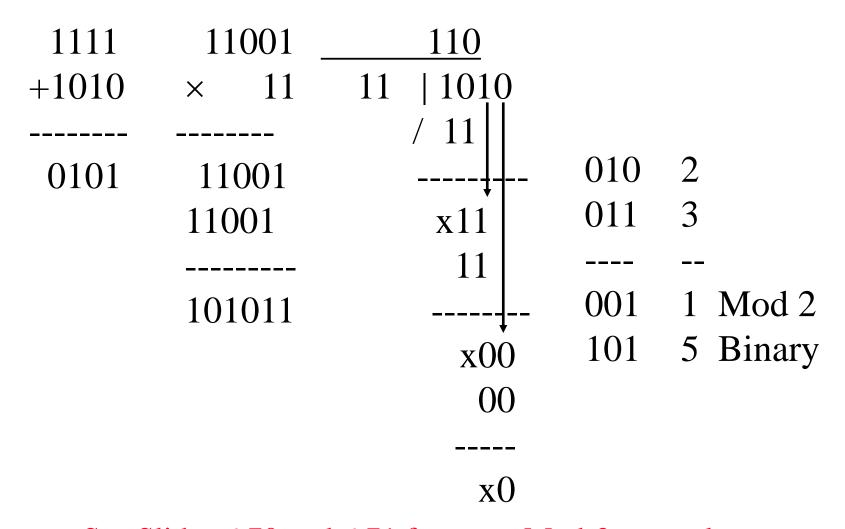
☐ Does the check digit method provide any error correction at all?

Not with single check digit

☐ If the message we want to send is 80, send 801. If the message is altered to 891, it is still divisible by 9.

Yes, 0-9 substitutions are not detected.

Modulo 2 Arithmetic



See Slides 6.70 and 6.71 for more Mod-2 examples.

Washington University in St. Louis

http://www.cse.wustl.edu/~jain/cse473-24/

©2024 Raj Jain

Student Questions

- Can you redo the example? This slide was difficult for me to follow. *Sure*.
- ☐ Is the modulo-2 a bit-wise XOR? There doesn't seem to be a carry bit between different columns.

Yes. See the illustration on the right.

For Modulo 2 Division, only if the leftmost bit of the divisor is one can I get 1 for the quotient. Otherwise, the quotient should be 0, right? *Yes*.

Cyclic Redundancy Check (CRC)

- **□** Binary Check Digit Method
- Make a number divisible by P=110101 (n+1=6 bits)

Example: M=1010001101 is to be sent

- 1. Left-shift M by n bits $2^{n}M = 101000110100000$
- 2. Divide 2ⁿM by P, find remainder: R=01110
- 3. Subtract the remainder from P \leftarrow Not required in Mod 2
- 4. Add the result of step 2 to step 1: T=101000110101110
- 5. Check that the result T is divisible by P.

Student Questions

□ Do we perform step 4?

No need to perform step 3. The cross should be on step 3 (not step 4)

So, will the P be given to us in the exam? do we need to find it ourselves

P will be given

■ What is the relationship between n and the length of M?

N is the size of CRC. M is the message.

■ Will the P value be sent along with the original data to ensure everyone has the same P?

No, it is specified in the protocol.

Can we determine the location of the bit error with CRC?

No

Cyclic Redundancy Check (CRC)

- **□** Binary Check Digit Method
- Make a number divisible by P=110101 (n+1=6 bits)

Example: M=1010001101 is to be sent

- 1. Left-shift M by n bits $2^{n}M = 101000110100000$
- 2. Divide 2ⁿM by P, find remainder: R=01110
- 3. Subtract the remainder from P \leftarrow Not required in Mod 2
- 4. Add the result of step 2 to step 1: T=101000110101110
- 5. Check that the result T is divisible by P.

Student Questions

The textbook says that we use checksum at the transport layer and CRC more often at the link layer because the software on the transport layer needs to be able to calculate more rapidly. At some point, when computers become fast enough, will we begin using CRC on the transport layer?

No. With a faster computer, links will also be faster, and more bits will need to be sent.

Are steps 4 and 5 the checks performed at the receiver?

Only Step 5 is performed at the receiver.

Modulo 2 Division

 $Q = \underline{1101010110} \\ P = 110101)1010001101000000 = 2^{n}M$

<u>110101</u>

111011

<u>110101</u>

011101

000000

111010

<u>110101</u>

011111

000000

111110

110101

010110

000000

101100

<u>110101</u>

110010

<u>110101</u>

001110

000000

01110 = R

Student Questions

□ Could you go over modulo 2 division with a laser pointer?

Sure.

☐ In the first subtraction, isn't 101000<110101? Then why put 1 for the most significant digit?

Exclusive-or is not a subtraction. In the Mod-2 division, we look at the first bit only.

- ☐ Could you do modulo 2 division in detail? *Sure*.
- ☐ For CRC, is it required to show all digit place calculations? Is it ok to skip some unnecessary steps?

Yes, show all the steps.

Washington University in St. Louis

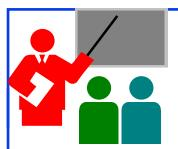
http://www.cse.wustl.edu/~jain/cse473-24/

Checking At The Receiver

110101)1010001101011110

Student Questions

http://www.cse.wustl.edu/~jain/cse473-24/



Error Detection: Review

- 1. Parity bits can help detect/correct errors
- 2. Remainder obtained by diving by a **prime** number provides good error detection
- 3. CRC uses mod 2 division

Student Questions

☐ Why can't CRC be done with software? If we can do it by hand, shouldn't software also be able to do it?

CRC uses big divisors and can't be done by hand. It will take a long time with the software. It is trivial with hardware.

☐ In the summary, it says it is good to use prime numbers for error detection, so why did we choose to use 9 in this case?

It is better than some other numbers, e.g., 11.

Homework 6A: CRC

□ [4 points] Find the CRC of 1001100 using a generator 1011. Use mod 2 division. Show all steps, including the checking at the receiver.

Student Questions

☐ What is meant by "generator"? Is it P? *Yes*

Washington University in St. Louis

http://www.cse.wustl.edu/~jain/cse473-24/



Multiple Access Links and Protocols

- 1. Multiple Access
- 2. CSMA/CD
- 3. IEEE 802.3 CSMA/CD
- 4. CSMA/CD Performance
- 5. Cable Modem Access

Student Questions

☐ For Multiple access, if two hosts send bits to a router simultaneously, will one host need to wait for another host, or can they send simultaneously?

They wait.

Multiple Access



(a) Aloha Multiple Access



(b) Carrier-Sense Multiple Access with Collision Detection

Washington University in St. Louis

http://www.cse.wustl.edu/~jain/cse473-24/

©2024 Raj Jain

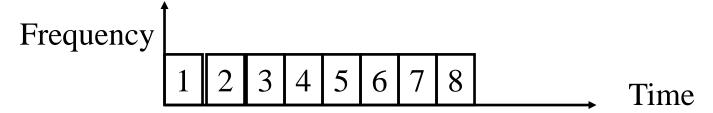
Student Questions

☐ Could you go over the difference between TDM and time-slotted Aloha again?


In TDM, all slots are pre-reserved. In time-slotted Aloha, there is contention for each slot.

Multiple Access

- How multiple users can share a link?
- **□ Time Division Multiple Access**



□ Frequency Division Multiple Access



http://www.cse.wustl.edu/~jain/cse473-24/

©2024 Raj Jain

Student Questions

☐ Is there any difference between this TDM/FDM and the multiplexing that we saw in the past at the network or application layer?

Multiplexing=combining
TDM=Combining into slots
TDMA=Accessing using slots

Washington University in St. Louis

CSMA/CD

- Aloha at Univ of Hawaii:

 Transmit whenever you like

 Worst case utilization = 1/(2e) =18%
- Slotted Aloha: Fixed-size transmission slots Worst case utilization = 1/e = 37%
- CSMA: Carrier Sense Multiple Access Listen before you transmit
- □ p-Persistent CSMA: If idle, transmit with probability p. Delay by one-time unit with probability 1-p
- □ CSMA/CD: CSMA with Collision Detection Listen while transmitting. Stop if you hear someone else.

Student Questions

Can you clarify the situation leading to 18% and 37% and how those are a "worst case"?

There are published papers with details. Assumes random (Poisson arrivals).

IEEE 802.3 CSMA/CD

- □ If the medium is idle, transmit (1-persistent).
- □ If the medium is busy, wait until idle and transmit immediately.
- □ If a collision is detected while transmitting,
 - > Transmit a jam signal for one slot $(= 51.2 \mu s = 64$ -byte times)
 - > Wait for a random time and reattempt (up to 16 times)
 - > Random time = Uniform[0,2^{min(k,10)}-1] slots
 Truncated Binary Backoff
- □ Collision detected by monitoring the voltage
 High voltage ⇒ two or more transmitters ⇒ Collision
 ⇒ The length of the cable is limited to 2.5 km.

Student Questions

 \square Why is k in the random time formula?

kth retransmission

☐ Do original CSMA transmitters listen while transmitting?

No. They listen before transmitting.

☐ Why do we wait for random time instead of a fixed time like timeout?

A fixed time will result in colliding again.

 \square Why is the distance limit 2.5 km?

See slide 6.21

☐ In the book, it says that when the media is idle, we transmit immediately. Why is the slide different from the book? Which one should we follow?

We say the same. See the first line of this slide.

☐ Are collisions the most common reason for errors in transmissions?

No. With CSMA/CD, collisions are rare.

☐ What happens when a collision is detected 16 random times in a row?

The transmission fails. The packet is dropped. The connection will eventually break due to overload.

IEEE 802.3 CSMA/CD

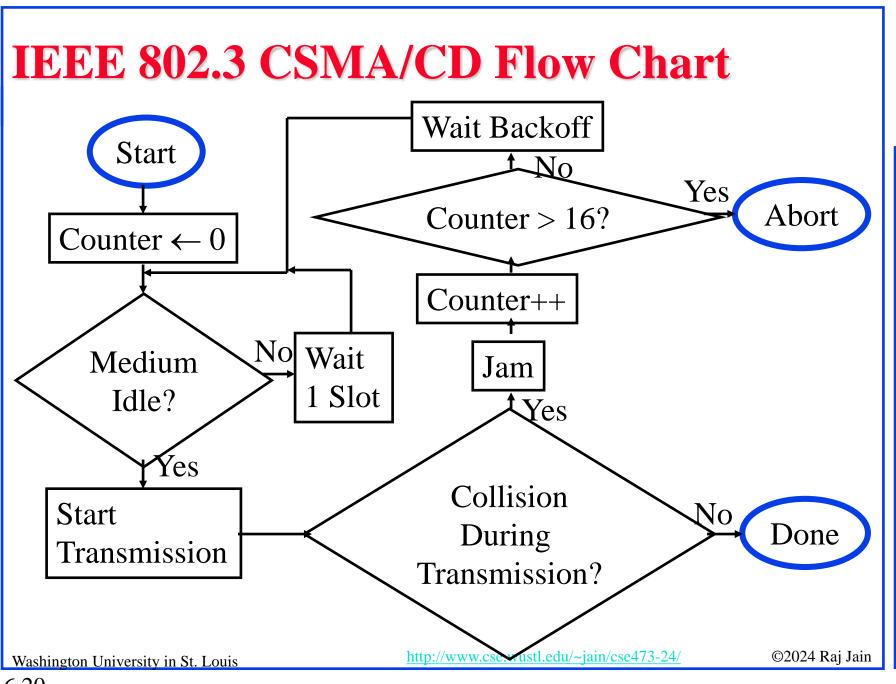
- □ If the medium is idle, transmit (1-persistent).
- □ If the medium is busy, wait until idle and transmit immediately.
- ☐ If a collision is detected while transmitting,
 - > Transmit a jam signal for one slot $(= 51.2 \mu s = 64$ -byte times)
 - > Wait for a random time and reattempt (up to 16 times)
 - > Random time = Uniform[0,2^{min(k,10)}-1] slots
 Truncated Binary Backoff
- □ Collision detected by monitoring the voltage
 High voltage ⇒ two or more transmitters ⇒ Collision
 ⇒ The length of the cable is limited to 2.5 km.

Student Questions

Does 1-persistent here mean the persistent level is 1?

Yes, p=1. See p-persistence in the previous slide.

 \Box What is the meaning of k here? k^{th} reattempt



Student Questions

☐ What does this counter count?

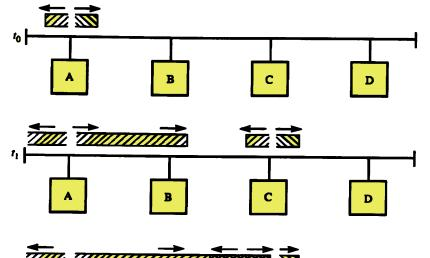
Number of attempts

☐ What happens to the data when transmission is aborted?

The packet is dropped.

CSMA/CD Operation

□ Collision window = $2 \times \text{One-way Propagation delay} = 51.2 \, \mu \text{s}$

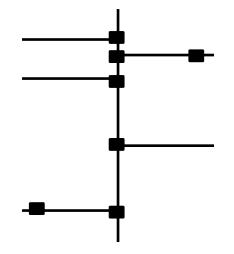


One way delay

 $= 25.6 \mu s$

Max Distance

<2.5 km



Student Questions

If the electricity in copper travels at 2.5E8m/s and the link is 2500m long, then shouldn't the one-way trip only be 10 microseconds?

Allows for some tolerance in interconnections and hubs.

☐ Why don't A and C experience collision at the same time?

Since the signals start at different times.

☐ Is the propagation delay the same for every distance value?

No. It is linearly proportional to distance.

- ☐ What does collision window mean? *Time until when the collision can happen.*
- Where is the jam signal in the diagram?
 is the jam signal
- Why is the time to notice a jam two times the propagation delay? Isn't it that a host knows it is in a jam when it receives a signal from another host while transferring?

They know it is a collision in one round-trip delay. Jam is higher voltage.

Washington University in St. Louis

http://www.cse.wustl.edu/~jain/cse473-24/

Homework 6B: Collision Detection

□ [6 Points] Suppose nodes A and B are on the same 10 Mbps Ethernet bus, and the propagation delay between the two nodes is 325-bit times. Node A begins transmitting a frame, and node B begins transmitting a frame before it finishes. Can A finish transmitting before it detects that B has transmitted? Why or why not? In the worst case, when does B's signal reach A? (Minimum frame size is 512+64 bits).

Student Questions

Can you explain what a 'bit time' is on HW 6B? And is the slide supposed to say '512b=64B'?

With 10 Mbps, each bit is 10^{-7} s or 0.1 microseconds long. The frame size that A may transmit may be as much as 576 bits (64 bits of the preamble).

☐ Does downstream use TDM or FDM, or both?

The problem says "Ethernet." It does not use FDM.

A _____

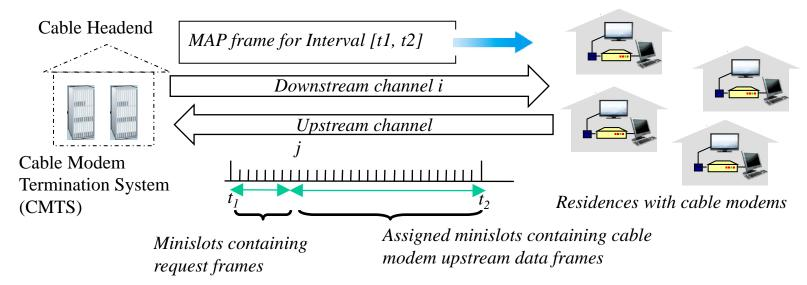
B

http://www.cse.wustl.edu/~jain/cse473-24/

©2024 Raj Jain

Washington University in St. Louis

Cable Access Network



- □ **DOCSIS**: Data Over Cable Service Interface Specification
- □ Frequency Division Multiplexed (FDM) channels over upstream and downstream
- □ Time Division Multiplexed (TDM) slots in each upstream channel:
 - > Some slots are assigned, and some have contention
 - > Downstream MAP frame: Assigns upstream slots
 - > Request for upstream slots (and data) transmitted random access (binary backoff) in selected slots

Washington University in St. Louis

http://www.cse.wustl.edu/~jain/cse473-24/

©2024 Raj Jain

Student Questions

So FDM is not upstream at all? And does the MAP frame arrive over downstream FDM?

FDM is both ways.

Frequency

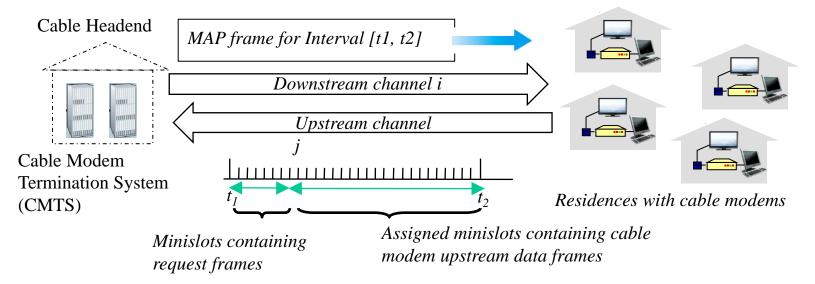
- Can you explain the upstream and downstream of the cable access network again? *Sure*.
- What happens if the number of users trying to send upstream traffic is so large that a collision always occurs? Can this shut down the network?

If all upstream transmission slots result in collisions, the stations will try again until they succeed.

For Cable Access Networks, a modem requests for an upstream timeslot during the contention time slots, and then hopefully, they get sent a MAP frame with an assigned collision-free time slot.

Yes.

Cable Access Network



- **DOCSIS:** Data Over Cable Service Interface Specification
- □ Frequency Division Multiplexed (FDM) channels over upstream and downstream
- □ Time Division Multiplexed (**TDM**) slots in each upstream channel:
 - > Some slots are assigned, and some have contention
 - > Downstream MAP frame: Assigns upstream slots
 - Request for upstream slots (and data) transmitted random access (binary backoff) in selected slots

Washington University in St. Louis

©2024 Raj Jain

Student Questions

- Does this combination of FDM and TDM have a new name? *DOCSIS*
- How do cable access networks compare to other broadband technologies, such as DSL and fiber optic, regarding speed, reliability, cost, and scalability?

Cable access networks were faster initially.

- ☐ The cable access network upstream has a slower rate than downstream because fewer slots have been assigned upstream than downstream. *Yes*.
- What does "some slots have contention" mean?

They are available to use by contention. They are not reserved.

Multiple Access Links and Protocols: Review



- 1. Multiple users can share using **TDMA** or **FDMA**
- 2. Random access is better for data traffic.
- 3. Aloha has an efficiency of 1/2e. Slotted Aloha makes it 1/e.
- 4. Carrier sense and collision detection improve the efficiency further.
- 5. IEEE 802.3 uses **CSMA/CD** with **truncated** binary exponential backoff
- 6. DOCSIS used in cable access networks has **frequency division** multiplexed channels. Each channel time division is multiplexed, with some slots reserved for random access.

Student Questions

Can you go over R4 and R6:

R4: What is the role of the forwarding table within a router?

They are used to determine which port to forward a packet to.

■ R6: A router typically consists of input ports, output ports, a switching fabric, and a routing processor. Which of these are implemented in hardware?

Switching fabric may be in software.

■ Data plane and control plane. Which is implemented in hardware?

The data plane is high-speed and needs special hardware.

Ref: Section 6.3, Review question R4-R8



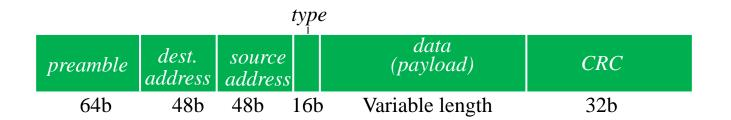
Switched Local Area Networks

- 1. Ethernet Standards
- 2. IEEE 802 Address Format
- 3. Address Resolution Protocol
- 4. Bridging
- 5. Virtual LANs

Student Questions

☐ Textbook, page 478: "It's important to note, however, that link-layer switches do not have link-layer addresses associated with their interfaces that connect to hosts and routers." Can you explain why they don't? All interfaces have MAC addresses. But switch interfaces pick up frames with other MAC addresses also. The hosts do not have to specify the switch MAC address as the intermediate point.

Ethernet Frame Structure



- □ *Preamble:* 7 bytes with pattern 10101010 followed by one byte with pattern 10101011. To synchronize the receiver, the sender clocks
- □ *Addresses:* 6-byte source, destination MAC addresses
- □ *Type*: indicates higher layer protocol
 - □ IP: 0x0800
 - □ ARP: 0x0806
- □ *CRC*: Cyclic Redundancy Check
 - □ If an error is detected, the frame is silently dropped at the receiver
- □ *Connectionless*: No need to ask the receiver
- □ *Unreliable*: No ack, nack, or retransmissions

Student Questions

☐ What happens when two frames arrive closer together than the minimum gap?

Some receivers may need more time to turn around and miss the frame.

□ For error detection, is only the CRC field used in computation, or is the whole frame used?

The whole frame is used both while sending and receiving. While sending, the CRC field is initially filled with zeros and then replaced with the computed CRC. While receiving the computed CRC, it should come out to zero.

What is the MTU in Ethernet frame structure, and how does it affect network performance?

MTU is for IP. In Ethernet, the maximum frame size was 1518 bytes initially.

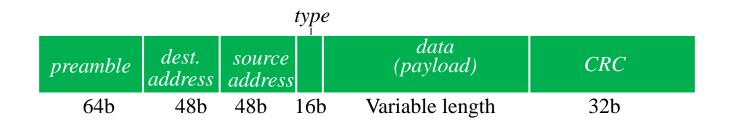
Why do we use a MAC address in this case?

Every layer uses its own addresses.

Does preamble length have implications in clock synchronizing?

Yes. Higher speeds require more precision.

Ethernet Frame Structure



- □ *Preamble:* 7 bytes with pattern 10101010 followed by one byte with pattern 10101011. To synchronize the receiver, the sender clocks
- □ *Addresses:* 6-byte source, destination MAC addresses
- □ *Type*: indicates higher layer protocol
 - □ IP: 0x0800
 - □ ARP: 0x0806
- □ *CRC*: Cyclic Redundancy Check
 - □ If an error is detected, the frame is silently dropped at the receiver
- □ *Connectionless*: No need to ask the receiver
- □ *Unreliable*: No ack, nack, or retransmissions

Student Questions

What is the purpose of the preamble?

It helps synchronize the clocks.

The book says that IEEE will assign blocks of MAC addresses to a company. What if these addresses don't end up being used and are wasted? Will we ever run out of address space?

2²⁴ addresses for \$1000. We are already using 64bit addresses for IoT instead of 48-bit IEEE-802 addresses.

What is meant by silently dropped? How is this different than when a packet is dropped regularly?

The source needs to be informed, as is done in the upper layers. E.G., ICMP is used to inform the source at layer 3.

■ What makes CRC "cyclic"?

Hardware implementation is cyclic.

Washington University in St. Louis

Ethernet Standards

- **10BASE5**: 10 Mb/s over coaxial cable (ThickWire)
- 10BROAD36: 10 Mb/s over broadband cable, 3600 m max segments
- 1BASE5: 1 Mb/s over two pairs of UTP
- 10BASE2: 10 Mb/s over thin RG58 coaxial cable (ThinWire), 185 m max segments
- □ 10BASE-T: 10 Mb/s over two pairs of UTP
- □ 100BASE-T4: 100 Mb/s over four pairs of CAT-3, 4, 5 UTP
- □ 100BASE-TX: 100 Mb/s over two pairs of CAT-5 UTP or STP
- □ 1000BASE-T: 1 Gbps (Gigabit Ethernet)
- **10GBASE-T**: 10 Gbps
- **□ 40GBASE-T**: 40 Gbps

Washington University in St. Louis

http://www.cse.wustl.edu/~jain/cse473-24/

©2024 Raj Jain

Student Questions

- □ Which Ethernet is more common today? *1000BASE-T full-duplex*
- □ Could you explain the base part, i.e., base 5?

Base = Baseband \Rightarrow No Frequency Multiplexing Broad = Broadband => Frequency multiplexing The number after Base, if present, indicates the maximum distance. The letters and numbers after the dash indicate the media type.

When/why did the CAT designations emerge for Ethernet cables? Why do CAT 3, 4, 5, etc., not follow the Ethernet naming standard shown here?

CAT is a physical layer specification. Ethernet is the data link layer.

- □ What is the most common standard? *10BASE-T*, *100BASE-TX*, *1000BASE-T*
 - Do we need to remember the details of each standard, such as what medium they use?

You need to know how to read the names in blue and how many wires that imply.

Ethernet Standards

- **10BASE5**: 10 Mb/s over coaxial cable (ThickWire)
- 10BROAD36: 10 Mb/s over broadband cable, 3600 m max segments
- 1BASE5: 1 Mb/s over two pairs of UTP
- 10BASE2: 10 Mb/s over thin RG58 coaxial cable (ThinWire), 185 m max segments
- □ 10BASE-T: 10 Mb/s over two pairs of UTP
- □ 100BASE-T4: 100 Mb/s over four pairs of CAT-3, 4, 5 UTP
- 100BASE-TX: 100 Mb/s over two pairs of CAT-5 UTP or STP
- □ 1000BASE-T: 1 Gbps (Gigabit Ethernet)
- **10GBASE-T**: 10 Gbps
- **□ 40GBASE-T**: 40 Gbps

Washington University in St. Louis

http://www.cse.wustl.edu/~jain/cse473-24/

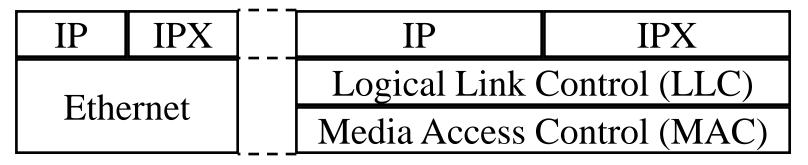
©2024 Raj Jain

Student Questions

What exactly does the third part of the naming mean?

Physical media or distance

Ethernet vs. IEEE 802.3



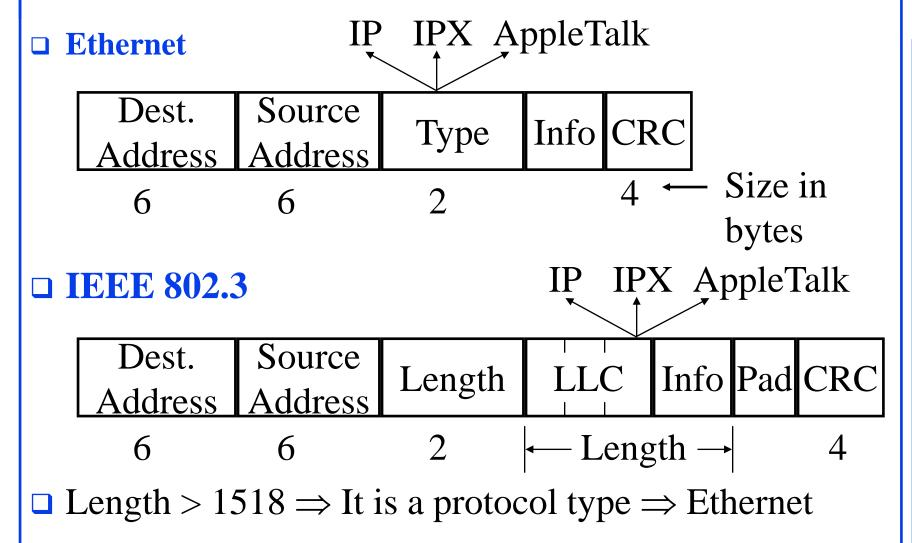
- In 802.3, datalink was divided into two sublayers: LLC and MAC
- □ LLC provides protocol multiplexing. MAC does not.
- MAC does not need a protocol-type field.

Student Questions

What is a sublayer? Are these two different forms of an Ethernet frame?

Sublayers are layers inside a layer. They are not optional. All 802.3 frames have MAC and LLC. Original Ethernet frames do not have LLC.

Ethernet and 802.3 Frame Formats



Student Questions

□ Can you re-explain the significance of the value 1518?

1518 bytes is the maximum length of Ethernet frames. Eighteen bytes of the header plus 1500 byte payload.

□ Does layer-2 protocol correspond to the movement of frames in wires, and whenever we send a frame into the wire, do we need to use a layer-2 protocol?

Yes, Yes. Layer 2 is the "Media Access Control" layer. The wire is the media.

- ☐ What are IPX and AppleTalk?
- Layer 3 protocols that are not IP.
- \square What is contained in the info field? Info = payload = Layer 3 PDU
- ☐ Why do we need padding for IEEE 802.3 *CRC works only if the whole frame is a multiple of 4 bytes.*
- ☐ Which format is currently in use? *All devices implement both.*
- ☐ Where does 1518 come from?
- 1518 was the maximum Ethernet frame size.
- ☐ What is meant by protocol multiplexing? *Allows multiple higher-layer protocols to use this protocol.*

Washington University in St. Louis

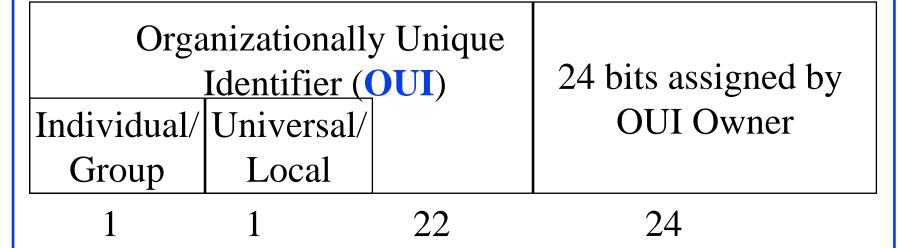
http://www.cse.wustl.edu/~jain/cse473-24/

IEEE 802 Address Format

□ 48-bit:1000 0000 : 0000 0001 : 0100 0011

: 0000 0000 : 1000 0000 : 0000 1100

= 80:01:43:00:80:0C



- Multicast = "To all bridges on this LAN"
- Broadcast = "To all stations" = 111111....111 = FF:FF:FF:FF:FF

Student Questions

☐ So, each host has its own MAC address, and it does not change wherever the host is, but its IP address reflects the host's local position, right?

Universal MAC address is universal. All IP addresses are locally assigned. They may not indicate "position."

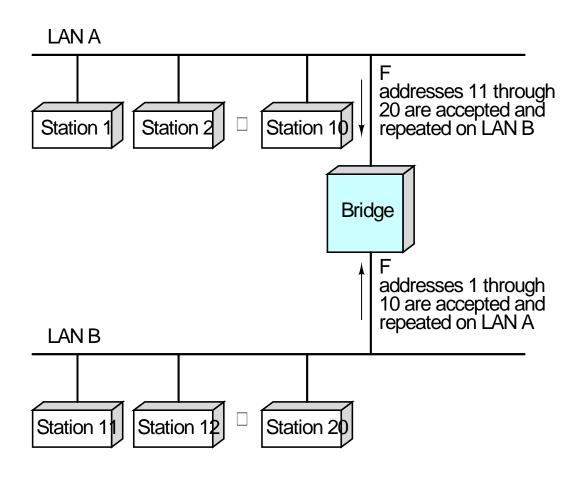
☐ What do the first two bits of the address stand for? How are they used?

First bit: 1=Group Second bit: 1=Local

Washington University in St. Louis

http://www.cse.wustl.edu/~jain/cse473-24/

Bridges



Student Questions

- □ Should we consider a bridge as a component internal to one individual LAN at a time? *Sure. As long as you define internal as transparent.*
- □ I have rewatched the video; I still don't know why these two LANS connected with the bridge, which conflicts with slide 41.

 Yes. Thanks for noticing the conflict. In this slide, the combination of LANA, Bridge, and LANB results in one "Extended LAN." The
- word "extended" is often omitted in practice. This picture shows one extended LAN, while Slide 41 shows how to connect two extended LANs using a router. In both figures, the word "extended" was omitted and is inferred from the context.
- What is the difference between a bridge and a switch?

They are synonymous. IEEE exclusive calls the Bridge. Industry exclusively calls the Switch.

Bridges are the same as link-layer switches? Yes.

http://www.cse.wustl.edu/~jain/cse473-24/

©2024 Raj Jain

Washington University in St. Louis

Bridge: Functions

- Monitor all frames on LAN A
- □ Pickup frames that are for stations on the other side
- Retransmit the frames on the other side
- Knows or learns about stations on various sides
 Learns by looking at source addresses ⇒ Self-learning
- Does not modify the content of the frames
 - \Rightarrow Transparent

May change headers.

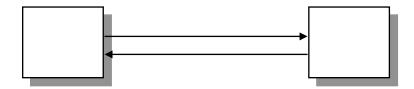
- Provides storage for frames to be forwarded
- □ Improves reliability (fewer nodes per LAN)
- ☐ Improves performance (more bandwidth per node)
- □ Security (Keeps different traffic from entering a LAN)
- May provide flow and congestion control (in Token Rings)

Student Questions

- ☐ How do switches do flow control?
- By giving the source a window or pause. Token rings, now dead, used sophisticated flow control. Ethernet does not. KISS principle.
- ☐ Do we need to remember the process by which switches become self-learning? *Yes*.

http://www.cse.wustl.edu/~jain/cse473-24/

Full-Duplex Ethernet



- ☐ Uses point-to-point links between TWO nodes
- □ Full-duplex bi-directional transmission ⇒ Transmit any time
- □ Standardized in IEEE 802.3-2018
- □ All vendors are shipping switch/bridge/NICs with full duplex
- □ No collisions \Rightarrow 50+ km on fiber.
- Between servers and switches or between switches
- □ CSMA/CD is no longer used (except in old 10/100 hubs)
- □ 1G Ethernet standard allows CSMA/CD but is not implemented.
- □ 10G and higher speed Ethernet standards do not allow CSMA/CD

Student Questions

□ What are the roles of a NIC?

The network interface card is either an Ethernet, WiFi, or BlueTooth interface. Some (e.g., Ethernet are visible. Others are invisible)

■ Do IoT devices utilize NICs? If so, are the hardware implementations different from those of a traditional computer?

Yes, all networked devices need NICs. They are generally lower-speed and have fewer optional features. Most CPU chips nowadays have built-in NICs.

☐ Is it possible to link three or more user nodes mutually?

You could clamp up to 1024 hosts on a single bus. But we no longer use that.

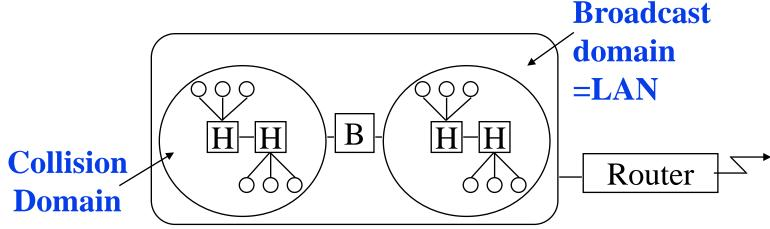
- ☐ What do you mean by no collisions? *No CSMA/CD*.
- ☐ Do you think Ethernet could be more efficient, albeit more trouble to manage, if it used CSMA/CD? Why or why not?

The full duplex is a bit costlier but more reliable.

☐ What does "All vendors are shipping switch/bridge/NICs with full duplex" mean? *Nowadays, all interfaces are full-duplex.*

Interconnection Devices

- Repeater: PHY device that restores data and collision signals $Repeater = Digital \ Amplifier$ \Rightarrow \Box
- □ Hub: Multiport repeater + fault detection, notification, and signal broadcast □ □
- **Bridge:** Datalink layer device connecting two or more collision domains
- Router: Network layer device (does not propagate MAC multicasts)



Washington University in St. Louis

http://www.cse.wustl.edu/~jain/cse473-24/

©2024 Raj Jain

Student Questions

□ Could you explain what a hub and repeater do again?

Hub: Multiport Repeater + Fault detection. Every incoming bit is broadcast to all ports.

☐ Can you again explain what a collision domain means, and in what case is a bridge needed?

Two nodes in one collision domain cannot speak simultaneously. Two nodes in different collision domains can speak simultaneously.

☐ If multiple bridges connect more than 2 Ethernets in a system, how can a bridge know to forward it to the next bridge to reach further away Ethernets?

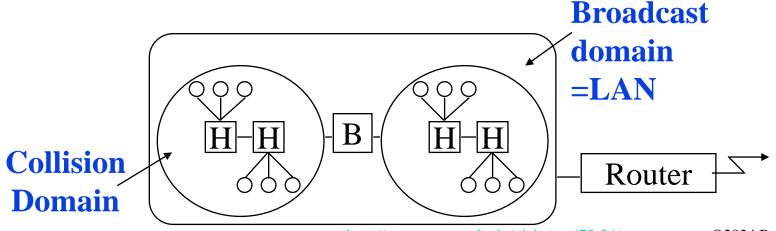
A "Spanning Tree" protocol is used to select one bridge when there are multiple bridges. Other bridges are put into standby mode.

- ☐ Are hubs and bridges on the same layer? *Hub is a physical layer device. The bridge is a data link layer device.*
 - Is it correct to say, "collision domain may not always collide"?

Two nodes in a collision domain may collide. "May" includes "May not."

Interconnection Devices

- Repeater: PHY device that restores data and collision signals $Repeater = Digital \ Amplifier$ \Rightarrow \Box
- Hub: Multiport repeater + fault detection, notification, and signal broadcast ——
- Bridge: Datalink layer device connecting two or more collision domains
- Router: Network layer device (does not propagate MAC multicasts)



Washington University in St. Louis

http://www.cse.wustl.edu/~jain/cse473-24/

©2024 Raj Jain

Student Questions

☐ We have discussed devices that work both as a bridge and a router. Does that mean its collision domain would be the same as the broadcast domain?

A box may have two functions inside. Each function will have its own domain.

Address Resolution Protocol

- □ Problem: Given an IP address, find the MAC address
- Solution: Address Resolution Protocol (**ARP**)
- □ The host broadcasts a request (Dest MAC=FFFFFFFF): "What is the MAC address of 127.123.115.08?"
- □ The host, whose IP address is 127.123.115.08, replies back: "The MAC address for 127.123.115.08 is 8A:5F:3C:23:45:56₁₆"
- Nodes cache the MAC-IP mapping in an "ARP table." You can list the ARP table using the "arp —a" command
- □ Frame Format: Hardware (HW): 0x0001 = Ethernet,
 - \rightarrow Protocol (Prot): 0x0800 = IP,
 - > Operation: 1 = Request, 2=Response

	HW Type	Prot Type	HW Addr Length	Prot Addr Length	Oper- ation	Sender HW Addr	Sender Prot Addr	Target HW Addr	Target Prot Addr
ľ	16b	16b	8b	8b	16b	48b	32b	48b	32b
Washington University in St. Louis					http://ww	http://www.cse.wustl.edu/~jain/cse473-24/			

Student Questions

☐ In the ARP header, what are the protocol addresses?

IP, IPX, and other L3 protocols can use ARP. Protocol type and protocol address are L3 type and L3 address.

☐ Why is the ARP query sent within the broadcast frame?

Since we don't know who can answer.

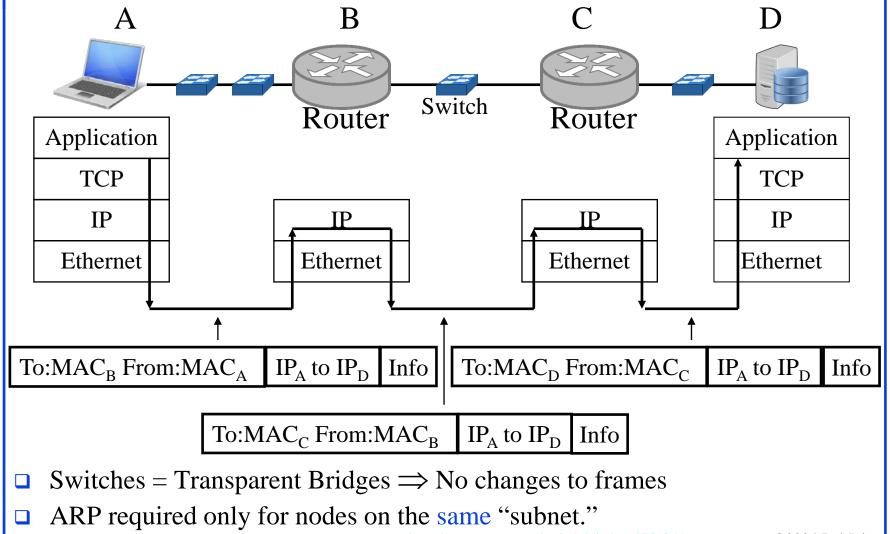
Do we have ARP before every TCP packet in Wireshark?

No. You ARP once and remember the answer until you get errors.

☐ The video starts to be very unstable from this slide. Is it only on my computer?

Maybe.

IP over Multiple Hops



Student Questions

☐ Can you walk through the ARP messages when a host sends another host in a different subnet with multiple hops?

If A wants to send an IP datagram to C, it uses the routing table and finds that the shortest path is through B.

A knows B is on the same subnet by looking at the subnet part of B's IP address. Subnet=LAN. The IP layer in A gives the datagram to the MAC layer. The MAC layer needs the MAC address of B to send it using the LAN. It looks up that address in its ARP table. If it is not found, it broadcasts an ARP request. After it receives a response, it stores it in its ARP table and sends the MAC frame to B. ARP is used only for nodes on the same subnet. Subnet=LAN.

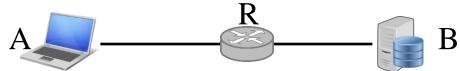
- ☐ Why is there a quote around the subnet? *For emphasis. Like blue/bold.*
- ☐ Do switches change Ethernet layer information?

No. Switches are generally transparent. But, VLAN switches do add/remove VLAN fields.

Lab 6: Ethernet and ARP

[32 points] Download the Wireshark traces from http://gaia.cs.umass.edu/wireshark-labs/wireshark-traces.zip

Open ethernet--ethereal-trace-1 in Wireshark. Select View → Expand All. This trace shows an HTTP exchange between end host A and Server B via Router R, as shown below:



- 1. Examine HTTP request Frame 10. Answer the following questions.
 - A. What is the 48-bit Ethernet source address? To whom does it belong: A, B, or R?
 - B. What is the 48-bit Ethernet destination address? To whom does it belong: A, B, or R?
 - C. What is the hexadecimal value for the two-byte Frame type field? What upper layer protocol does this correspond to?

Lab 6 (Cont)

- D. How many bytes from the start of the Ethernet frame does the ASCII "G" in "GET" appear in the Ethernet frame? How many bytes are used up in the Ethernet header, IP header, and TCP header before this first byte of the HTTP message?
- 2. Examine the HTTP OK response. (Frame 12 ... 16).
 - A.What is the Ethernet source address? To whom does it belong: A, B, or R?
 - B. What is the destination address in the Ethernet frame? To whom does it belong: A, B, or R?
 - C. What is the hexadecimal value for the two-byte Frame type field? What upper layer protocol does this correspond to?
 - D.How many bytes from the start of the Ethernet frame does the ASCII "O" in "OK" appear in the Ethernet frame? How many bytes are used up in the Ethernet header, IP header, and TCP header before the first byte of the HTTP message?

Lab 6 (Cont)

- 3. Examine Frame 1. This is an ARP request.
 - A. What are the hexadecimal values for the source and destination addresses in the Ethernet frame containing the ARP request message?
 - B. What is the hexadecimal value for the two-byte Frame type field? What upper layer protocol does this correspond to?
 - c. How many bytes from the very beginning of the Ethernet frame does the ARP opcode field begin?
 - D. What is the value of the opcode field within the ARP payload?
 - E. What is the IP address of the sender?
 - F. What are the target MAC and IP addresses in the ARP "question"?

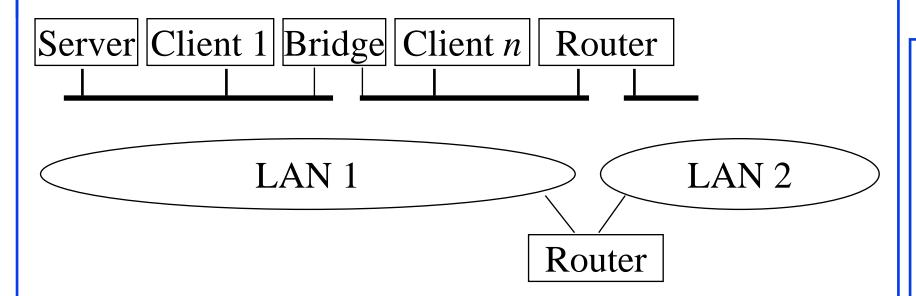
Lab 6 (Cont)

4. Examine Frame 2. This is the ARP response.

- A. What are the hexadecimal values for the source and destination addresses in the Ethernet frame containing the ARP response message?
- B. What is the hexadecimal value for the two-byte Frame type field? What upper layer protocol does this correspond to?
- c. How many bytes from the very beginning of the Ethernet frame does the ARP opcode field begin?
- D. What is the value of the opcode field within the ARP payload?
- E. What is the IP address of the sender?
- F. What is the target MAC and IP addresses in the ARP "answer"?

For all questions of this lab, please provide numerical answers only. There is no need to add screen captures.

What is a LAN?



- □ LAN = Single broadcast domain = Subnet
- No routing between members of a LAN
- Routing required between LANs

Student Questions

☐ Can you talk about WAN and its relation to LAN

LAN is one trusted environment.

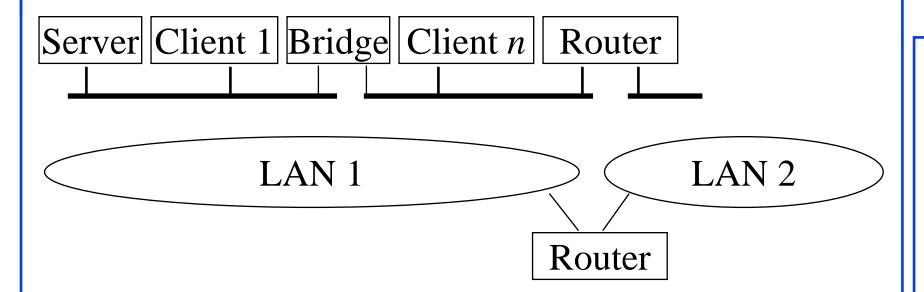
WAN consists of multiple LANs

=> Multiple trusted environments.

It would be best to have a router connecting different trust environments. You can use a bridge to connect multiple components of a single trust environment.

Generally, each single-family home = LAN. You do not need a router to communicate inside a single home; you can use bridges if necessary. For example, different sections of a large home can be connected via bridges. Other homes are separate LANs. You will need a router to communicate with nodes out of your LAN.

What is a LAN?



- □ LAN = **Single broadcast domain** = Subnet
- No routing between members of a LAN
- Routing required between LANs

Student Questions

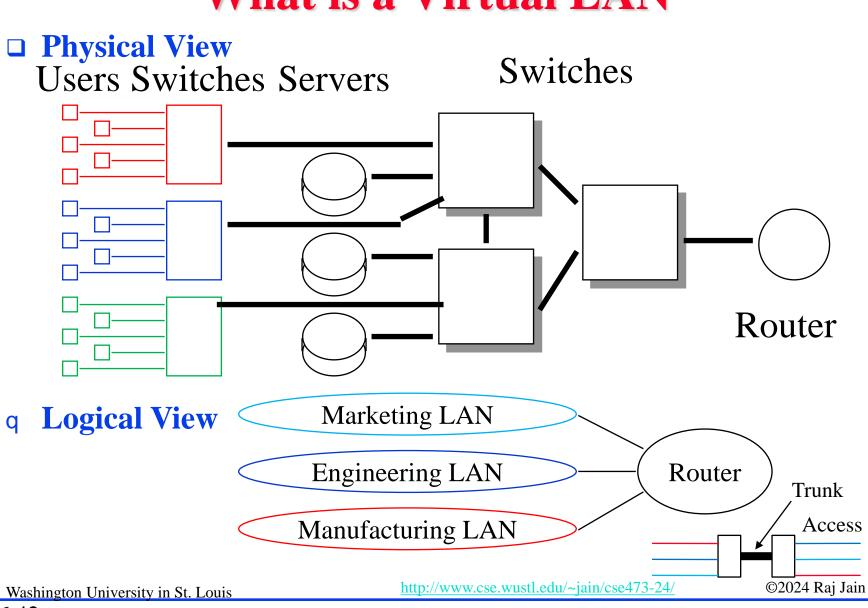
☐ What does saying "no routing is required between members in a LAN" mean? Is it because the addresses of LAN members are known to each other?

LAN members communicate using the LAN layer. They don't need a router.

Washington University in St. Louis

http://www.cse.wustl.edu/~jain/cse473-24/

What is a Virtual LAN



Student Questions

☐ Given two computers with identical network address *masks* (e.g., 192.168.1.0/24) but different VLANs with an access port link, do we need a router to communicate across the VLANs? If the link is in access mode, I think we can ping across machines.

Each VLAN has a different address mask. Each VLAN is a different subnet.

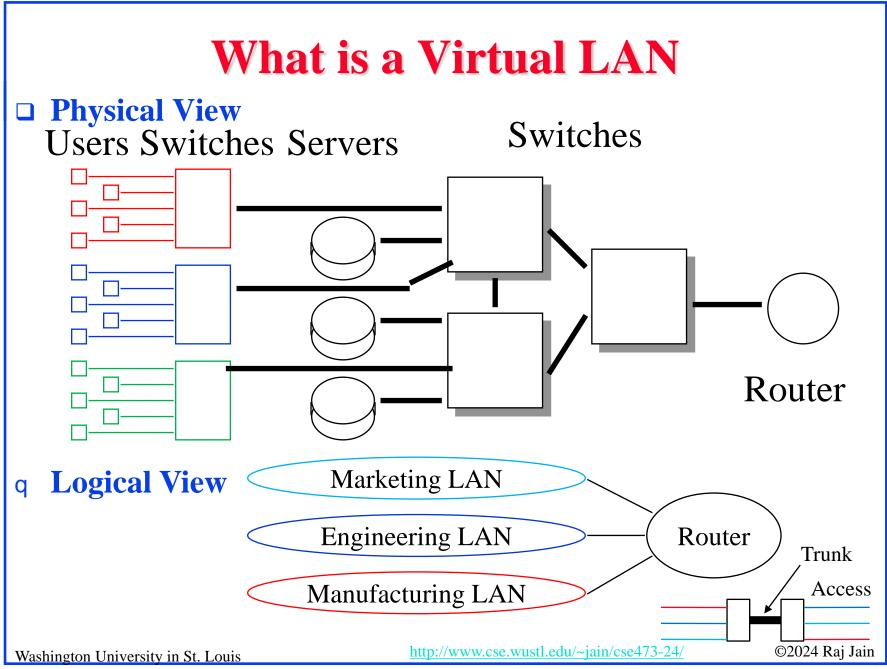
■ While reading more about VLAN, I came across a trunk port/access port. Could you discuss how these are used for inter-VLAN communication?

The advanced topic for CSE 574S:

Ref: https://www.educba.com/trunk-port-vs-access-port/

- ☐ Why do we want to isolate VLANs? *The organization using a VLAN wants its privacy.*
- What is the difference between a physical and a virtual LAN, and is there any difference in their structure? If so, what advantages and disadvantages do both have with each other?

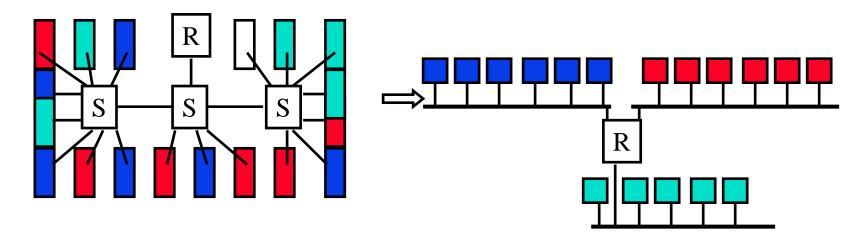
VLANs allow a single network infrastructure to be used by many departments.



Student Questions

☐ What is the purpose of virtual LAN? *See above.*

Virtual LAN



- □ Virtual LAN = Broadcasts and multicasts go only to the nodes in the virtual LAN
- □ The network manager defines LAN membership⇒ Virtual

Student Questions

On the virtual LAN slide, you had three different departments. Would contact with an onsite mail server become more complicated?

No. IP can go over many LANs (and VLANs.)

■ When broadcasting to a VLAN, do all messages get broadcast to the entire network, and is the packet selectively sent only at the last link?

All switches may hear all traffic. Intermediate switches know if there are any nodes for a VLAN on one of its ports.

Washington University in St. Louis

http://www.cse.wustl.edu/~jain/cse473-24/

Types of Virtual LANs

- □ Layer-1 VLAN = Group of Physical ports
- □ Layer-2 VLAN = Group of MAC addresses
- □ Layer-3 VLAN = IP subnet

Switch	VLAN		
Port	1	2	
A1			
A2			
A3			
B1			
B2			

VLAN1 VLAN2

A1B234565600	21B234565600
D34578923434	634578923434
1345678903333	8345678903333
3438473450555	9438473450555
4387434304343	5387434304343
4780357056135	6780357056135
4153953470641	9153953470641
3473436374133	0473436374133
3403847333412	8403847333412
3483434343143	8483434343143
4343134134234	0343134134234

VLAN1

23.45.6

VLAN2

©2024 Raj Jain

IPX

Student Questions

☐ How are the three VLAN layers related?

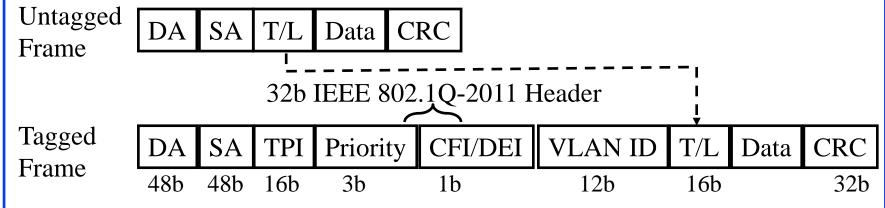
These are three types of VLANs, not layers of VLANs. You generally use only one type of VLAN.

Washington University in St. Louis

http://www.cse.wustl.edu/~jain/cse473-24/

IEEE 802.1Q-2011 Tag

- **□** Tag Protocol Identifier (TPI)
- □ **Priority Code Point (PCP)**: 3 bits = 8 priorities 0..7 (High)
- □ Canonical Format Indicator (CFI): $0 \Rightarrow$ Standard Ethernet, $1 \Rightarrow$ IBM Token Ring format (non-canonical or non-standard)
- □ CFI is now replaced by Drop Eligibility Indicator (DEI)
- □ VLAN Identifier (12 bits \Rightarrow 4095 VLANs)
- Switches forward based on MAC address + VLAN ID Unknown addresses are flooded.



Ref: Canonical vs. MSB Addresses, http://support.lexmark.com/index?page=content&id=HO1299&locale=en&userlocale=EN_US

Ref: G. Santana, "Data Center Virtualization Fundamentals," Cisco Press, 2014, ISBN:1587143240

Washington University in St. Louis http://www.cse.wustl.edu/~jain/cse473-24/

©2024 Raj Jain

Student Questions

- □ Why are VLAN IDs needed in the link layer if the subnet mask in the network layer takes care of that? Ethernet switches do not speak IP. The subnet mask is an IP/IETF concept. VLAN is an Ethernet/IEEE concept. There are many types of VLANs. L3 VLANs (based on subnet mask) are one of them. There are others.
- Do switches add these tags?

Yes.

There is a lot of detail here. Are we required to know everything here?

Yes.



Switched Local Area Networks: Review

- 1. IEEE 802.3 uses a truncated binary exponential backoff.
- 2. Ethernet uses 48-bit addresses, of which the first bit is the unicast/multicast, 2nd bit is universal/local, and 22-bits are OUI (Organizationally unique identifier).
- 3. Ethernet bridges are transparent and self-learning, using source addresses in the frame.
- 4. Bridges are layer-2 devices, while routers are layer-3 devices and do not forward layer-2 broadcasts.
- 5. Address Resolution Protocol (ARP) is used to find the MAC address for a given IP address and vice versa.
- 6. The IEEE 802.1Q tag in Ethernet frames allows a LAN to be divided into multiple VLANs. Broadcasts are limited to each VLAN; you need a router to go from one VLAN to another.

Student Questions

□ Is the OUI 22 bits or 24 bits?

The first two bits are unicast/multicast and Global/Local. So, the next 22 bits indicate the "Organization."

☐ Are there ways that the link layer has been built to incorporate machine learning? If so, do you foresee machine learning being used in this layer in the future?

I am not aware of ML in the Link layer.

Ref: Section 6.4, Review Questions R9-R16

Washington University in St. Louis



Multiprotocol Label Switching

Connection-oriented IP: Paths set up in advance

Borrowed from the Telephone networks

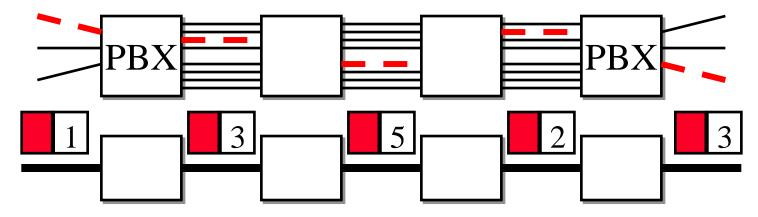
- Multiprotocol Label Switching (MPLS)
- Label Switching Example
- MPLS Forwarding Tables
- MPLS versus IP Paths
- MPLS Label Format

Student Questions

☐ Which protocols are most commonly used for MPLS?

All telecoms use MPLS

Multiprotocol Label Switching (MPLS)



- Allows virtual circuits in IP Networks (May 1996)
- Each packet has a virtual circuit ID called 'label.'
- Label determines the packet's queuing and forwarding
- □ Circuits are called Label-Switched Paths (LSPs)
- □ LSPs have to be set up before use
- Label-switching routers (LSRs) allows traffic engineering

http://www.cse.wustl.edu/~jain/cse473-24/

©2024 Raj Jain

Student Questions

☐ How are labels and SDN used in conjunction? As for load-balancing, would an LSR automatically start using some backup routes if an ICMP quench message came?

OpenFlow has been extended to include MPLS labels. The tables indicate what to do for each label.

☐ Does MLPS reroute possibly cause troubles in the IP routing path calculation?

No. LSRs are designed for this.

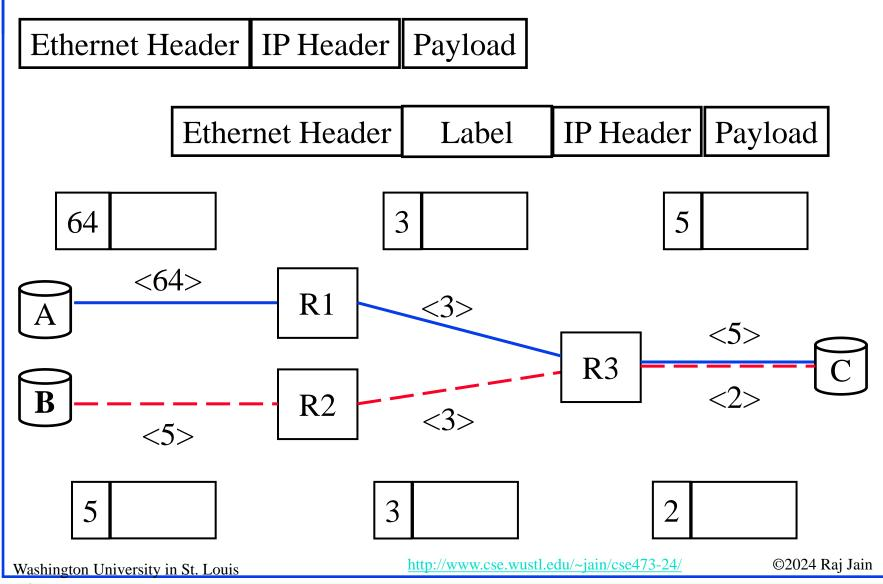
☐ What is the main reason for having MPLS?

Telecoms need to guarantee the quality of service. They can not charge for the best-effort service. MPLS allows them to do that on the Internet.

☐ Do most routers support it?

It would be best if you had special routers — LSRs.

Label Switching Example



Student Questions

- Do the Ethernet Q or MPLS tags use up some of the 1500B used for the L3 payload? *Yes, they do*.
- What is meant by virtual circuits? *VC was defined in the previous slide.*
 - The ports on the slide you referred to are all physical ports on the router, correct?
- How big are the tables for each port on a router typically?

Varies with the size of the routers. You may have several thousand VCs on a port.

- ☐ Is layer 2.5 between routers also? Between special routers LSRs.
- Are labels attached at the source and removed when switching?

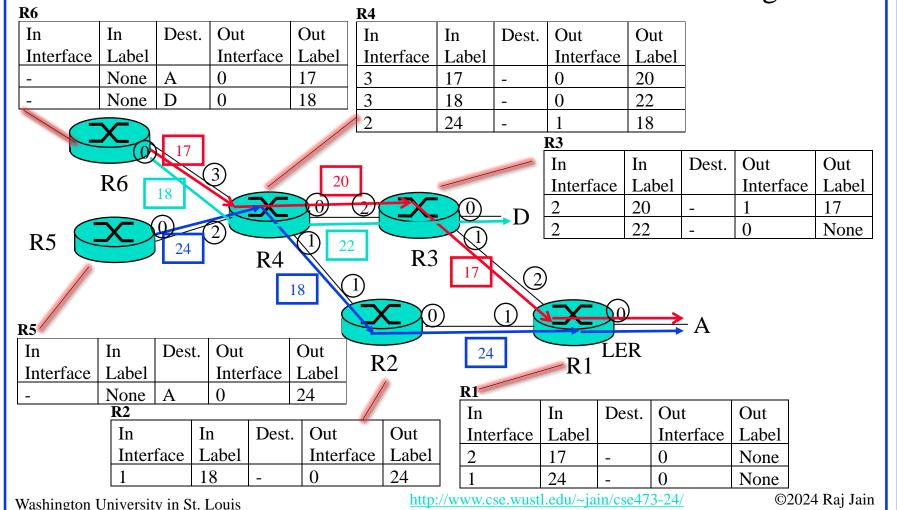
Attached is the first node that understands MPLS. Replaced when switching. Removed at the last MPLS node.

- Can we attach multiple labels to one packet? *Yes. That's an extension.*
- What is the relationship between label and address?

The first LSR looks up the address and attaches a label.

MPLS Forwarding Tables

□ Interface numbers are in circles. Label IDs are in rectangles.



Student Questions Why aren't both of R6's outgoing labels the

□ Why aren't both of R6's outgoing labels the same since they are both going from R4 to R3 on the same outgoing interface of R4?

This is the difference between IP address-based routing vs. MPLS label-based routing. A Label indicates a path. An address indicates a destination. Green and red are different paths, although they share several intermediate points.

☐ Why don't we pass the destination address across different tables?

MPLS frames are forwarded by looking at MPLS labels. The address is not required if the label-switched path (LSP) has been set up. To set up the LSP, you need the address and routing table.

☐ How is the label assigned?

By row numbers in the MPLS table.

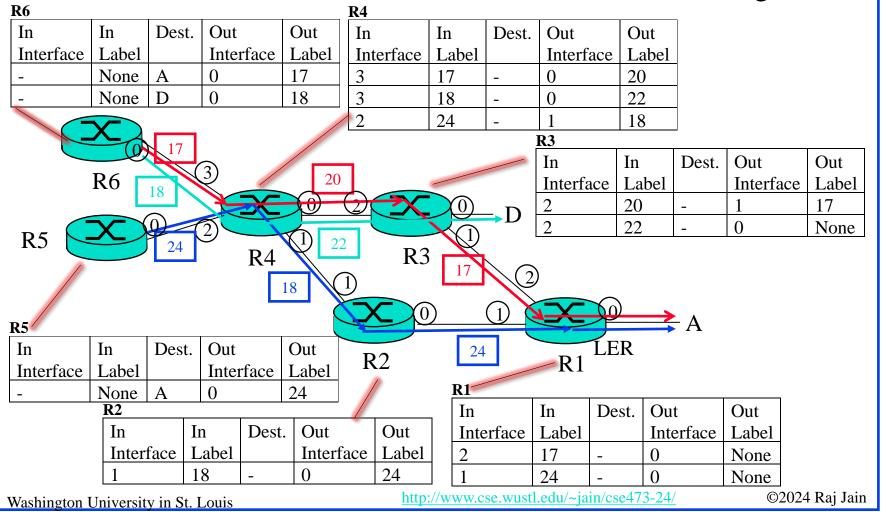
- ☐ Does the destination have a table?

 Not for incoming packets. Maybe for packets going back.
- ☐ Is the router LER that lists destinations in the table? For example, R6.

All routers at the edge are LERs. Edge is defined where the next/previous node does not understand MPLS.

MPLS Forwarding Tables

□ Interface numbers are in circles. Label IDs are in rectangles.



Student Questions

- ☐ What does the interface number represent? *Interface = Router port.*
- How are the terms "interfaces" and "ports" related in MPLS?

Interface = *Router port*.

- Does the number of ports equal the number of interfaces? *Yes*.
- Are MPLS forwarding tables updated with new routes whenever a host sends traffic to a new IP address?

A new VC is set up every time a host sends traffic to a new host, just like phone calls.

☐ What would happen if there is congestion or failure on the red path to A? Would it be considered the blue path at R4?

No. Congestion cannot happen to MPLS traffic. All resources are reserved in advance.

☐ Can you explain the MPLS forwarding table one more time?

Sure.

☐ What would happen if the interface and label do not match any table entry?

The packet would be dropped. All labels are set up in advance.

Notes

□ Error in the Book:

- > The tables are per interface, not per router.
- > For compatibility, we have kept the table per router but added the input interface column.
- > The book lists no input interface in the table.
- > The same label #s can be used in different interfaces of the same router. For example, See Router R3 in the "Label Switching Example" slide.
- > The textbook notation will not allow this possibility.
- □ Only one direction of circuits is shown for clarity.
 - > There is an equal number of reverse circuits that have their own labels unrelated to forward labels.
- Out Label=None ⇒ MPLS Tag is removed.
 In Label=None ⇒ Packet arrives with no MPLS tag.

- □ Why are the tables of MPLS per interface, not per router? MPLS tables are used only to forward the frame from one interface to another interface inside the same router. And the label is changed so the next router can do the same.
- □ Does each interface on the same router maintain an identical table? The tables on each interface are different. In the book, only one MPLS table is used per router, so we added the input interface column to show the rows used. If per-interface tables were kept, that column would not be required, and all rows would refer to the same interface.

MPLS Label Switched Paths (LSPs)

- □ Label-switched paths (LSPs) are set up before use.
 - ⇒ Connection-oriented
- During setup, each router tells the previous router what label it should put on the frames of that LSP.
- ☐ The label is an index in the MPLS forwarding table.
- □ Indexing in an MPLS table is much faster than searching in IP tables.
- □ Although speed was one reason for using MPLS, the main reason is that the bandwidth can be reserved along the path.
- Labels are local. Different routers may use the same label ID for different LSPs.
- □ The label ID changes along various links of the same LSP.
- □ Label IDs are 20-bit long \Rightarrow 2²⁰-1 Labels. Labels 0-15 are reserved.

Student Questions

- What is meant by bandwidth being reserved? The sum of the traffic cannot exceed the capacity of airlines.
- Can the paths be altered later? Or are they permanently set? The paths can be deleted and reset from the beginning.
- Would change one path later potentially conflict with other paths?

No. All new paths have to honor previous reservations.

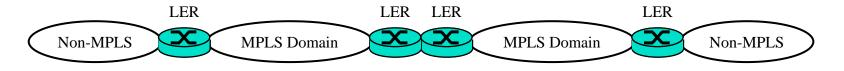
□ Why are labels 0-15 reserved?

For internal use.

Would it be correct to say that each LSP has its own independent label ID set?

No. Labels of two LSPs coming on the same wire cannot be identical, so they are not independent.

Label Edge Routers (LERs)



- Routers connected to non-MPLS routers or nodes or routers of other MPLS domains are called Label Edge Routers (LERs)
- LERs add labels to frames from non-MPLS nodes or remove their labels if forwarding to non-MPLS nodes or other domains.
- □ The labels added by LERs may be based on destination address and other considerations, such as source address, QoS, etc.
- □ Other LSRs forward based solely on the label and the frame's incoming interface. They **do not** look at the destination address field.

Student Questions

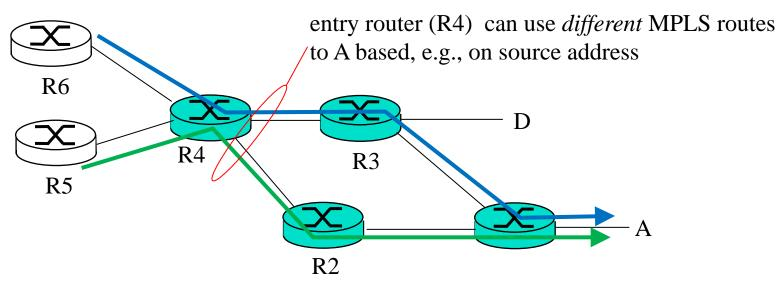
Is MPLS used instead of other routing protocols we discussed within MPLS domains? Or does it use a mix?

Other routing protocols may be used to determine the MPLS path.

Does domain manager mean the MPLS domain?

Yes. MPLS domains may represent different phone companies.

MPLS versus IP Paths



- **IP Routing:** Path determined by destination address alone
- MPLS Routing: Path can be based on source and destination address, flow type, ...
 - > **Fast reroute**: Precompute backup routes in case of link failure



IP-only router



MPLS and IP router

Student Questions

☐ In the exam context, can we assume it's an "MPLS and IP" router if not specified?

Yes. Every router is always an MPLS and IP router. IP routing is required to set up MPLS paths.

☐ Why is it beneficial to base routing on more than the destination address?

Guaranteed quality of service

What advantages do interior routing protocols have on MPLS, then?

MPLS provides guaranteed QoS.

☐ Why isn't this used instead of other routing protocols if it has these additional features?

It is extensively used in telecom networks.

☐ If LSPs have to be set up beforehand, do the backup routes for fast rerouting also need to be preordained?

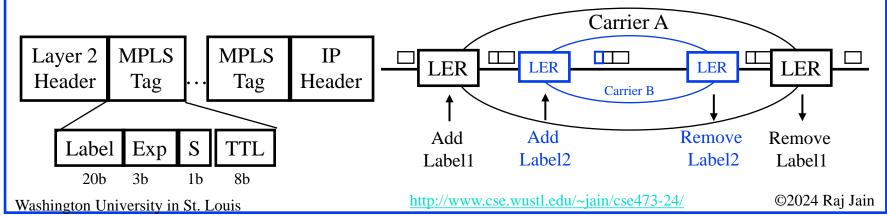
Yes, if required.

MPLS Label Format

- □ MPLS label is inserted after the layer-2 header but before the layer-3 header ⇒ MPLS is Layer-2.5
 - > 20-bit label
 - > 3-bit Experimental: Class of Service
 - > 1-bit end-of-stack. A packet may have a stack of labels to allow carrier nesting.
- □ TTL field is decremented for all forwarded packets.

 When adding a label, the TTL field from the IP header is copied to the MPLS tag.

 When removing a label, the TTL field from the MPLS tag is copied to the IP Header.
- MPLS Signaling:
 - > OSPF has been extended to help prepare label tables
 - > There are several other "Label Distribution Protocols"



Student Questions

□ So, VPNs are a form of overlay network?

In a sense, yes. However, most people do not call it that.

We generally use overlay in L3 rather than L2.

- ☐ What is a class of service? Service quality – lower delay, higher throughput, etc.
- ☐ Is it correct that LSRs only change the label but do not add or remove them?

All routers that understand MPLS are LSRs. The LSRs at the edge add/remove labels. Those not at the edge only replace them.

☐ Why must we keep the TTL field in the IP header after removing the label?

To keep track of how many hops the packet has traveled.

How is TTL decremented when the packet is forwarded between LSRs within an MPLS domain (since only the LERs decrement when they forward)?

All LSRs decrement the TTL field. LERs copy the IP TTL field to the MPLS TTL field.



MPLS: Review

- 1. Multiprotocol Label Switching (MPLS) allows virtual circuits called "Label Switched Paths (LSPs)" in IP
- 2. Each packet has a Layer 2.5 MPLS tag, which includes a 20-bit label ID
- 3. Label-switching routers (LSRs) forward based on the input interface and the label
- 4. The label table is prepared using a "Label Distribution Protocol." OSPF is one example of a LDP.
- 5. MPLS tags can be stacked to allow network nesting

Student Questions

- You mentioned an OSPF extension for distributing labels. Is there such an extension for ICMP? *No*.
- Why do you need access routers and border routers?

Border routers have to deal with routing to the world. Access routers send everything out on one link.

☐ Is there a limit on how many MPLS tags can be stacked?

No.

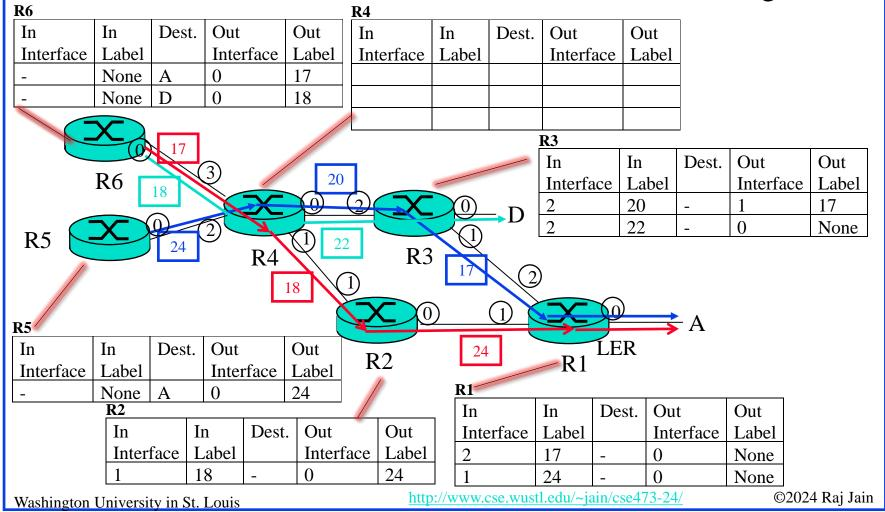
Ref: Section 6.5

Homework 6C: MPLS

□ [6 points] Consider the MPLS network in the "MPLS Forwarding Tables" slide. Suppose we want to perform traffic engineering so that packets from R6 destined for A are switched to A via R6-R4-R2-R1 and packets from R5 destined for A are switched via R5-R4-R3-R1. Show the updated MPLS table in R4 that would make this possible. For simplicity, use the same label values as shown currently. Only LSP paths change, and the table at Router R4.

Homework 6C (Cont)

□ Interface numbers are in circles. Label IDs are in rectangles.



Homework 6D: MPLS

□ [28 points] The next figure shows the flows on an MPLS network with the reverse direction flows. Using the Labels shown, fill in all the tables.

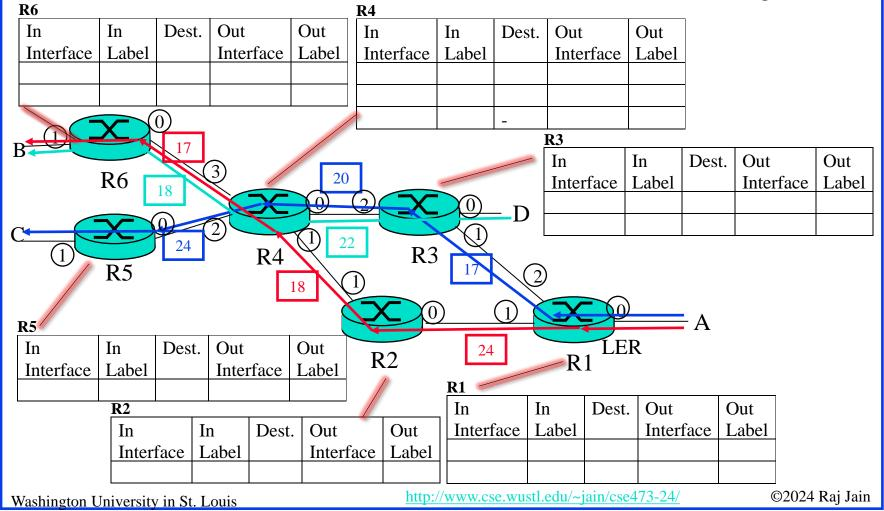
Student Questions

Washington University in St. Louis


http://www.cse.wustl.edu/~jain/cse473-24/

Homework 6D (Cont)

☐ Interface numbers are in circles. Label IDs are in rectangles.



Google's Data Center



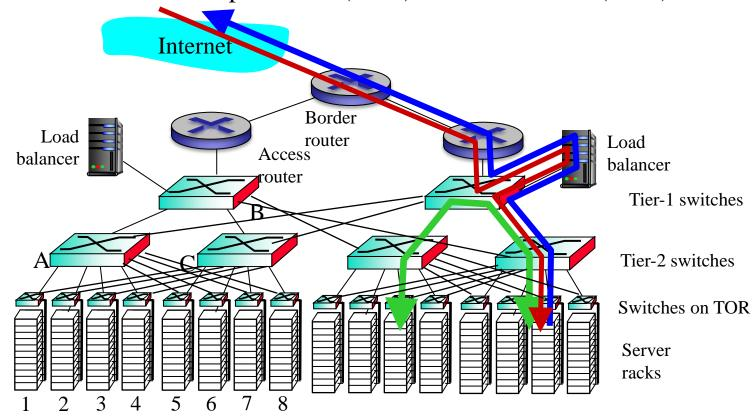
Student Questions

 $Source: \underline{http://webodysseum.com/technologyscience/visit-the-googles-data-centers/}$

Washington University in St. Louis http://www.cse.wustl.edu/~jain/cse473-24/

Data Center Networks Topology

- □ 3-Tier Architecture: Server switches, Aggregation, Core
- □ Middleboxes: Load balancer, Firewall, Intrusion detection, ...
- Rich Interconnection between switches
- Server switches on "top of rack" (TOR) or "end of rack" (EOR)



Ref: Section 6.6

Washington University in St. Louis

http://www.cse.wustl.edu/~jain/cse473-24/

©2024 Raj Jain

Student Questions

Is TOR the bottom tier, aggregation the middle tier, and core the upper tier?

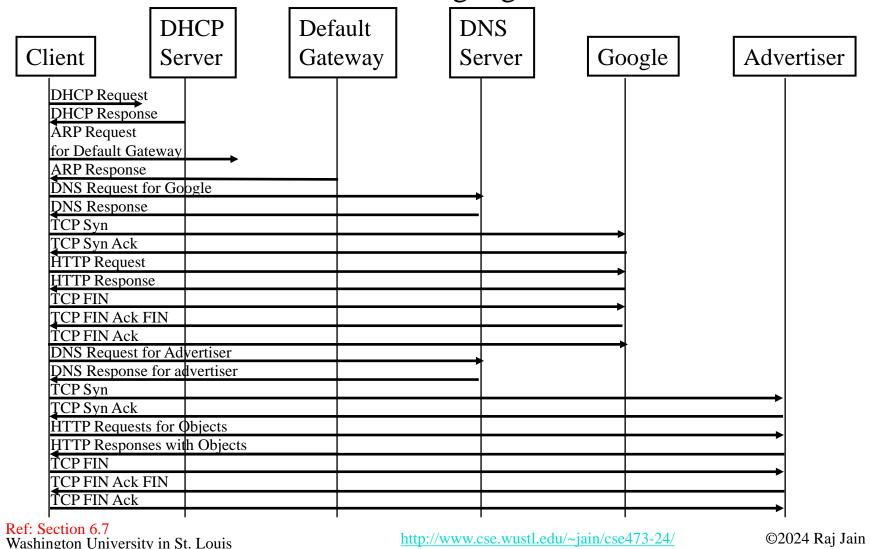
No. TOR is the position, not the tier.

Do load balancers only interface with Tier-1 switches, and if so, why?

Load balancers can be used anywhere. Here, they are shown to separate the traffic at entry.

Protocols: Complete Picture

Task: Connect and search in www.google.com



Summary



- 1. CRC uses mod-2 division using specially selected numbers
- 2. IEEE 802.3 uses a truncated binary exponential backoff.
- 3. Ethernet uses 48-bit universal addresses.
- 4. Ethernet bridges are transparent and self-learning
- 5. 802.1Q allows several virtual LANs inside a LAN.
- 6. Address Resolution Protocol (ARP) is used to find the MAC address for a given IP address and vice versa.
- 7. MPLS allows virtual circuits (LSPs) on IP networks.
- 8. Data centers use a multi-tier switching architecture with redundancy.

Student Questions

☐ In general, the routing layer builds the table. The link layer follows the routing table, builds switch tables, and sends the bits. The data layer monitors the status of bits. Is that right?

The routing layer builds the routing tables. The data link layer does not follow the routing table. It builds its switch tables using its observations and sends frames.

The physical layer codes bits into waveform on the media and detect malformed bits.

The data link layer checks the correctness of the frames using CRC.

The routing layer further checks the correctness of datagrams using their checksum.

Acronyms

□ ARP Address Resolution Protocol

□ ASCII American Standard Code for Information Exchange

□ CAT Category

CD Collision Detection

CRC Cyclic Redundancy Check

CSMA Carrier Sense Multiple Access

DA Destination Address

□ DEI Drop Eligibility Indicator

□ DHCP Dynamic Host Control Protocol

DNS Domain Name Server

□ DOCSIS Data over Cable Service Interface Specification

□ FDMA Frequency Division Multiple Access

HTTP Hypertext Transfer Protocol

□ ID Identifier

□ IEEE Institution of Electrical and Electronic Engineers

Student Questions

How do routers know when an address is CIDR vs. classed?

Routers do not need to know. CIDR vs. classed is issue at address allocation time. Now all allocations are CIDR. Before CIDR, all allocations were class-based. Now, CIDR.

Washington University in St. Louis

http://www.cse.wustl.edu/~jain/cse473-24/

Acronyms (Cont)

□ IP Internet Protocol

□ IPX Internetwork Packet Exchange

□ LAN Local Area Network

LDP Label Distribution Protocol

□ LLC Logical Link Control

■ LSP Label Switched Path

MAC Media Access Control

■ MAP Map

MPLS Multiprotocol Label Switching

■ MSB Most Significant Byte First

NIC
Network Interface Card

OSPF Open Shortest Path First

OUI Organizationally Unique Identifier

PBX Private Branch Exchange

□ PCP Priority Code Point

PHY Physical Layer

Student Questions

□ What is the purpose of OpenFlow, and why is it no longer used?

OpenFlow showed the world how to program networks. It turned out to be micromanagement, and so other protocols are used that are more granular.

http://www.cse.wustl.edu/~jain/cse473-24/

Acronyms (Cont)

□ SA Source Address

□ STP Shielded Twisted Pair

□ TCP Transmission Control Protocol

■ TDMA Time Division Multiple Access

□ TOR Top of the Rack

□ TPI Tag Protocol Identifier

■ TTL Time to live

TX Transmit

UTP Unshielded Twisted Pair

VLAN
Virtual Local Area Network

Student Questions

Washington University in St. Louis

http://www.cse.wustl.edu/~jain/cse473-24/

Scan This to Download These Slides





Raj Jain http://rajjain.com

http://www.cse.wustl.edu/~jain/cse473-24/i_6lan.htm

Washington University in St. Louis

http://www.cse.wustl.edu/~jain/cse473-24/

©2024 Raj Jain

Student Questions

When should iBGP be used instead of OSPF?

OSPF prepares a routeing table and distributes it. BGP is used to distribute externally learned info.

- □ Can you go over HW 4a and 4b?
- ☐ I want to see my former attempts for assignments.

I don't know how to allow that on Canvas.

□ Can you clarify whether a one-page cheat sheet can be front and back? I believe I came in with the wrong assumption last time.

You can use both the front and back sides of one 8.5" ×11" sheet.

Will this exam cover any mobile and wireless concepts?

No

Modulo 2 Arithmetic: More Examples

Addition:

1-bit 2-bit 3-bit
$$\frac{1}{0} + \frac{1}{0} + \frac{1}{0$$

Multiplication:

Student Questions

Washington University in St. Louis

http://www.cse.wustl.edu/~jain/cse473-24/

Modulo 2 Division: More Examples

Long Division:

Decimal Arithmetic

06←Remainder

Mod-2 Arithmetic

Student Questions

Washington University in St. Louis