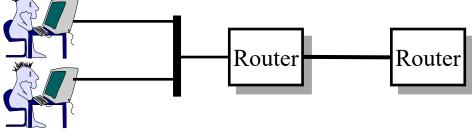
The Link Layer and LANs



Raj Jain

Washington University in Saint Louis Saint Louis, MO 63130 Jain@wustl.edu

Audio/Video recordings of this lecture are available on-line at:

http://www.cse.wustl.edu/~jain/cse473-23/

Washington University in St. Louis

http://www.cse.wustl.edu/~jain/cse473-23/

©2023 Raj Jain

Student Questions

This symbol precedes new questions added for the exam review session.



- 1. Datalink Services
- 2. Error Detection
- 3. Multiple Access
- 4. Bridging
- 5. MPLS

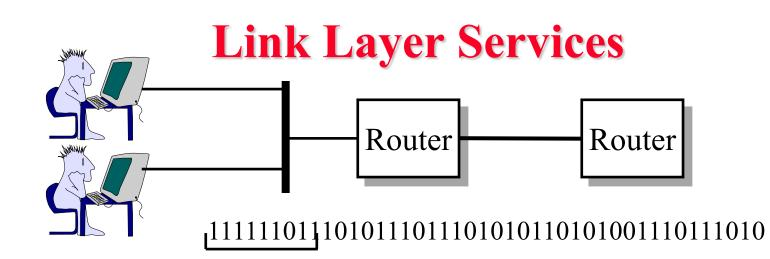
Note: This class lecture is based on Chapter 6 of the textbook (Kurose and Ross) and the figures provided by the authors.

Washington University in St. Louis

http://www.cse.wustl.edu/~jain/cse473-23/

©2023 Raj Jain

Student Questions

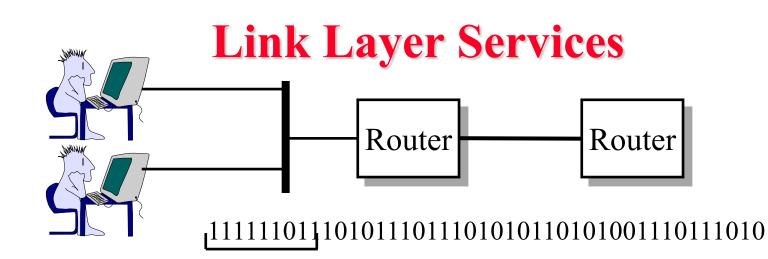


- $\Box Link = One hop$
- □ Framing: Bit patterns at begin/end of a frame
- Multiple Access: Multiple users sharing a wire
- Optional (On Lossy wireless links)
 - Flow Control
 - > Error Detection/Correction
 - > Reliable Delivery
- Duplex Operation

Washington University in St. Louis

Student Questions

What's the frame beginning pattern? Will the pattern change, or is the pattern ensured?
Patterns are fixed but may be different for different speeds.
Where does the MAC protocol fit under the link layer's services? Is this used to provide multiple access to users on one wire?
It is the key part of the data link layer. Yes, it provides multiple access.



- $\Box \quad Link = One hop$
- □ Framing: Bit patterns at begin/end of a frame
- Multiple Access: Multiple users sharing a wire
- Optional (On Lossy wireless links)
 - Flow Control
 - > Error Detection/Correction
 - > Reliable Delivery
- Duplex Operation

Student Questions

UWhat is a frame? A physical layer packet When pointing at each link, it is not shown on the slides. Could you point them out? Pointers were not recorded in the live class. I have fixed it on very complex slides. How does the implementation of links differ when they connect routers and computers? E.g., router to router vs. router to the computer. *Router-to-Router used to be* different. But now, all of them use Ethernet

Line Duplexity

 Simplex: Transmit or receive, e.g., Television

T _____ R

 Full Duplex: Transmit and receive simultaneously, e.g., Telephone



 Half-Duplex: Transmit and receive alternately, e.g., Police Radio

Ref: Section 6.1, Review question R1 Washington University in St. Louis

6.4

http://www.cse.wustl.edu/~jain/cse473-23/

©2023 Raj Jain

T/R

Student Questions

Is a bus network half-duplex or full duplex?
Most buses have separate lines for each direction.
How does the half-duplex decide which side to transmit data to? Is it a kind of multiplexing?
Like a tin-can phone. Ten-Four.





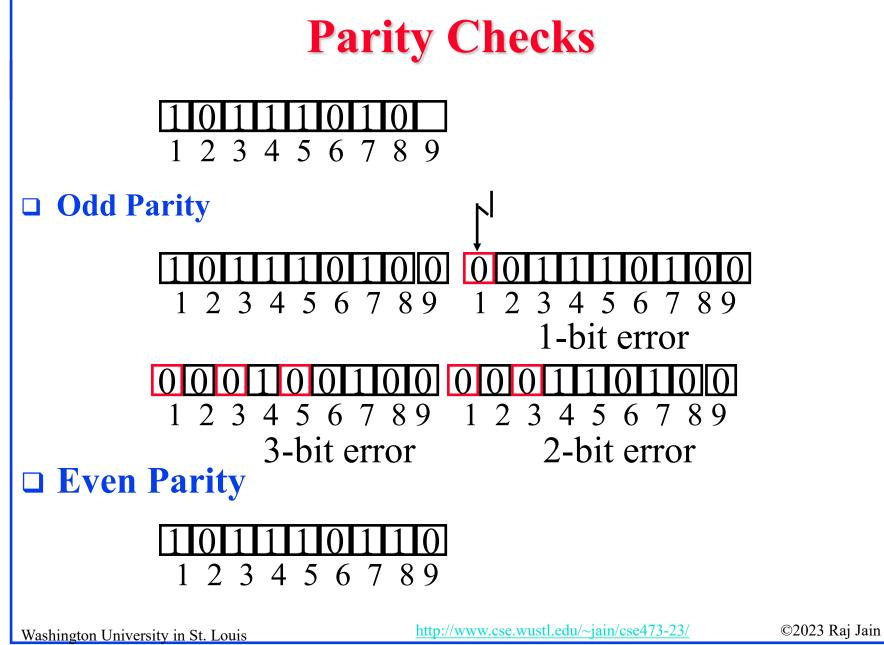
Error Detection

- Parity Checks
- Check Digit Method
- Modulo 2 Arithmetic
- Cyclic Redundancy Check (CRC)
- Popular CRC Polynomials

Student Questions

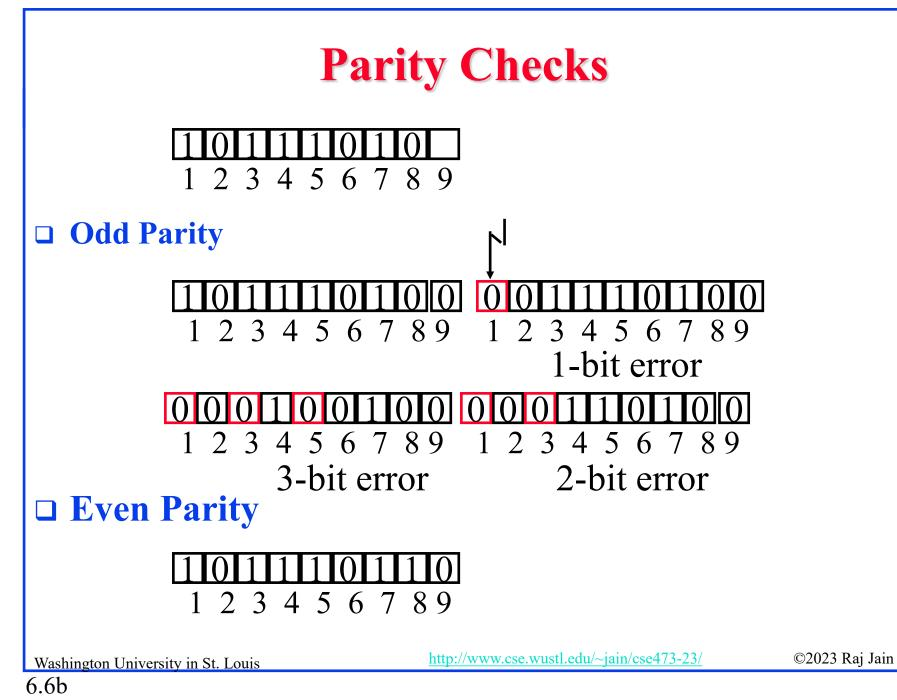
How can we know which error check to use in various situations?
 Each protocol designers have already selected one.

6.5



Student Questions Is there an advantage to using odd parity rather than even parity checks? No. Why do we use parity check if half of the errors cannot be detected? Why do not just use checksum instead? Each byte of memory uses parity. Can't do checksum for each byte. Both odd and even parity can detect odd-bit errors but not even-bit ones. Yes Is the only difference in how they add their 9th bit? Yes So, do we use odd and even at the same time? No

Can you explain even parity vs. odd? when do we use each one? *Both do the same thing*.



Student Questions

 Do we have two nine-bit sequences here? According to the number of 1s in one sequence, 1 or 0 is filled in another one sequence. Is this true?

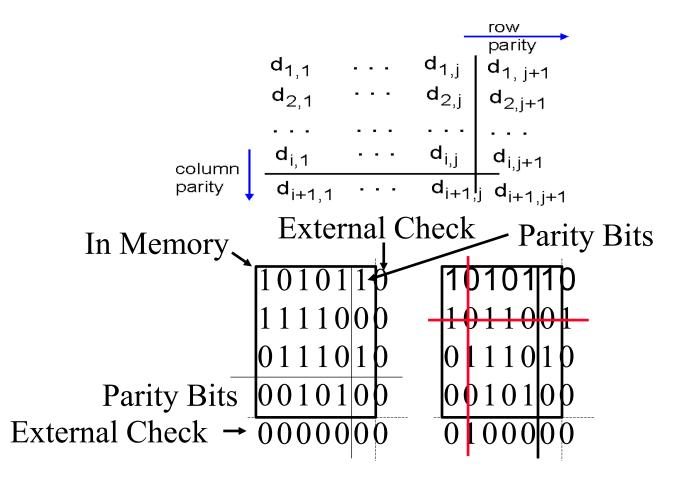
No.

 Can you explain odd parity for 2 bit error vs 1 bit parity for detection for all odd number of bit errors.

Odd parity=odd # of 1's Even parity=Even # of 1's

Two-Dimensional Parity

Detect and correct single bit errors



Washington University in St. Louis

http://www.cse.wustl.edu/~jain/cse473-23/

©2023 Raj Jain

Student Questions

□ Why are there no errors in the chart on the left and an error on the right? Does it have to do with even/odd numbers of 1s?

Yes. See the revised picture.

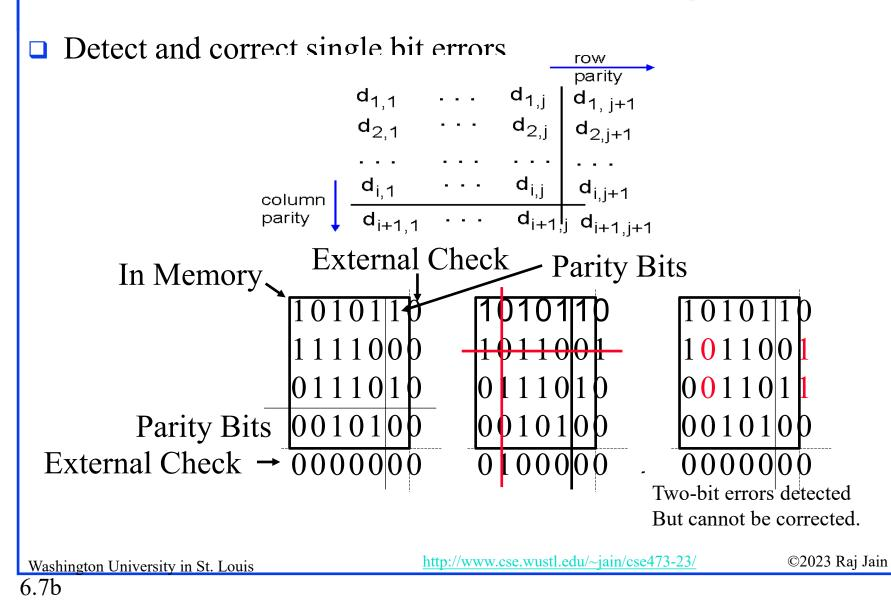
 Can we send and process data in bits instead of bytes? Do 9 bits take up 2 bytes in computer systems?
 Each 8-bit byte is stored as 9 bits in

Each 8-bit byte is stored as 9 bits in the memory.

What do you mean by "this can only detect single-bit errors"?
 Can't it also detect any odd number of bit errors?
 Some odd number bits may not be

detected.

Two-Dimensional Parity



Student Questions

Would the extra bits also suffer from errors and thus introduce more error frames?
 Of course, the error probability in longer frames is slightly higher.
 But any single bit error in the data or protection bits is detected.

In the book, it says it can detect any combination of two-bit errors, while we said it could only detect single-bit errors. Which one is correct?
 It can detect and correct single-bit errors. It can detect two-bit errors.

Check Digit Method

- □ Make a number divisible by 9
- Example: 823 is to be sent
- 1. Left-shift: 8230
- 2. Divide by 9, and find the remainder: 4
- 3. Subtract the remainder from 9: 9-4=5
- 4. Add the result of step 3 to step 1: 8235
- 5. Check that the result is divisible by 9.

Detects all single-digit errors <u>except 0-9 substitutions</u>: <u>7</u>235, 8<u>3</u>35, 82<u>5</u>5, 823<u>7</u>

Detects several multiple-digit errors: 8765, 7346

Does not detect some errors: <u>73</u>35, 8<u>77</u>5, ...

Does not detect transpositions: <u>28</u>35

Credit card numbers are protected via a similar method called "Luhn Algorithm" which detects most transpositions.

Ref: <u>http://en.wikipedia.org/wiki/Luhn_algorithm</u>

Washington University in St. Louis

http://www.cse.wustl.edu/~jain/cse473-23/

©2023 Raj Jain

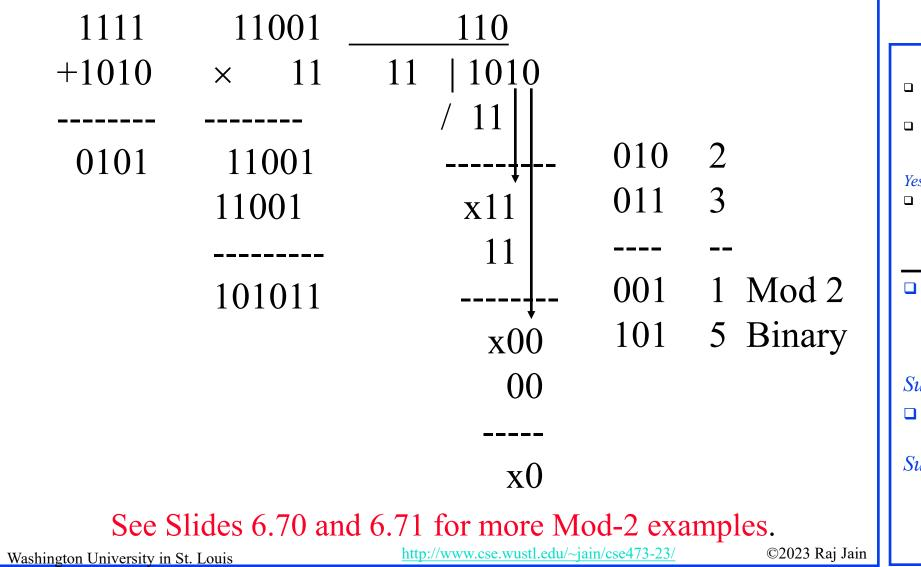
Student Questions

Does the check digit method provides any error correction at all?

Not with single check digit

If the message we want to send is 80, send 801. If the message is altered to 891, it is still divisible by 9.
Yes, 0-9 substitutions are not detected.

Modulo 2 Arithmetic



Student Questions Can you redo the example? This slide was difficult for me to follow. *Sure*.

■ Is the modulo-2 basically a bit-wise XOR? There doesn't seem to be a carry bit between different columns.

Yes. See the illustration on the right.

- □ For Modulo 2 Division, only if the leftmost bit of the divisor is 1, then I can get 1 for the quotient. Otherwise, the quotient should be 0, right? *Yes*.
- The division example is unclear due to the font and alignment. Could you explain this once more please?

Sure.

Can you go over the division example again?

Sure.

Cyclic Redundancy Check (CRC)

D Binary Check Digit Method

□ Make a number divisible by P=110101 (n+1=6 bits)

Example: M=1010001101 is to be sent

1. Left-shift M by n bits $2^{n}M = 101000110100000$

2. Divide 2ⁿM by P, find remainder: R=01110

- 3. Subtract remainder from $P \leftarrow$ Not required in Mod 2
- 4. Add the result of step 2 to step 1 : T=101000110101110

5. Check that the result T is divisible by P.

Student Questions

■ Do we perform step 4? No need to perform step 3. The cross should be on step 3 (not step 4)

 So, will the P be given to us in the exam? do we need to find it ourselves

P will be given

What is the relationship between n and the length of M?

N is the size of CRC.

M is the message

Will the P value be sent along with the original data to ensure everyone has the same P?

No, it is specified in the protocol.

Washington University in St. Louis

6.10a

Cyclic Redundancy Check (CRC)

D Binary Check Digit Method

□ Make a number divisible by P=110101 (n+1=6 bits)

Example: M=1010001101 is to be sent

1. Left-shift M by n bits $2^{n}M = 101000110100000$

2. Divide 2ⁿM by P, find remainder: R=01110

- 3. Subtract remainder from $P \leftarrow$ Not required in Mod 2
- 4. Add the result of step 2 to step 1 : T=101000110101110
- 5. Check that the result T is divisible by P.

Student Questions

• Can we determine the location of the bit error with CRC?

No

The textbook says that one reason we use checksum at the transport layer and CRC more often at the link layer is that the software on the transport layer needs to be able to calculate more rapidly. At some point, when computers become fast enough, will we begin using CRC on the transport layer?

No. With a faster computer, links will also be faster, and more bits will need to be sent.



Cyclic Redundancy Check (CRC)

D Binary Check Digit Method

□ Make a number divisible by P=110101 (n+1=6 bits)

Example: M=1010001101 is to be sent

1. Left-shift M by n bits $2^{n}M = 101000110100000$

2. Divide 2ⁿM by P, find remainder: R=01110

- 3. Subtract remainder from $P \leftarrow$ Not required in Mod 2
- 4. Add the result of step 2 to step 1 : T=101000110101110

5. Check that the result T is divisible by P.



Are steps 4 and 5 the check that is being performed at the receiver?

Only Step 5 is performed at the receiver.

6.10c

Modulo 2 Division

$Q = \underline{1101010110}$ P=110101)101000110100000=2ⁿM

$ \begin{array}{r} \underline{110101} \\ 111011 \\ \underline{110101} \\ 011101 \\ 000000 \\ 111010 \\ \underline{110101} \\ 011111 \\ 000000 \\ \end{array} $	010110 <u>000000</u> 101100 <u>110101</u> 110010 <u>110101</u> 001110 <u>000000</u>
011111	

	Student Questions
	Could you go over modulo 2 division with a laser pointer?
Sure.	
	In the first subtraction, isn't
	101000<110101? Then why
	put 1 for the most significant
	digit?
Ex	clusive-or is not a subtraction.
In	the Mod-2 division, we look at
the	e first bit only.
	Could you do modulo 2
	division in detail?
Su	re.
**	For CRC, is it required to
	show all digit place
	calculations? Is it ok to skip
	some unnecessary steps?
Yes	s, show all steps.

Washington University in St. Louis

http://www.cse.wustl.edu/~jain/cse473-23/

©2023 Raj Jain

6.11

110101)	cking At Th 1101010110 101000110101110 101000110101110 110101 111011 000000 111010 110101 011111 000000 111110 111110 110101	e Receiver		Student Questions
nington University in St. Louis	http://www.cs	se.wustl.edu/~jain/cse473-23/	©2023 Raj Jain	



- 1. Parity bits can help detect/correct errors
- 2. Remainder obtained by diving by a **prime** number provides good error detection
- 3. CRC uses mod 2 division

Student Questions

Why can't CRC be done with software? If we can do it by hand, shouldn't software also be able to do it?
 CRC uses big divisors and can't be done by hand. It will take a long time with the software. It is trivial with hardware.
 In the summary it says it is good

to use prime numbers for error detection, then why did we choose to use 9 in this case? *It is not as good as some other numbers, e.g., 11.*

Ref: Section 6.2, Review questions R2, R3

Washington University in St. Louis

http://www.cse.wustl.edu/~jain/cse473-23/

©2023 Raj Jain

Homework 6A: CRC

[4 points] Find the CRC of 1001100 using a generator 1011.
 Use mod 2 division. Show all steps, including the checking at the receiver.

Student Questions

□What is meant by "generator"? Is it P? Yes

Washington University in St. Louis




Multiple Access Links and Protocols

- 1. Multiple Access
- 2. CSMA/CD
- 3. IEEE 802.3 CSMA/CD
- 4. CSMA/CD Performance
- 5. Cable Modem Access

Student Questions

□For Multiple access, if two hosts send bits to a router simultaneously, will one host need to wait for another host, or can they send simultaneously? *They wait*.

6.15



(b) Carrier-Sense Multiple Access with Collision Detection

Washington University in St. Louis

http://www.cse.wustl.edu/~jain/cse473-23/

©2023 Raj Jain

Student Questions

Could you go over the difference between TDM and time-slotted Aloha again?
In TDM, all slots are pre-reserved.
In time-slotted Aloha, there is contention for each slot.

Multiple Access

5

6

3


8

- □ How multiple users can share a link?
- **Time Division Multiple Access**

Frequency

Time

Frequency Division Multiple Access



Student Questions

□ Is there any difference between this TDM/FDM and the multiplexing that we saw in the past at the network or application layer?

Multiplexing=combining TDM=Combining into slots TDMA=Accessing using slots

CSMA/CD



- Aloha at Univ of Hawaii: Transmit whenever you like Worst case utilization = 1/(2e) =18%
- Slotted Aloha: Fixed-size transmission slots Worst case utilization = 1/e = 37%
- CSMA: Carrier Sense Multiple Access Listen before you transmit
- **p-Persistent CSMA**: If idle, transmit with probability p. Delay by one-time unit with probability 1-p
- CSMA/CD: CSMA with Collision Detection
 Listen while transmitting. Stop if you hear someone else.



□ Can you clarify the situation that would lead to 18% and 37% and how those are a "worst case"?

There are published papers with details. Basically assumes random (Poisson arrivals).

Is slotted Aloha a form of FDM?
 All nodes here use the same frequency. There is no FDM.

How does slotted Aloha improve efficiency?
 Fewer chances of collision.

Washington University in St. Louis

http://www.cse.wustl.edu/~jain/cse473-23/

©2023 Raj Jain

IEEE 802.3 CSMA/CD

- □ If the medium is idle, transmit (1-persistent).
- □ If the medium is busy, wait until idle and then transmit immediately.
- □ If a collision is detected while transmitting,
 - > Transmit a **jam** signal for one slot $(= 51.2 \ \mu s = 64 \ byte \ times)$
 - > Wait for a random time and reattempt (up to 16 times)
 - Random time = Uniform[0,2^{min(k,10)}-1] slots Truncated Binary Backoff
- Collision detected by monitoring the voltage High voltage ⇒ two or more transmitters ⇒ Collision ⇒ The length of the cable is limited to 2.5 km



- □ Why is k increasing to 16 instead of 10 if we are looking for min(k,10)?
- Why is k in the random time formula?
- kth retransmission
- Do original CSMA transmitters listen while transmitting?

No. They listen before transmitting.

Why do we wait for random time instead of a fixed time like timeout?

A fixed time will result in colliding again.

Washington University in St. Louis

IEEE 802.3 CSMA/CD

- □ If the medium is idle, transmit (1-persistent).
- □ If the medium is busy, wait until idle and then transmit immediately.
- □ If a collision is detected while transmitting,
 - > Transmit a **jam** signal for one slot $(= 51.2 \ \mu s = 64 \ byte \ times)$
 - > Wait for a random time and reattempt (up to 16 times)
 - Random time = Uniform[0,2^{min(k,10)}-1] slots Truncated Binary Backoff
- Collision detected by monitoring the voltage High voltage ⇒ two or more transmitters ⇒ Collision ⇒ The length of the cable is limited to 2.5 km

Student Questions

Are collisions the most common reason for errors in transmissions?

No. With CSMA/CD, collisions are rare.

What happens when a collision is detected 16 random times in a row?

The transmission fails. The packet is dropped. The connection will eventually break due to overload.

 Does 1-persistent here means the persistent level is 1?

Yes, $p=\overline{1}$. See *p*-persistence in the previous slide.

What is the meaning of k here?
 kth reattempt

Washington University in St. Louis

http://www.cse.wustl.edu/~jain/cse473-23/

IEEE 802.3 CSMA/CD

- □ If the medium is idle, transmit (1-persistent).
- □ If the medium is busy, wait until idle and then transmit immediately.
- □ If a collision is detected while transmitting,
 - > Transmit a **jam** signal for one slot $(= 51.2 \ \mu s = 64 \ byte \ times)$
 - > Wait for a random time and reattempt (up to 16 times)
 - Random time = Uniform[0,2^{min(k,10)}-1] slots Truncated Binary Backoff
- Collision detected by monitoring the voltage High voltage ⇒ two or more transmitters ⇒ Collision ⇒ The length of the cable is limited to 2.5 km

Student Questions

✤ Why the distance limit is 2.5 km?

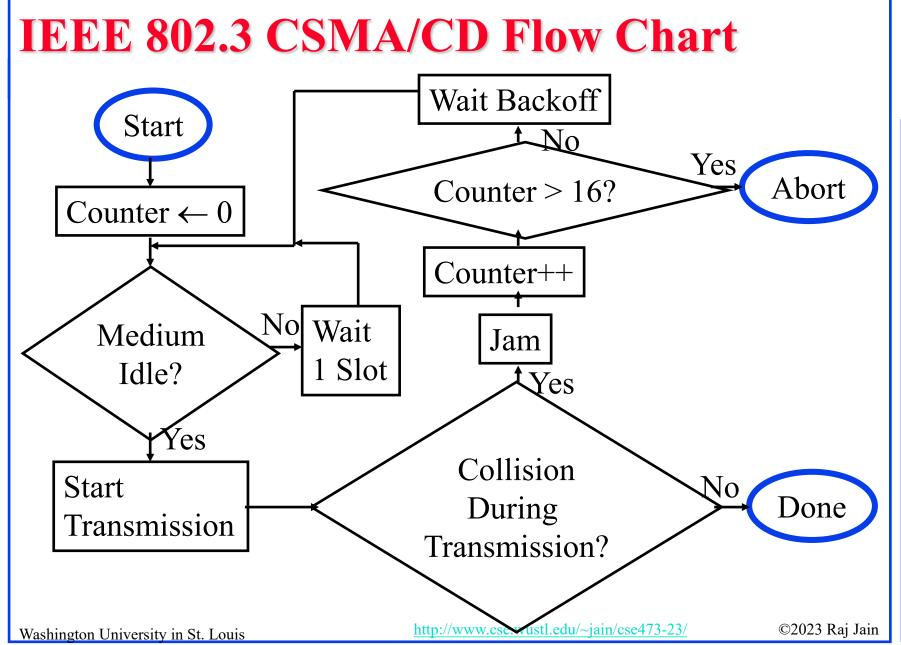
See slide 6.21

 In the book, it says that when the media is idle, we transmit immediately. Why is the slide different from the book? Which one should we follow?
 We say the same. See the first line of this slide.

Washington University in St. Louis

http://www.cse.wustl.edu/~jain/cse473-23/

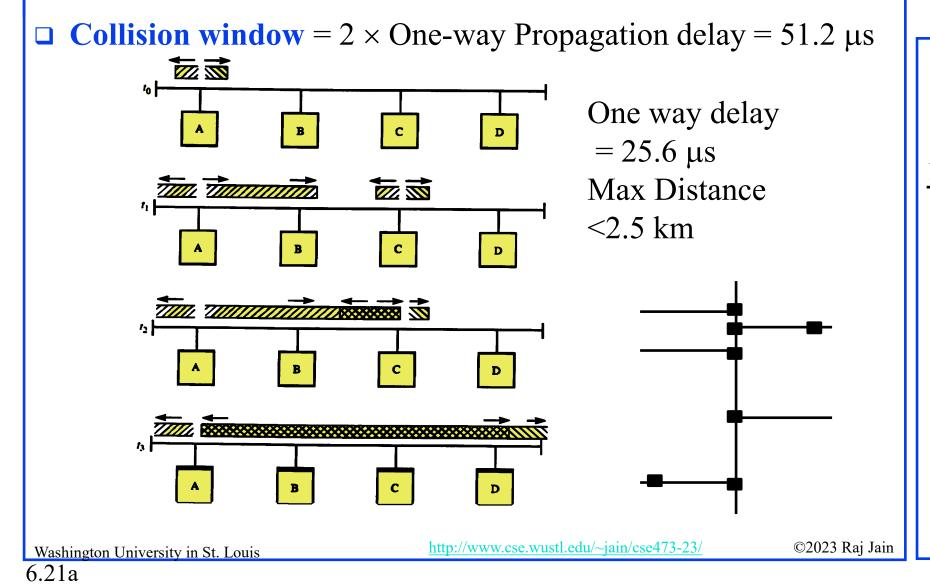
©2023 Raj Jain



Student Questions

What does this counter count? Number of attempts
What happens to the data when transmission is aborted? The packet is dropped.

CSMA/CD Operation



Student Questions

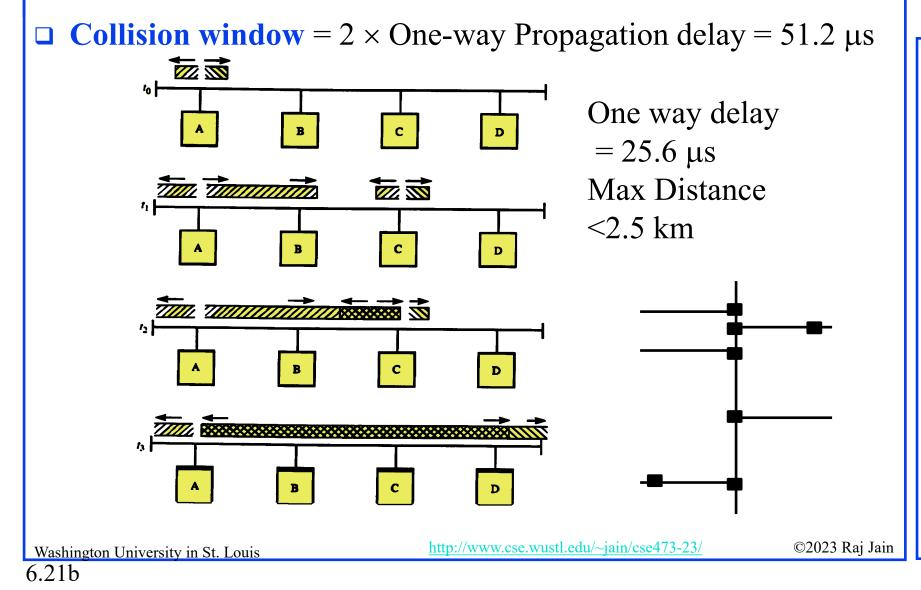
□ If the electricity in copper travels at 2.5E8m/s and the link is 2500m long, then shouldn't the one-way trip only be 10 microseconds?

Allows for some tolerance in interconnections and hubs.

- Why don't A and C experience collision at the same time?
 Since the signals start at different times.
- Is the propagation delay the same for every distance value?
 No. It is linearly proportional to distance.
- What does collision window mean?

Time until when the collision can happen.

CSMA/CD Operation



Student Questions

- Where is the jam signal in the diagram? *is the jam signal*
- Why is the time to notice a jam is two times the propagation delay? Isn't it that a host knows it is in a jam when it receives a signal from another host while transferring?

They know it is a collision in one round-trip delay. Jam is higher voltage.

Homework 6B: Collision Detection

□ [6 Points] Suppose nodes A and B are on the same 10 Mbps Ethernet bus, and the propagation delay between the two nodes is 325-bit times. Suppose node A begins transmitting a frame and, before it finishes, node B begins transmitting a frame. Can A finish transmitting before it detects that B has transmitted? Why or why not? In the worst case, when does B's signal reach A? (Minimum frame size is 512+64 bits).

Student Questions

Can you explain what a 'bit time' is on HW 6B? And is the slide supposed to say '512b=64B'?

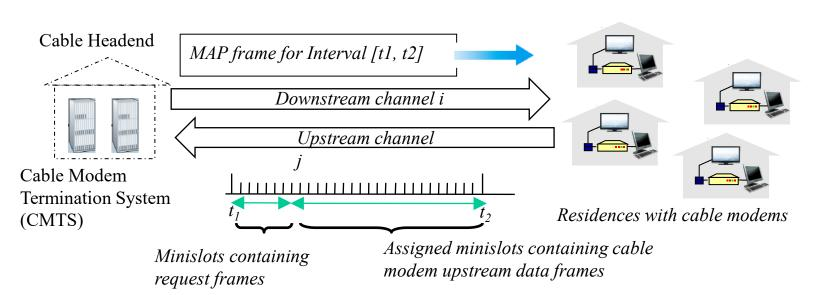
With 10 Mbps, each bit is 10^{-7} s or 0.1 microseconds long. The frame size that A may transmit may be as much as 576 bits (64 bits of the preamble).

Does downstream use TDM or FDM, or both?

The problem says "Ethernet." It does not use FDM.

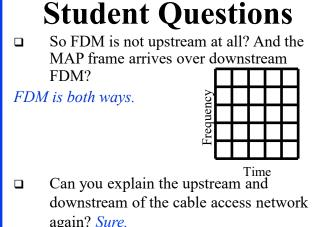


Cable Access Network



- **DOCSIS:** Data Over Cable Service Interface Specification
- Frequency Division Multiplexed (FDM) channels over upstream and downstream
- Time Division Multiplexed (**TDM**) slots in each upstream channel:
 - > Some slots are assigned, and some have contention
 - Downstream MAP frame: Assigns upstream slots
 - > Request for upstream slots (and data) transmitted random access (binary backoff) in selected slots http://www.cse.wustl.edu/~jain/cse473-23/ ©2023 Raj Jain

Washington University in St. Louis

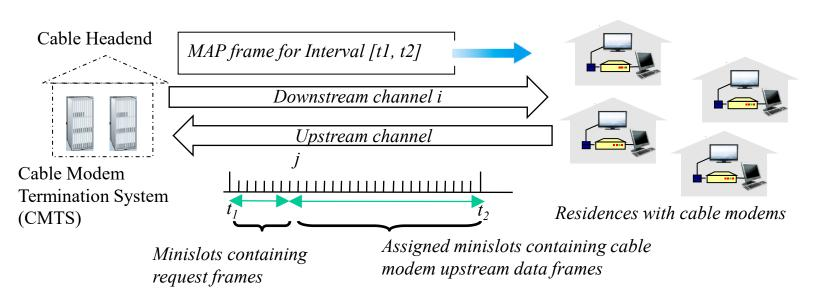


What happens if the number of users trying to send upstream traffic is so large that a collision always occurs? Can this shut down the network?

If all upstream transmission slots result in collisions. the stations will try again until they succeed.

6.23a

Cable Access Network



- **DOCSIS:** Data Over Cable Service Interface Specification
- Frequency Division Multiplexed (FDM) channels over upstream and downstream
- **Time Division Multiplexed (TDM)** slots in each upstream channel:
 - > Some slots are assigned, and some have contention
 - Downstream MAP frame: Assigns upstream slots
 - Request for upstream slots (and data) transmitted random access (binary backoff) in selected slots
 http://www.cse.wustl.edu/~jain/cse473-23/
 ©2023 Raj Jain

Washington University in St. Louis

6.23b

Student Questions

Does this combination of FDM and TDM has a new name?

DOCSIS

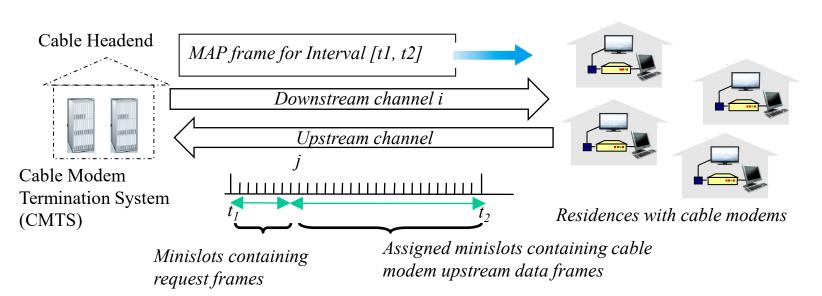
How do cable access networks compare to other broadband technologies, such as DSL and fiber optic, in terms of speed, reliability, cost, and scalability?

Cable access networks were faster initially.

 The cable access network upstream has a slower rate than downstream because fewer slots have been assigned upstream than downstream.

Yes.

Cable Access Network



- **DOCSIS:** Data Over Cable Service Interface Specification
- Frequency Division Multiplexed (FDM) channels over upstream and downstream
- **Time Division Multiplexed (TDM)** slots in each upstream channel:
 - > Some slots are assigned, and some have contention
 - Downstream MAP frame: Assigns upstream slots
 - Request for upstream slots (and data) transmitted random access (binary backoff) in selected slots
 http://www.cse.wustl.edu/~jain/cse473-23/
 ©2023 Raj Jain

Washington University in St. Louis

Student Questions

What does "some slots have contention" mean?

They are available to use by contention. They are not reserved.

 For Cable Access Networks, a modem requests for an upstream timeslot during the contention time slots, and then hopefully, they get sent a MAP frame with an assigned collision-free time slot.

Yes.

6.23c

Multiple Access Links and Protocols: Review



- 1. Multiple users can share using **TDMA** or **FDMA**
- 2. Random access is better for data traffic.
- 3. Aloha has an efficiency of 1/2e. Slotted Aloha makes it 1/e.
- 4. Carrier sense and collision detection improve the efficiency further.
- 5. IEEE 802.3 uses **CSMA/CD** with **truncated** binary exponential backoff
- 6. DOCSIS used in cable access networks has **frequency division** multiplexed channels. With each channel **time division** multiplexed with some slots reserved for random access.

Ref: Section 6.3, Review question R4-R8 Washington University in St. Louis

http://www.cse.wustl.edu/~jain/cse473-23/

©2023 Raj Jain

Student Questions

Can you go over R4 and R6:
R4: What is the role of the forwarding table within a router?
They are used for determining which port to forward a packet to.
R6: A router typically consists of input ports, output ports, a switching fabric and a routing processor. Which of these are implemented in hardware?
Switching fabric may be in

Switching fabric may be software.

Data plane and control plane. Which is implemented in hardware?

Data plane is high-speed and needs special hardware.





Switched Local Area

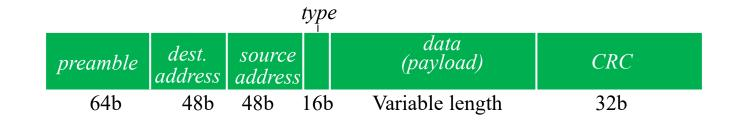
Networks

- 1. Ethernet Standards
- 2. IEEE 802 Address Format
- 3. Address Resolution Protocol
- 4. Bridging
- 5. Virtual LANs

Student Questions

Textbook, page 478: "It's important to note, however, that link-layer switches do not have link-layer addresses associated with their interfaces that connect to hosts and routers." Can you explain why they don't?
All interfaces have MAC addresses. But switch interfaces pick up frames with other MAC addresses also. The hosts do not have to specify the switch MAC address as the intermediate point.

Ethernet Frame Structure



- *Preamble:* 7 bytes with pattern 10101010 followed by one byte with pattern 10101011. To synchronize the receiver, the sender clocks
- □ *Addresses:* 6-byte source, destination MAC addresses
- *Type:* indicates higher layer protocol

□ IP: 0x0800

ARP: 0x0806

□ *CRC:* Cyclic Redundancy Check

□If an error is detected: the frame is silently dropped at the receiver

- □ *Connectionless*: No need to ask the receiver
- □ *Unreliable*: No ack, nack, or retransmissions

Student Questions

□ What happens when two frames arrive closer together than the minimum gap?

Some receivers may not have enough time to turn around and may miss the frame.

□ For error detection, is only the CRC field used in computation, or is the whole frame used?

The whole frame is used both while sending and receiving. While sending, the CRC field is initially filled with zeros and then replaced with the computed CRC. While receiving the computed CRC should come out to zero.

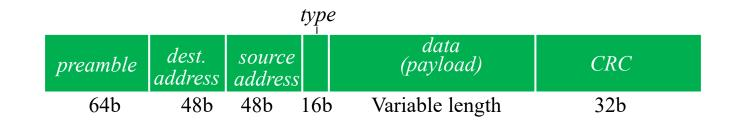
What is the MTU in Ethernet frame structure, and how does it affect network performance?

MTU is for IP. In Ethernet, the maximum frame size was 1518 bytes initially.

Washington University in St. Louis

6.26a

Ethernet Frame Structure



- *Preamble:* 7 bytes with pattern 10101010 followed by one byte with pattern 10101011. To synchronize the receiver, the sender clocks
- □ *Addresses:* 6-byte source, destination MAC addresses
- *Type:* indicates higher layer protocol

□ IP: 0x0800

ARP: 0x0806

□ *CRC:* Cyclic Redundancy Check

□If an error is detected: the frame is silently dropped at the receiver

- □ *Connectionless*: No need to ask the receiver
- □ *Unreliable*: No ack, nack, or retransmissions

Student Questions

What is the purpose of the preamble?

It helps synchronize the clocks.

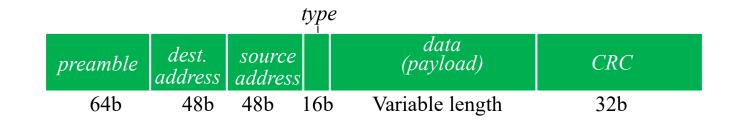
The book says that IEEE will assign blocks of MAC addresses to a company. What if these addresses don't end up being used and are wasted? Will we ever run out of address space?

2²⁴ addresses for \$1000. We are already using 64-bit addresses for IoT instead of 48-bit IEEE-802 addresses.

Washington University in St. Louis



Ethernet Frame Structure



- *Preamble:* 7 bytes with pattern 10101010 followed by one byte with pattern 10101011. To synchronize the receiver, the sender clocks
- □ *Addresses:* 6-byte source, destination MAC addresses
- *Type:* indicates higher layer protocol

□ IP: 0x0800

ARP: 0x0806

CRC: Cyclic Redundancy Check

□If an error is detected: the frame is silently dropped at the receiver

- □ *Connectionless*: No need to ask the receiver
- □ *Unreliable*: No ack, nack, or retransmissions

Student Questions

What is meant by silently dropped? How is this different than when a packet is dropped regularly?

The source is not informed, as is done in the upper layers. E.G., ICMP is used to inform the source at layer 3.

□ What makes CRC "cyclic"?

Hardware implementation is cyclic.

Why do we use MAC address in this case?

Every layer uses its own addresses.

- Does preamble length have implications in clock synchronizing?
- Yes. Higher speeds require more precision.

Washington University in St. Louis

6.26c

http://www.cse.wustl.edu/~jain/cse473-23/

©2023 Raj Jain

Ethernet Standards

- □ **10BASE5**: 10 Mb/s over coaxial cable (ThickWire)
- 10BROAD36: 10 Mb/s over broadband cable, 3600 m max segments
- □ **1BASE5**: 1 Mb/s over 2 pairs of UTP
- 10BASE2: 10 Mb/s over thin RG58 coaxial cable (ThinWire), 185 m max segments
- □ **10BASE-T**: 10 Mb/s over 2 pairs of UTP
- **100BASE-T4**: 100 Mb/s over 4 pairs of CAT-3, 4, 5 UTP
- □ **100BASE-TX**: 100 Mb/s over 2 pairs of CAT-5 UTP or STP
- □ **1000BASE-T**: 1 Gbps (Gigabit Ethernet)
- **10GBASE-T**: 10 Gbps
- **40GBASE-T**: 40 Gbps

Washington University in St. Louis 6.27a

http://www.cse.wustl.edu/~jain/cse473-23/

©2023 Raj Jain

Student Questions

Which Ethernet is more common today?
 1000BASE-T full-duplex

Could you explain exactly what the base part is, i.e., base 5?

 $Base = Baseband \Rightarrow No Frequency Multiplexing$ Broad = Broadband => Frequency multiplexingThe number after Base, if present, indicates themaximum distance. The letters and numbersafter the dash indicate the media type.

 When/why did the CAT designations emerge for Ethernet cables? Why does CAT 3, 4, 5, etc., not follow the Ethernet naming standard shown here?

CAT is a physical layer specification. Ethernet is the data link layer.

Ethernet Standards

- □ **10BASE5**: 10 Mb/s over coaxial cable (ThickWire)
- 10BROAD36: 10 Mb/s over broadband cable, 3600 m max segments
- □ **1BASE5**: 1 Mb/s over 2 pairs of UTP
- 10BASE2: 10 Mb/s over thin RG58 coaxial cable (ThinWire), 185 m max segments
- □ **10BASE-T**: 10 Mb/s over 2 pairs of UTP
- **100BASE-T4**: 100 Mb/s over 4 pairs of CAT-3, 4, 5 UTP
- □ 100BASE-TX: 100 Mb/s over 2 pairs of CAT-5 UTP or STP
- □ **1000BASE-T**: 1 Gbps (Gigabit Ethernet)
- **10GBASE-T**: 10 Gbps
- **40GBASE-T**: 40 Gbps

Washington University in St. Louis 6.27b

http://www.cse.wustl.edu/~jain/cse473-23/

Student Questions

• What is the most common standard?

10BASE-T, 100BASE-TX, 1000BASE-T

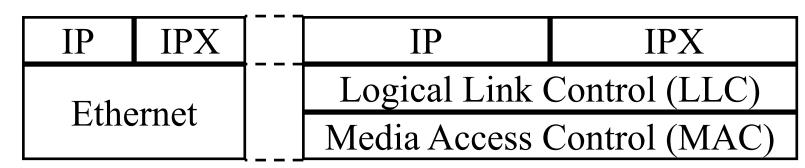
Do we need to remember the details of each standard like what medium they use?

You need to know how to read the names in blue and how many wires that imply.

What exactly does the third part of the naming mean?

Physical media or distance

Ethernet vs. IEEE 802.3

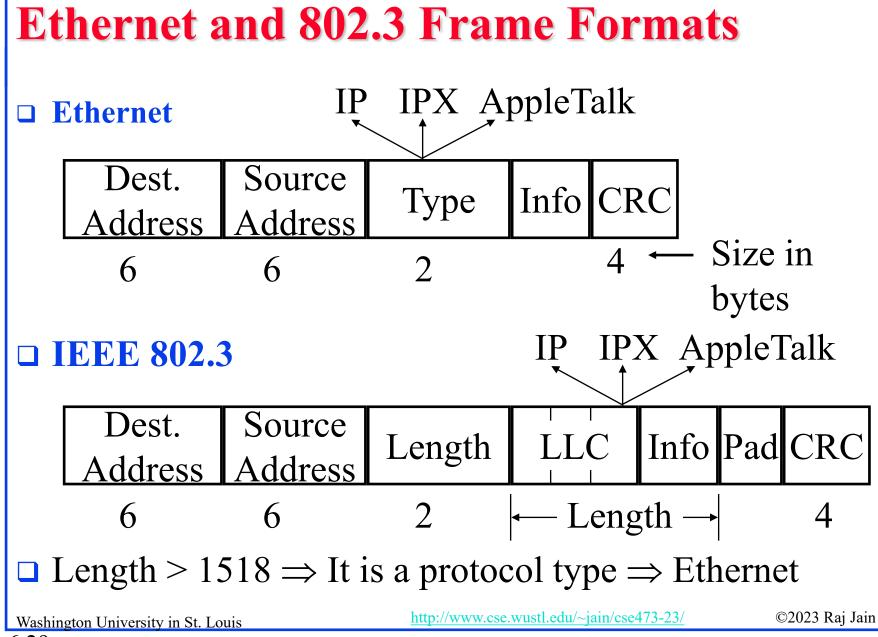


- In 802.3, datalink was divided into two sublayers: LLC and MAC
- □ LLC provides protocol multiplexing. MAC does not.
- □ MAC does not need a protocol type field.

Student Questions

• What is a sublayer? Are these two different forms of an Ethernet frame?

Sublayers are layers inside a layer. There are not optional. All 802.3 frames have MAC and LLC. Original Ethernet frames do not have LLC.



Student Questions

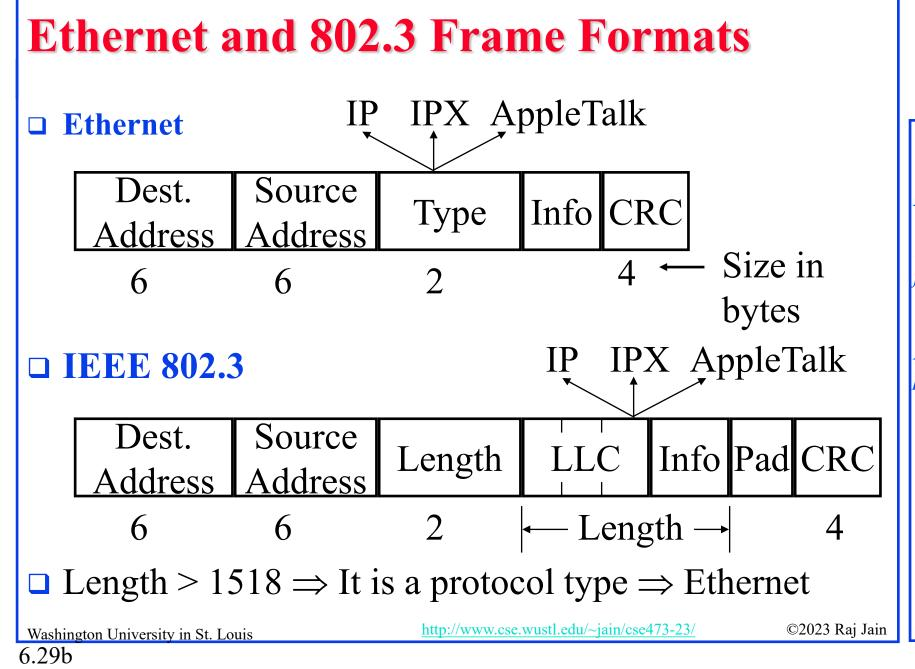
□ Can you re-explain the significance of the value 1518?

1518 bytes is the maximum length of Ethernet frames. 18 bytes of the header plus 1500 byte payload.

Does layer-2 protocol correspond to the movement of frames in wires, and whenever we send a frame into the wire, do we need to use a layer-2 protocol?
 Yes, Yes. Layer 2 is the "Media Access Control" layer. The wire is the media.

 What are IPX and AppleTalk? Layer 3 protocols that are not IP.
 What is contained in the info field?
 Info = payload = Layer 3 PDU
 Why do we need padding for IEEE 802.3

CRC works only if the whole frame is a multiple of 4 bytes.



Student Questions

 Which format is currently in use? *All devices implement both.* Where does 1518 come from? *1518 was the maximum Ethernet frame size.* What is meant by protocol multiplexing? *Allows multiple higher-layer protocols to use this protocol.*

IEEE 802 Address Format

	Organizationally Un Identifier (OU Individual/ Universal/ Group Local		24 bits assigned by OUI Owner					
1	1	22	24					
□ Multicast – "To all bridges on this I AN"								

Multicast = "To all bridges on this LAN"

- Broadcast = "To all stations"
 - = 1111111....111 = FF:FF:FF:FF:FF:FF

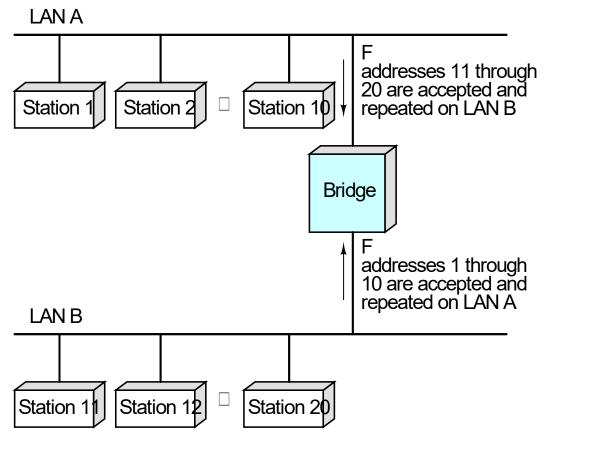
©2023 Raj Jain

Student Questions

So, each host has its own MAC address, and it does not change wherever the host is, but its IP address reflects the host's local position, right?
 Universal MAC address is universal.
 All IP addresses are locally assigned. They may not indicate "position."
 What does the first two bit of the address stands for? How are they used?

First bit: 1=Group Second bit: 1=Local

Bridges



Student Questions

□ Should we consider a bridge as being a component internal to one individual LAN at a time? *Sure. As long as you define internal as transparent.*

□ I have rewatched the video; I still don't know why these two LANS connected with the bridge, which conflicts with slide 41? Yes. Thanks for noticing the conflict. In this slide, the combination of LAN A, Bridge, and LAN B results in one "Extended LAN." The word "extended" is often omitted in practice. This picture shows one extended LAN, while Slide 41 shows how to connect two extended LANs using a router. In both figures, the word "extended" was omitted and is inferred from the context.

 What is the difference between a bridge and a switch?
 They are synonymous. IEEE exclusive calls the Bridge. Industry exclusively calls the Switch.
 Bridges are the same as linklaver switches? Yes.

Next Q 6.32

6.31

Bridge: Functions

- Monitor all frames on LAN A
- □ Pickup frames that are for stations on the other side
- Retransmit the frames on the other side
- □ Knows or learns about stations are on various sides Learns by looking at source addresses ⇒ Self-learning
- □ Makes **no modification** to the content of the frames

⇒ Transparent

Washington University in St. Louis

May change headers.

- Provides storage for frames to be forwarded
- Improves reliability (fewer nodes per LAN)
- □ Improves performance (more bandwidth per node)
- □ Security (Keeps different traffic from entering a LAN)
- □ May provide flow and congestion control (in Token Rings)

http://www.cse.wustl.edu/~jain/cse473-23/

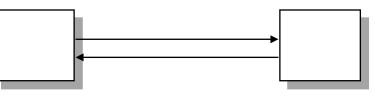
©2023 Raj Jain

Student Questions

How do switches do flow control?

By giving the source a window or pause. Token rings, now dead, used sophisticated flow control. Ethernet does not. KISS principle.
Do we need to remember the process by which switches become self-learning?
Yes.

Full-Duplex Ethernet



- □ Uses point-to-point links between TWO nodes
- □ Full-duplex bi-directional transmission \Rightarrow Transmit any time
- □ Standardized in IEEE 802.3-2018
- □ All vendors are shipping switch/bridge/NICs with full duplex
- □ No collisions \Rightarrow 50+ km on fiber.
- Between servers and switches or between switches
- □ CSMA/CD is no longer used (except in old 10/100 hubs)
- IG Ethernet standard allows CSMA/CD but is not implemented.
- 10G and higher speed Ethernet standards do not allow CSMA/CD

Washington University in St. Louis

6.33a

http://www.cse.wustl.edu/~jain/cse473-23/

Student Questions

• What are the roles of a NIC?

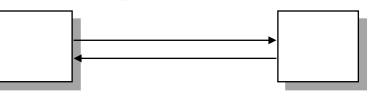
Network Interface Card is either Ethernet/WiFi/BlueTooth interface. Some (e.g., Ethernet are visible. Others are invisible)

Do IoT devices utilize NICs? if so, are the hardware implementations different than a traditional computer?

Yes, all networked devices need NICs. They are generally lower speed and have fewer optional features. Most CPU chips nowadays have builtin NICs.

Is it possible to link three or more user nodes mutually?
You could clamp up to 1024 hosts on a single bus. But we no longer use that.
What do you mean by no collisions?
No CSMA/CD.

Full-Duplex Ethernet



- □ Uses point-to-point links between TWO nodes
- □ Full-duplex bi-directional transmission \Rightarrow Transmit any time
- □ Standardized in IEEE 802.3-2018
- □ All vendors are shipping switch/bridge/NICs with full duplex
- □ No collisions \Rightarrow 50+ km on fiber.
- Between servers and switches or between switches
- □ CSMA/CD is no longer used (except in old 10/100 hubs)
- IG Ethernet standard allows CSMA/CD but is not implemented.
- 10G and higher speed Ethernet standards do not allow CSMA/CD

Washington University in St. Louis

http://www.cse.wustl.edu/~jain/cse473-23/

©2023 Raj Jain

Student Questions

Do you think Ethernet could be more efficient, albeit more trouble to manage, if it used CSMA/CD? Why or why not?
 The full duplex is a bit costlier but more reliable.
 What does "All vendors are shipping switch/bridge/NICs with

shipping switch/bridge/NICs with full duplex" mean? *Nowadays, all interfaces are fullduplex.*

Interconnection Devices

- Hub: Multiport repeater + fault detection, notification and signal broadcast
- Bridge: Datalink layer device connecting two or more collision domains
- Router: Network layer device (does not propagate MAC multicasts)

 Collision
 Image: bit with the second sec

Student Questions

□ Could you explain what a hub and repeater do again?

Hub: Multiport Repeater + Fault detection. Every incoming bit is broadcast to all ports.

□ Can you again explain what a collision domain means, and in what case is a bridge needed?

Two nodes in one collision domain cannot speak simultaneously. Two nodes in different collision domains can speak simultaneously.

□ If there are multiple bridges connecting more than 2 Ethernets in a system, how can a bridge know to forward it to the next bridge to reach further away Ethernets?

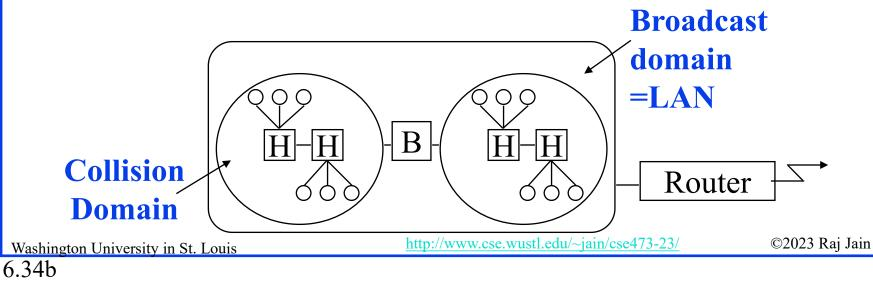
When there are multiple bridges, a "Spanning Tree" protocol is used to select one bridge. Other bridges are put into standby mode.

Are hubs and bridges on the same layer?

Hub is a physical layer device. The bridge is a data link layer device.

Interconnection Devices

- Hub: Multiport repeater + fault detection, notification and signal broadcast
- Bridge: Datalink layer device connecting two or more collision domains
- Router: Network layer device (does not propagate MAC multicasts)



Student Questions

□Is it correct to say, "collision domain may not always collide"? *Two nodes in a collision domain may collide. "May" includes "May not."*

Can you go over layer 1 vs. layer 2 devices?

Sure.

We have discussed devices that work both as a bridge and a router. Does that mean its collision domain would be the same as the broadcast domain?
 A box may have two functions inside. Each function will have its own domain.

Address Resolution Protocol

- □ Problem: Given an IP address, find the MAC address
- Solution: Address Resolution Protocol (ARP)
- □ The host broadcasts a request (Dest MAC=FFFFFFF): "What is the MAC address of 127.123.115.08?"
- The host, whose IP address is 127.123.115.08, replies back: "The MAC address for 127.123.115.08 is 8A:5F:3C:23:45:56₁₆"
- Nodes cache the MAC-IP mapping in a "ARP table" You can list the ARP table using "arp –a" command
- □ Frame Format: Hardware (HW): 0x0001 = Ethernet,
 - > Protocol (Prot): 0x0800 = IP,
 - > Operation: 1 = Request, 2=Response

HW Type	Prot Type	HW Addr Length	Prot Addr Length	Oper- ation	Sender HW Addr	Sender Prot Addr	Target HW Addr	Target Prot Addr
16b	16b	8b	8b	16b	48b	32b	48b	32b
Washington University in St. Louis			http://ww	http://www.cse.wustl.edu/~jain/cse473-23/				
< • •								

Student Questions

□ In the ARP header, what are the protocol addresses?

ARP can be used by IP, IPX, and other L3 protocols. Protocol type and protocol address are L3 type and L3 address.

□ Why is the ARP query sent within the broadcast frame?

Since we don't know who can answer.

 Do we have ARP before every TCP packet in Wireshark?

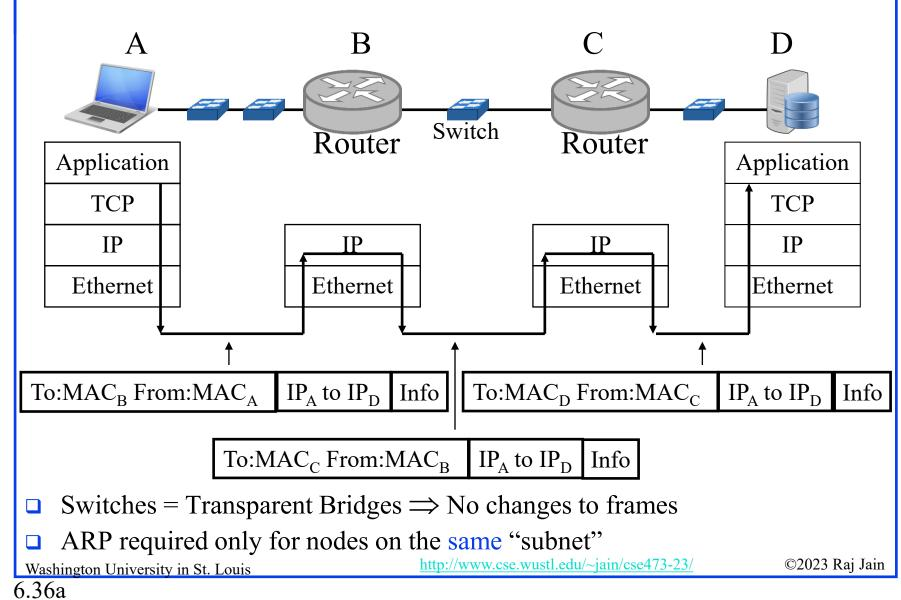
No. You ARP once and remember the answer until you get errors.

The video starts to be very unstable from this slide. Is it only on my computer?

Maybe.

□ How would this work for windows?

IP over Multiple Hops

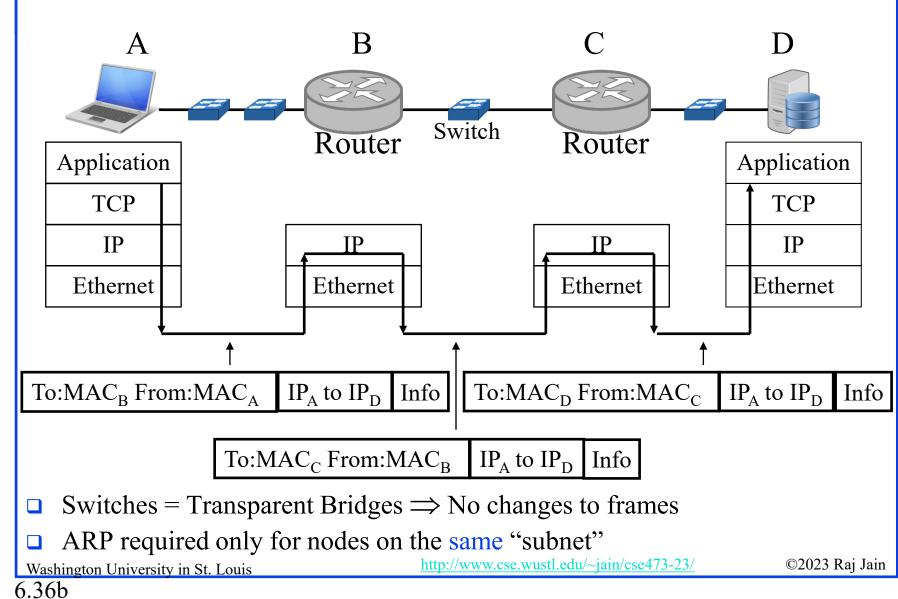


Student Questions

Can you walk through the ARP messages when a host sends another host in a different subnet with multiple hops? If A wants to send an IP datagram to C, it uses the routing table and finds that the shortest path is through B. A knows that B is on the same subnet by looking at the subnet part of B's IP address. Subnet=LAN. The IP layer in A gives the datagram to the MAC layer. The MAC layer needs the MAC address of B to send it using the LAN. It looks up that address in its ARP table. If it is not found, it broadcasts an ARP request. After it receives a response, it stores it in its ARP table and sends the MAC frame to B. ARP is used only for nodes on the same subnet. Subnet=LAN.

Why is there a quote around subnet?For emphasis. Like blue/bold.

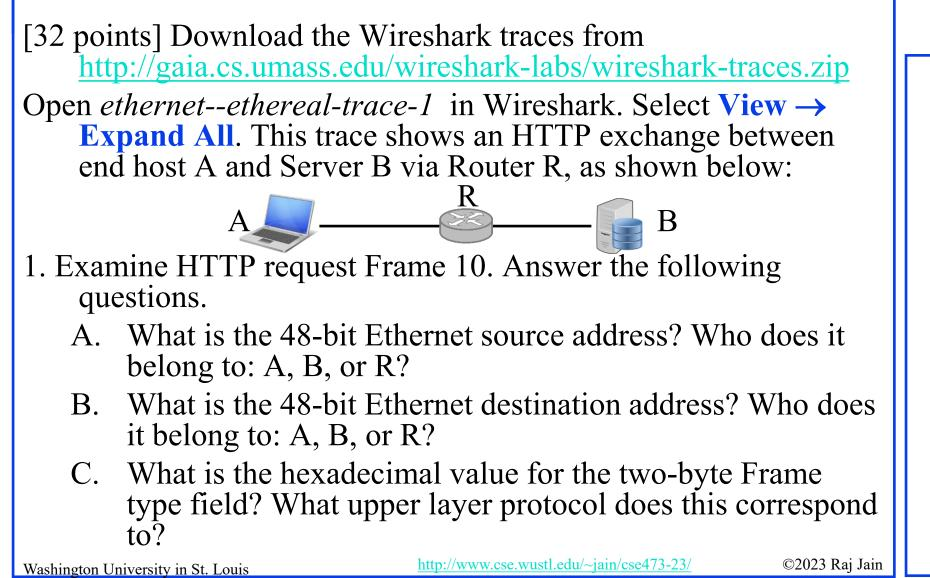
IP over Multiple Hops



Student Questions

Do switches change Ethernet layer information? No. Switches are normally transparent. But, VLAN switches do add/remove VLAN fields.

Lab 6: Ethernet and ARP



Student Questions

Lab 6 (Cont)

- D. How many bytes from the very start of the Ethernet frame does the ASCII "G" in "GET" appear in the Ethernet frame? How many bytes are used up in the Ethernet header, IP header, and TCP header before this first byte of the HTTP message?
- 2. Examine the HTTP OK response. (Frame 12 ... 16).
 - A. What is the Ethernet source address? Who does it belong to: A, B, or R?
 - B.What is the destination address in the Ethernet frame? Who does it belong to: A, B, or R?
 - C.What is the hexadecimal value for the two-byte Frame type field? What upper layer protocol does this correspond to?
 - D.How many bytes from the very start of the Ethernet frame does the ASCII "O" in "OK" appear in the Ethernet frame? How many bytes are used up in the Ethernet header, IP header, and TCP header before the first byte of the HTTP message.

Washington University in St. Louis

http://www.cse.wustl.edu/~jain/cse473-23/

©2023 Raj Jain

Student Questions

Lab 6 (Cont)

- 3. Examine Frame 1. This is an ARP request.
 - A. What are the hexadecimal values for the source and destination addresses in the Ethernet frame containing the ARP request message?
 - B. What is the hexadecimal value for the two-byte Frame type field? What upper layer protocol does this correspond to?
 - c. How many bytes from the very beginning of the Ethernet frame does the ARP opcode field begin?
 - D. What is the value of the opcode field within the ARP payload?
 - E. What is the IP address of the sender?
 - F. What are the target MAC and IP addresses in the ARP "question"?

Student Questions

Washington University in St. Louis

Lab 6 (Cont)

- 4. Examine Frame 2. This is the ARP response.
 - A. What are the hexadecimal values for the source and destination addresses in the Ethernet frame containing the ARP response message?
 - B. What is the hexadecimal value for the two-byte Frame type field? What upper layer protocol does this correspond to?
 - c. How many bytes from the very beginning of the Ethernet frame does the ARP opcode field begin?
 - D. What is the value of the opcode field within the ARP payload?
 - E. What is the IP address of the sender?
 - F. What is the target MAC and IP addresses in the ARP "answer"?

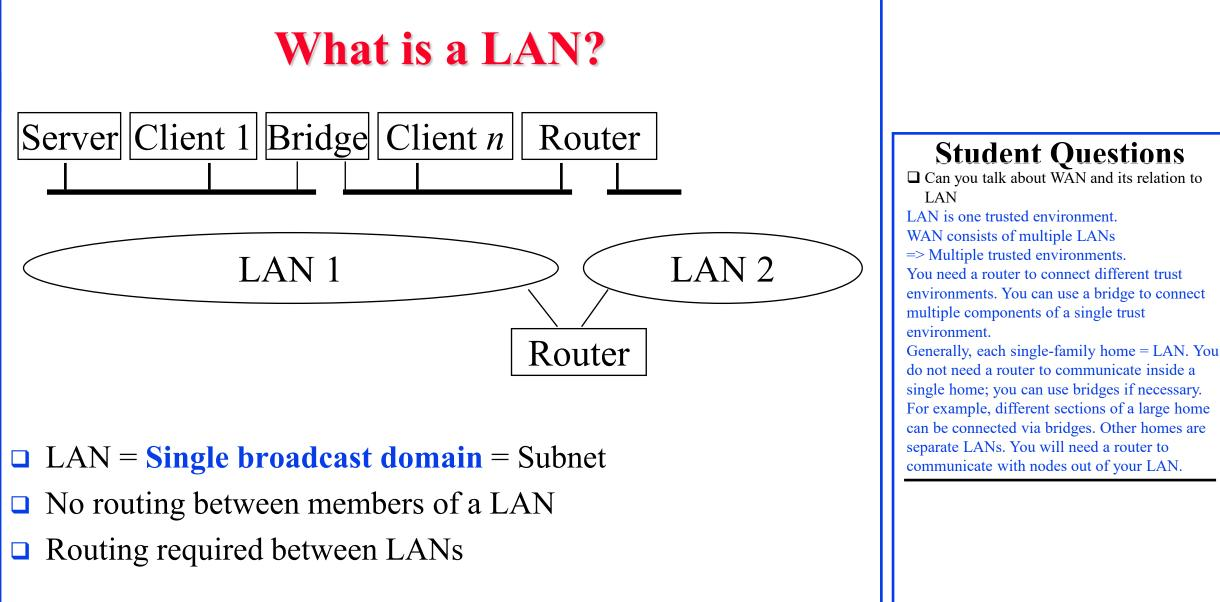
For all questions of this lab, please provide numerical answers only. No need to add screen captures.

Washington University in St. Louis

http://www.cse.wustl.edu/~jain/cse473-23/

©2023 Raj Jain

Student Questions



For example, different sections of a large home can be connected via bridges. Other homes are separate LANs. You will need a router to communicate with nodes out of your LAN.

Student Questions

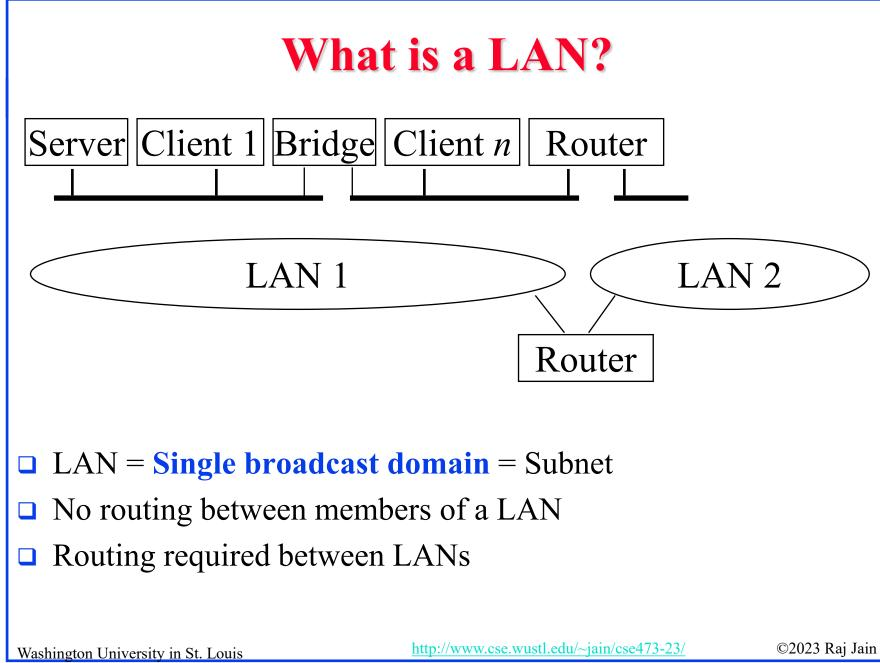
LAN

Washington University in St. Louis

http://www.cse.wustl.edu/~jain/cse473-23/

©2023 Raj Jain





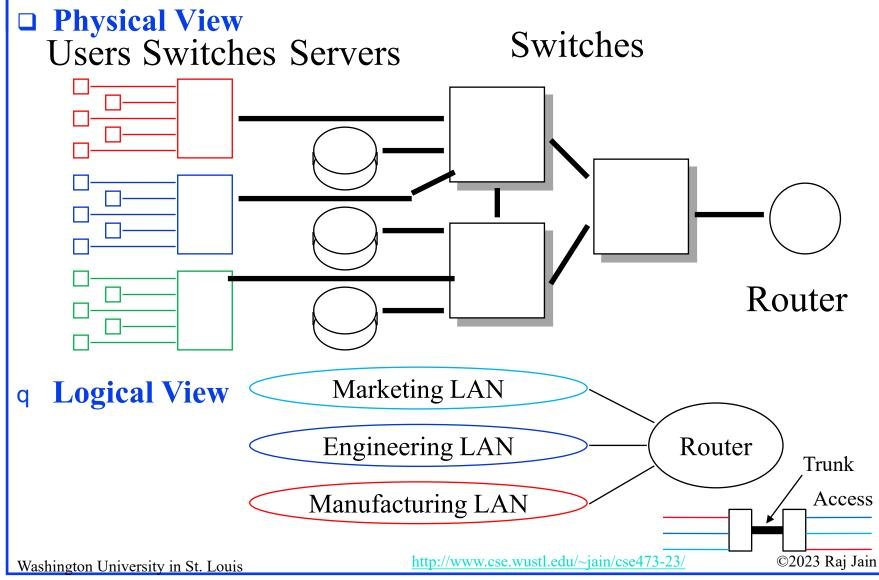
Student Questions

What does saying "no routing is required between members in a LAN" mean? Is it because the addresses of LAN members are known to each other? LAN members communicate using the LAN layer. They don't need a router.

Next Q 6.52b

6.41b

What is a Virtual LAN



Student Questions

□ Given two computers with identical network address *masks* (e.g., 192.168.1.0/24) but different VLANs with an access port link, do we need a router to communicate across the VLANs? If the link is in access mode, I think we can ping across machines.

Each VLAN has a different address mask. Each VLAN is a different subnet.

■ While reading more about VLAN, I came across a trunk port/access port. Could you discuss how these are used for inter-VLAN communication?

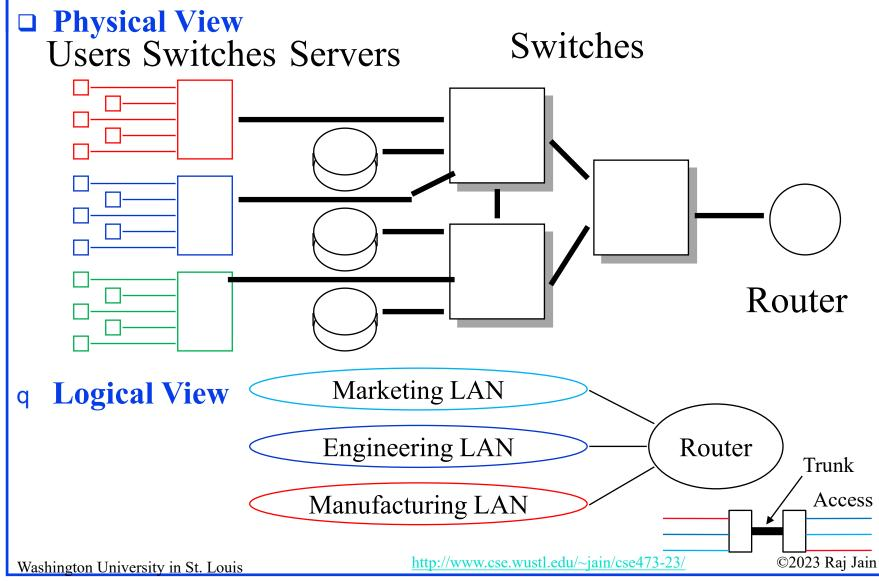
The advanced topic for CSE 574S: Ref: https://www.educba.com/trunk-port-vs-access-port/

❑ Why do we want to isolate VLANs?

The organization using a VLAN wants its privacy.

6.42a

What is a Virtual LAN



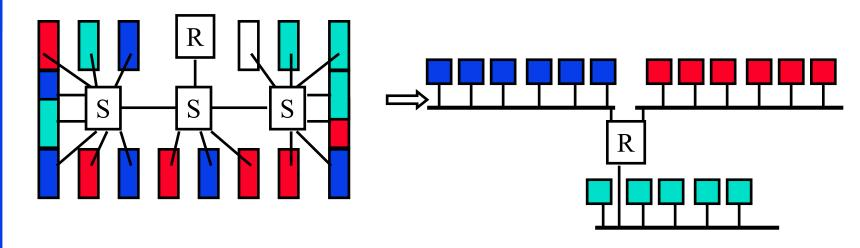
Student Questions

What is the difference between a physical and a virtual LAN, and is there any difference in their structure? If so, what advantages and disadvantages do both have with each other?
 VLANs allow a single network infrastructure to be used by many departments.
 What is the purpose of virtual LAN?

See above.

6.42a

Virtual LAN



- Virtual LAN = Broadcasts, and multicast goes only to the nodes in the virtual LAN
- ❑ LAN membership is defined by the network manager ⇒ Virtual

Student Questions

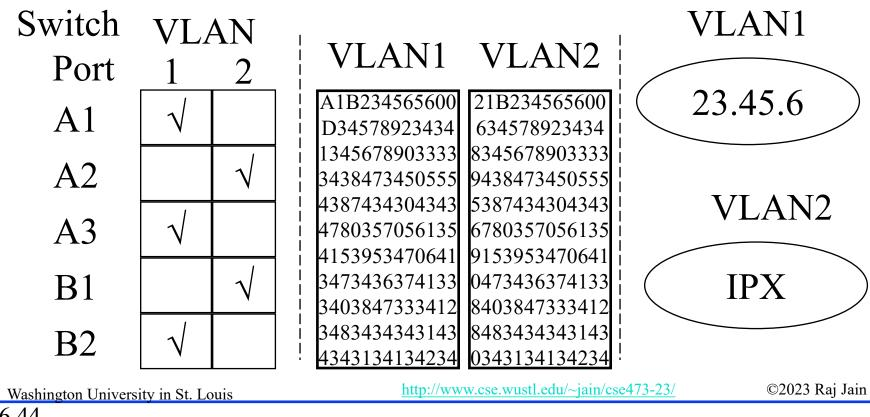
 On the virtual LAN slide, you had 3 different departments. Would contact with an onsite mail server become more complicated?
 No. IP can go over many LANs (and VLANs.)

When broadcasting to a VLAN, do all messages get broadcast to the entire network, and only at the last link is the packet selectively sent?

All switches may hear all traffic. Intermediate switches know if there are any nodes for a VLAN on one of its ports.

Types of Virtual LANs

- □ Layer-1 VLAN = Group of Physical ports
- □ Layer-2 VLAN = Group of MAC addresses
- $\Box Layer-3 VLAN = IP subnet$



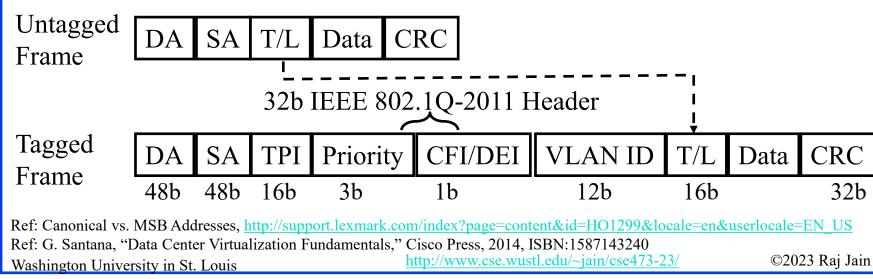
Student Questions

□ How are the three VLAN layers related? These are three <u>types</u> of VLANs, not layers of VLANs. You generally use only one type of VLAN.

Does a VLAN decrease performance since it may need to be implemented in software?

IEEE 802.1Q-2011 Tag

- **Tag Protocol Identifier (TPI)**
- Priority Code Point (PCP): 3 bits = 8 priorities 0..7 (High)
- □ **Canonical Format Indicator** (**CFI**): $0 \Rightarrow$ Standard Ethernet, 1 \Rightarrow IBM Token Ring format (non-canonical or non-standard)
- □ CFI now replaced by Drop Eligibility Indicator (**DEI**)
- □ VLAN Identifier (12 bits \Rightarrow 4095 VLANs)
- Switches forward based on MAC address + VLAN ID Unknown addresses are flooded.



Student Questions

□ Why are VLAN IDs needed in the link layer if the subnet mask in network layer takes care of that? Ethernet switches do not speak IP. Subnet mask is an IP/IETF concept. VLAN is an Ethernet/IEEE concept. There are many types of VLANs. L3 VLANs (based on subnet mask) are one of them. There are others.

Are these tags added by switches?

Yes.

There is a lot of detail here. Are we required to know everything here?

Yes.

Switched Local Area Networks : Review

- 1. IEEE 802.3 uses a *truncated binary exponential backoff*.
- 2. Ethernet uses 48-bit addresses, of which the first bit is the unicast/multicast, 2nd bit is universal/local, and 22-bits are OUI (Organizationally unique identifier).
- 3. Ethernet bridges are transparent and self-learning, using source addresses in the frame.
- 4. Bridges are layer 2 devices, while routers are layer 3 devices and do not forward layer 2 broadcasts.
- 5. Address Resolution Protocol (ARP) is used to find the MAC address for a given IP address and vice versa.
- 6. The IEEE 802.1Q tag in Ethernet frames allows a LAN to be divided into multiple VLANs. Broadcasts are limited to each VLAN, and you need a router to go from one VLAN to another.

Ref: Section 6.4, Review Questions R9-R16

Washington University in St. Louis

6.46

http://www.cse.wustl.edu/~jain/cse473-23/

©2023 Raj Jain



□ Is the OUI 22 bits or 24 bits?

The first two bits are unicast/multicast and Global/Local. So the next 22 bits indicate the "Organization".

□ Are there ways that the link layer has been built to incorporate machine learning? If so, Do you foresee machine learning being used in the future in this layer?

Not aware of ML in the Link layer.

End of Part 2

Dverview Multiprotocol Label Switching

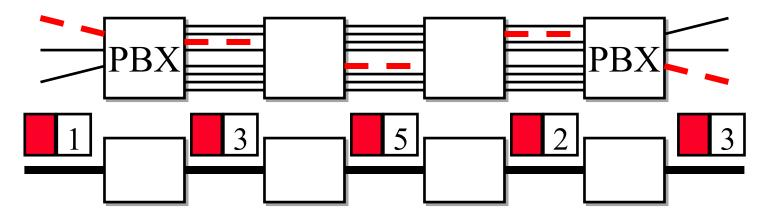
Connection-oriented IP: Paths set up in advance Borrowed from the Telephone networks

- Multiprotocol Label Switching (MPLS)
- Label Switching Example
- MPLS Forwarding Tables
- MPLS versus IP Paths
- MPLS Label Format

Student Questions

Which protocols are most common for MPLS to be used for?MPLS is used by all telecoms

Multiprotocol Label Switching (MPLS)



- □ Allows virtual circuits in IP Networks (May 1996)
- □ Each packet has a virtual circuit ID called 'label'
- Label determines the packet's queuing and forwarding
- □ Circuits are called Label-Switched Paths (LSPs)
- □ LSPs have to be set up before use
- Label-switching routers (LSRs) allows traffic engineering

Washington University in St. Louis

6.48a

http://www.cse.wustl.edu/~jain/cse473-23/

©2023 Raj Jain

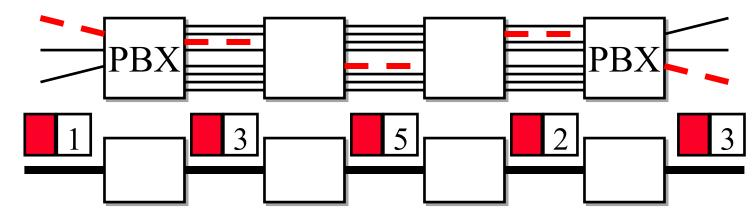
Student Questions

■ How are labels and SDN used in conjunction? As for load-balancing, would an LSR automatically start using some of the backup routes if an ICMP quench message came?

OpenFlow has been extended to include MPLS labels. The tables indicate what to do for each label.

Does MLPS reroute possibly cause troubles in the IP routing path calculation?
 No. LSRs are designed for this.

Multiprotocol Label Switching (MPLS)



- □ Allows virtual circuits in IP Networks (May 1996)
- □ Each packet has a virtual circuit ID called 'label'
- Label determines the packet's queuing and forwarding
- □ Circuits are called Label-Switched Paths (LSPs)
- □ LSPs have to be set up before use
- Label-switching routers (LSRs) allows traffic engineering

http://www.cse.wustl.edu/~jain/cse473-23/

©2023 Raj Jain

Student Questions

- □ How are the tables set up? *See Slide 6.66*
- □ Can you repeat this page? *Sure*.
- What kind of traffic does MPLS route (IP packets, frames)? And what makes it different from the layer 3 interior routing protocols (iBGP, OSPF)?

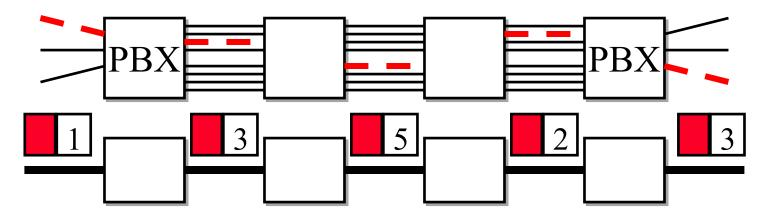
MPLS may use routing protocols to find the path before setting it up.What is a PBX again?

Private Branch Exchange.

□ What does a PBX represent? *A telephone exchange*.

Washington University in St. Louis 6.48b

Multiprotocol Label Switching (MPLS)



- □ Allows virtual circuits in IP Networks (May 1996)
- □ Each packet has a virtual circuit ID called 'label'
- Label determines the packet's queuing and forwarding
- □ Circuits are called Label-Switched Paths (LSPs)
- □ LSPs have to be set up before use
- Label-switching routers (LSRs) allows traffic engineering

Washington University in St. Louis

6.48c

http://www.cse.wustl.edu/~jain/cse473-23/

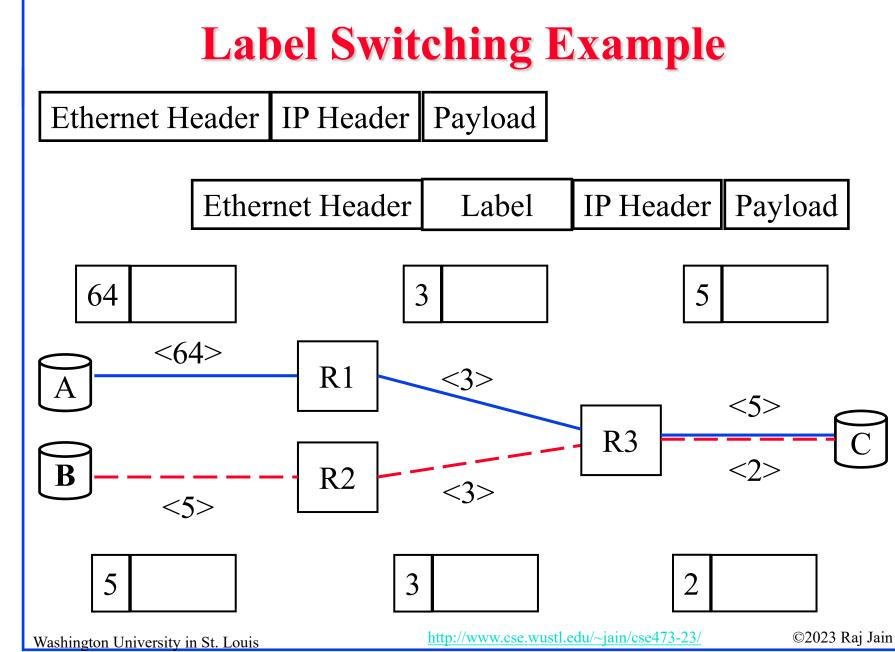
©2023 Raj Jain

Student Questions

□ What is the main reason for having MPLS?

Telecoms need to guarantee the quality of service. They can not charge for the best-effort service. MPLS allows them to do that on the Internet.

□ Do most routers support it? *You need special routers – LSRs.*



Student Questions

- Do the Ethernet Q tag or the MPLS tags use up some of the 1500B used for the L3 payload? Yes, they do.
- What is meant by virtual circuits?

VC was defined in the previous slide.

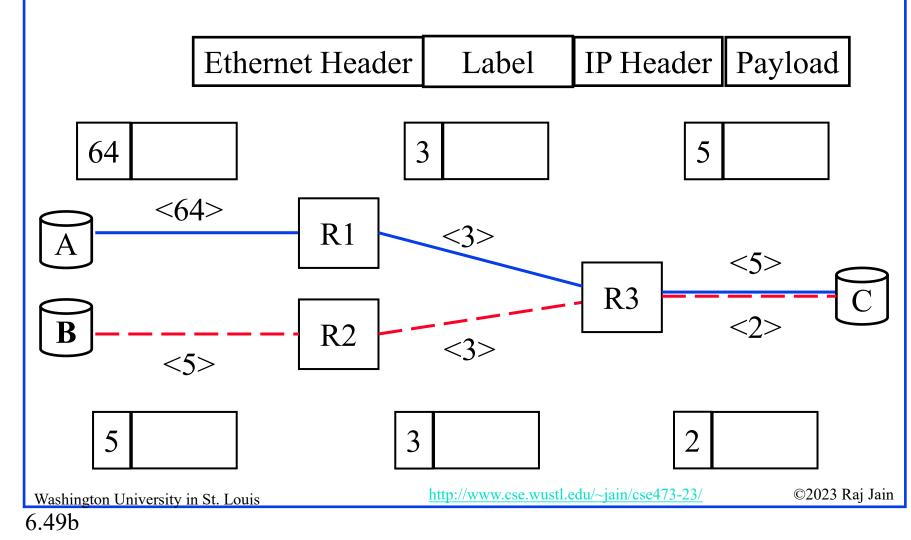
- □ The ports on the slide that you referred to are all physical ports on the router, correct? *Yes*
- How big are the tables for each port on a router typically?
 Varies with the size of the routers.
 You may have several thousand VCs
- on a port.
- □ Is layer 2.5 between routers also?

Between special routers - LSRs.

6.49a

Label Switching Example

Ethernet Header IP Header Payload

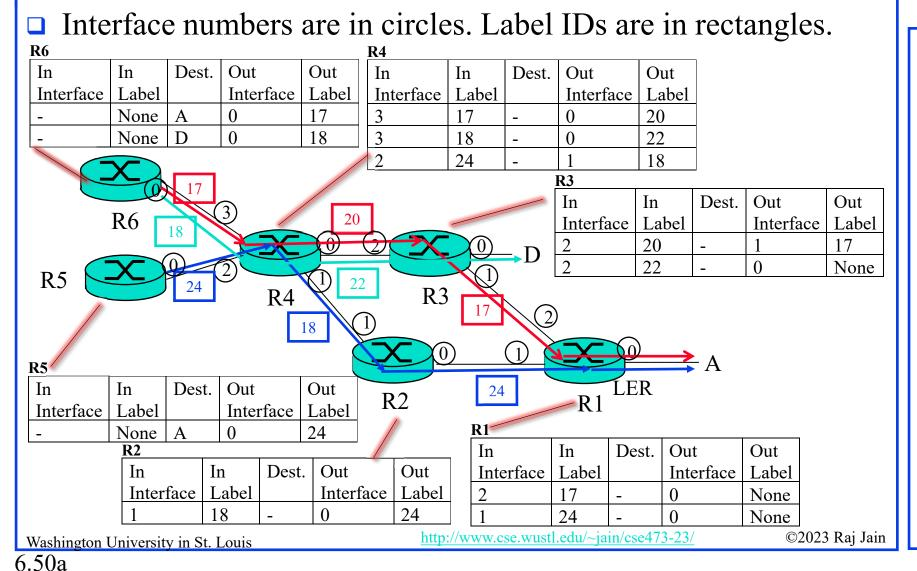


Student Questions

- Are labels attached at source and removed when switching?
 Attached at the first node that understands MPLS. Replaced
 when switching. Removed at the last MPLS node.
- Can we attach multiple labels to one packet?
- Yes. That's an extension.
- □ What is the relationship between label and address.

The first LSR looks up the address and attaches a label.

MPLS Forwarding Tables



Student Questions

□ Why aren't both of R6's outgoing labels the same since they are both going from R4 to R3 on the same outgoing interface of R4?

This is the difference between IP address-based routing vs. MPLS label-based routing. A Label indicates a path. An address indicates a destination. Green and red are different paths, even though they share several intermediate points.
Why don't we need to pass the destination address across different tables?

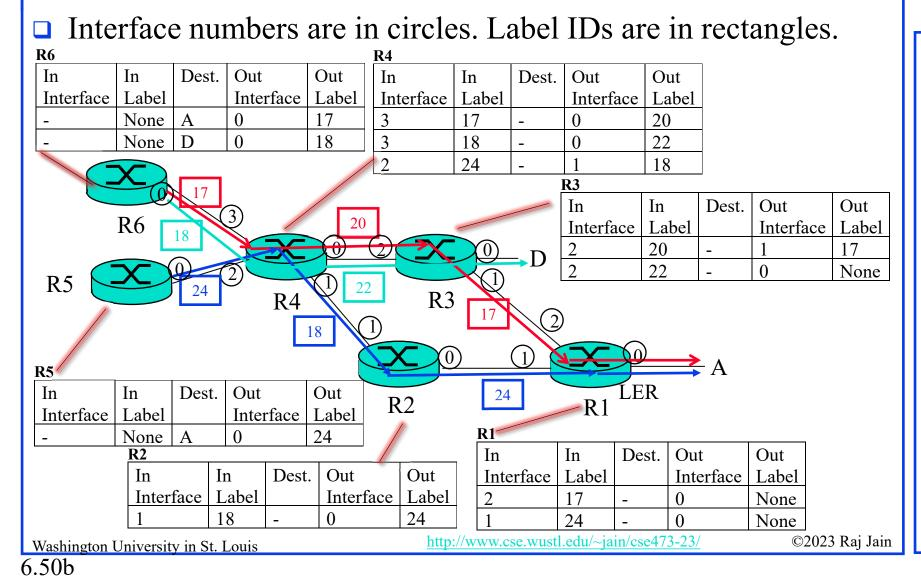
MPLS frames are forwarded by looking at MPLS labels. The address is not required if the labelswitched path (LSP) has been set up. To set up the LSP, you need the address and routing table.

By row numbers in the MPLS table.
Does the destination have a table?
Not for incoming packets. Maybe

How is the label assigned?

for packets going back.

MPLS Forwarding Tables



Student Questions

□ What does the interface number represent?

Interface = Router port.

□ How are the terms "interfaces" and "ports" related in MPLS?

Interface = *Router port.*

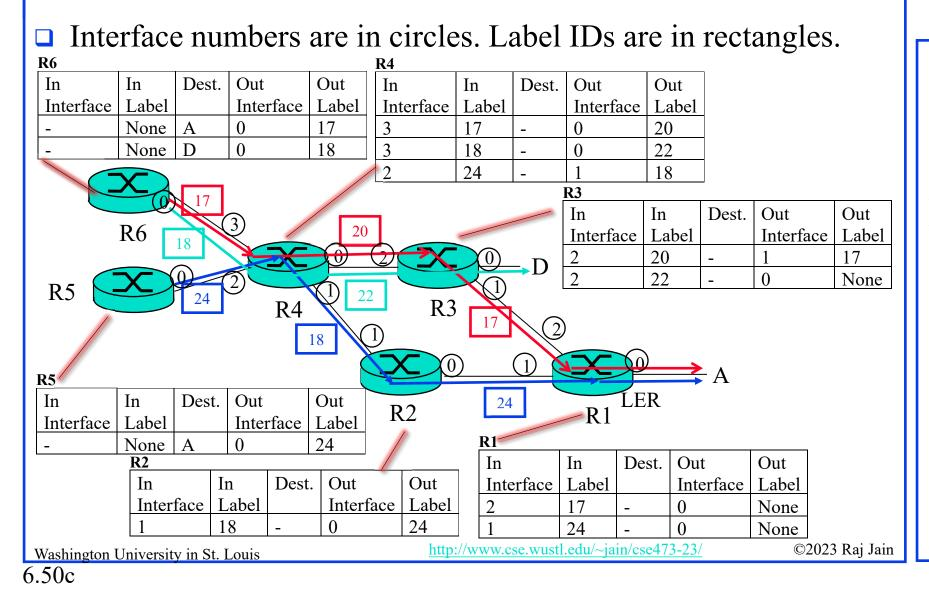
Does the number of ports equal the number of interfaces?

Yes.

Are MPLS forwarding tables updated with new routeswhenevere a host sends traffic to a new IP address?

A new VC is set up every time a host sends traffic to a new host, just like phone calls.

MPLS Forwarding Tables



Student Questions

□ What would happen if there is congestion or failure on the red path to A? Would it consider the blue path at R4?

No. Congestion cannot happen to MPLS traffic. All resources are reserved in advance.

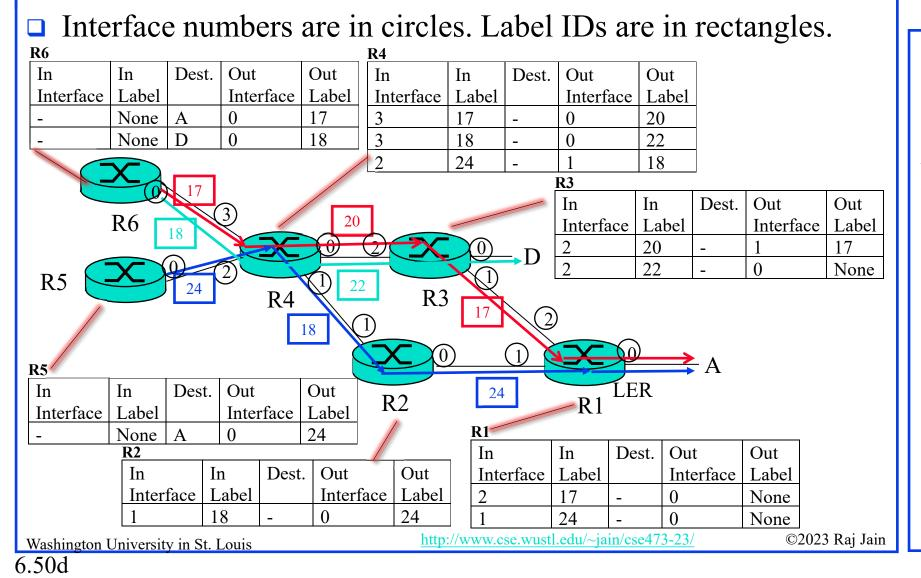
Can you explain the MPLS forwarding table one more time?

Sure.

□ What would happen if the interface and label do not match any table entry?

The packet would be dropped. All labels are set up in advance.

MPLS Forwarding Tables



Student Questions

Is the router LER that lists destinations in the table? For example, R6.

All routers at the edge are LERs. Edge is defined where the next/previous node does not understand MPLS.

Notes

Error in the Book:

- > The tables are per interface, not per router.
- For compatibility, we have kept the table per router but added the input interface column.
- > The book lists no input interface in the table.
- The same label #s are allowed to be used in different interfaces of the same router. For example, See Router R3 in the "Label Switching Example" slide.
- > The textbook notation will not allow this possibility.
- Only one direction of circuits is shown for clarity.
 - > There is an equal number of reverse circuits that have their own labels not related to forward labels.
- □ Out Label=None ⇒ MPLS Tag is removed. In Label=None ⇒ Packet arrives with no MPLS tag.

Student Questions

□ Why are the tables of MPLS per-interface, not per router? *MPLS tables are used only to forward the frame from one interface to another interface inside the same router. And the label is changed so that the next router will be able to do the same.*

□ Does each interface on the same router maintain an identical table? *The tables on each interface are different. In the book, only one MPLS table is used per router, so we have added the input interface column to show rows used at that interface. If per-interface tables were kept, that column would not be required, and all rows will refer to the same interface.*

6.51

MPLS Label Switched Paths (LSPs)

- □ Label-switched paths (LSPs) are set up before use. \Rightarrow Connection-oriented
- During setup, each router tells the previous router what label it should put on the frames of that LSP.
- □ The label is actually an index in the MPLS forwarding table.
- Indexing in an MPLS table is much faster than searching in IP tables.
- □ Although speed was one reason for using MPLS, but the main reason is that the bandwidth can be reserved along the path.
- □ Labels are local. The same label ID may be used by different routers for different LSPs.
- □ The label ID changes along various links of the same LSP.
- □ Label IDs are 20-bit long ⇒ 2²⁰-1 Labels. Labels 0-15 are reserved.

Student Questions

• What is meant by bandwidth being reserved?

The sum of the traffic cannot exceed the capacity like airlines.

Can the paths be altered later?Or are they permanently set?

The paths can be deleted and reset from the beginning.

Would changing one path later potentially conflict with other paths?

No. All new paths have to honor previous reservations.

• Why labels 0-15 are reserved?

For internal use.

Washington University in St. Louis

http://www.cse.wustl.edu/~jain/cse473-23/



MPLS Label Switched Paths (LSPs)

- ❑ Label-switched paths (LSPs) are set up before use.
 ⇒ Connection-oriented
- During setup, each router tells the previous router what label it should put on the frames of that LSP.
- □ The label is actually an index in the MPLS forwarding table.
- Indexing in an MPLS table is much faster than searching in IP tables.
- □ Although speed was one reason for using MPLS, but the main reason is that the bandwidth can be reserved along the path.
- □ Labels are local. The same label ID may be used by different routers for different LSPs.
- □ The label ID changes along various links of the same LSP.
- □ Label IDs are 20-bit long \Rightarrow 2²⁰-1 Labels. Labels 0-15 are reserved.

Student Questions

 Would it be correct to say that each LSP has its own independent set of label IDs?

No. Labels of two LSPs coming on the same wire cannot be same and so they are not independent.

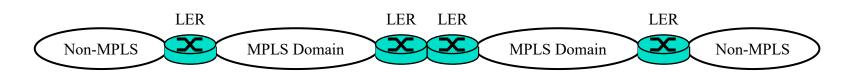
Washington University in St. Louis

6.52b

http://www.cse.wustl.edu/~jain/cse473-23/

©2023 Raj Jain

Label Edge Routers (LERs)



- Routers connected to non-MPLS routers or nodes or routers of other MPLS domains are called Label Edge Routers (LERs)
- LERs add labels to frames coming from non-MPLS nodes or remove their labels if forwarding to non-MPLS nodes or other domains.
- The labels added by LERs may be based on destination address along with other considerations, such as source address, QoS, etc.
- Other LSRs forward based solely on the label and the interface the frame came in. They do not look at the destination address field.

Student Questions

Is MPLS used in place of other routing protocols we discussed within MPLS domains? Or does it use a mix?

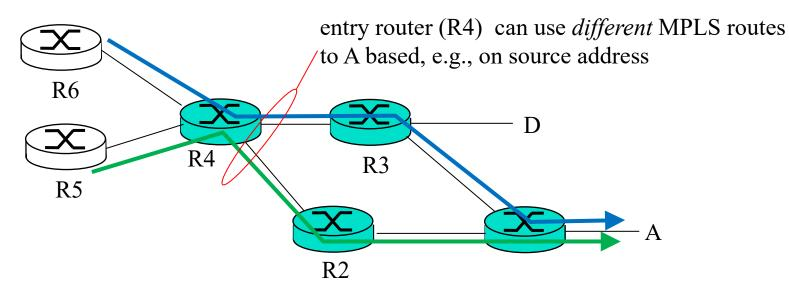
Other routing protocols may be used to determine the MPLS path.

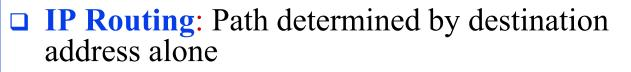
Does domain manager mean the MPLS domain?

Yes. MPLS domains may represent different phone companies.

Washington University in St. Louis

MPLS versus IP Paths





- **MPLS Routing:** Path can be based on source and destination address, flow type, ...
 - **Fast reroute:** Precompute backup routes in case of link failure

IP-only

- router
- MPLS and *IP* router

Student Questions

 \Box In the exam context, can we assume it's an "MPLS and IP" router if not specified?

Yes. Every router is always an MPLS and IP router. IP routing is required to set up MPLS paths.

Why is it beneficial to base routing on more than the destination address?

Guaranteed quality of service

What advantages do interior routing protocols have on MPLS then?

MPLS provides guaranteed QoS.

Why isn't this used in place of other routing protocols if it has these additional features? It is extensively used in telecom networks.

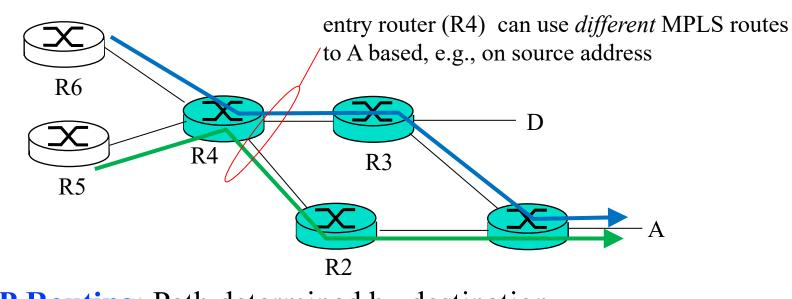
Washington University in St. Louis

6.54a

http://www.cse.wustl.edu/~jain/cse473-23/

©2023 Raj Jain

MPLS versus IP Paths

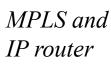


Student Questions

If LSPs have to be set up beforehand, do the backup routes for fast rerouting also need to be preordained?
 Yes, if required.

- IP Routing: Path determined by destination address alone
- □ MPLS Routing: Path can be based on source and destination address, flow type, ...
 - Fast reroute: Precompute backup routes in case of link failure

IP-only router



Washington University in St. Louis

6.54b

http://www.cse.wustl.edu/~jain/cse473-23/

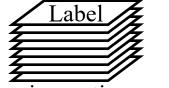
©2023 Raj Jain

MPLS Label Format

■ MPLS label is inserted after the layer 2 header but before the layer 3 header ⇒ MPLS is Layer 2.5

> 20-bit label

> 3-bit Experimental: Class of Service



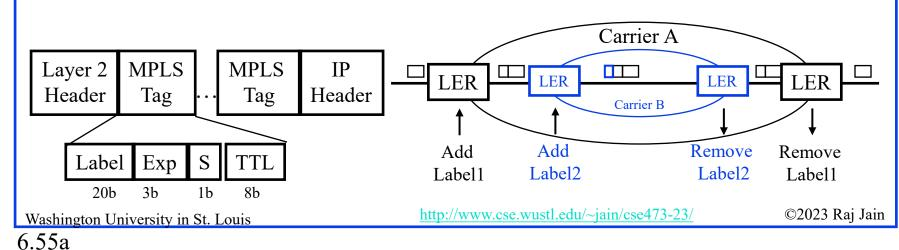
I-bit end-of-stack. A packet may have a stack of labels to allow carrier nesting.

□ TTL field is decremented for all forwarded packets.

When adding a label, the TTL field from the IP header is copied to the MPLS tag. When removing a label, the TTL field from the MPLS tag is copied to IP Header.

□ MPLS Signaling:

- > OSPF has been extended to help prepare label tables
- > There are several other "*Label Distribution Protocols*"



Student Questions

□ So VPNs are a form of overlay network? In a sense, yes. However, most people do not call it that.

We generally use overlay in L3 rather than L2.

□ What is a class of service? Service quality – lower delay, higher throughput, etc.

Can you explain the LER graph here again?

Sure.

Is it correct that LSRs only change the label but do not add or remove them?

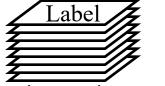
All routers that understand MPLS are LSRs. The LSRs at the edge add/remove labels. Those not at the edge only replace them.

MPLS Label Format

■ MPLS label is inserted after the layer 2 header but before the layer 3 header ⇒ MPLS is Layer 2.5

> 20-bit label

> 3-bit Experimental: Class of Service

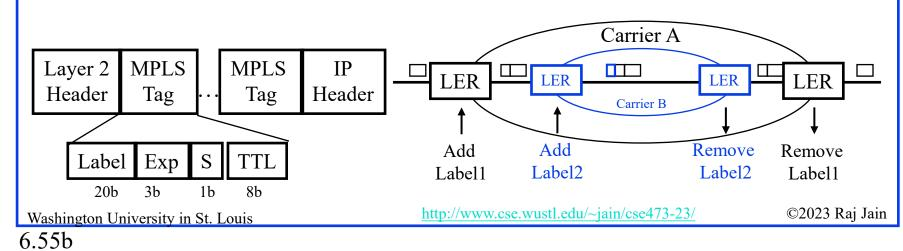


I-bit end-of-stack. A packet may have a stack of labels to allow carrier nesting.

TTL field is decremented for all forwarded packets.
 When adding a label, the TTL field from the IP header is copied to the MPLS tag.
 When removing a label, the TTL field from the MPLS tag is copied to IP Header.

□ MPLS Signaling:

- > OSPF has been extended to help prepare label tables
- > There are several other "*Label Distribution Protocols*"



Student Questions

□ Why must we keep the TTL field in the IP header after removing the label?

To keep track of how many hops the packet has traveled.

How is TTL decremented when the packet is forwarded between LSRs within an MPLS domain (since only the LERs decrement when they forward)?

All LSRs decrement the TTL field. LERs copy the IP TTL field to the MPLS TTL field.

MPLS: Review

- 1. Multiprotocol Label Switching (MPLS) allows virtual circuits called "Label Switched Paths (LSPs)" in IP
- Each packet has a Layer 2.5 MPLS tag which includes a 20-bit label ID
- 3. Label-switching routers (LSRs) forward based on the input interface and the label
- 4. The label table is prepared by a "Label Distribution Protocol." OSPF is one example of a LDP.
- 5. MPLS tags can be stacked to allow network nesting

Student Questions

- You mentioned an OSPF extension for distributing labels. Is there such an extension for ICMP? No.
- Why do you need access routers and border routers?

Border routers have to deal with routing to the world. Access routers send everything out on

one link.

Net

□ Is there a limit on how many MPLS tags can be stacked? *No*.

Ref: Section 6.5

Washington University in St. Louis

Homework 6C: MPLS

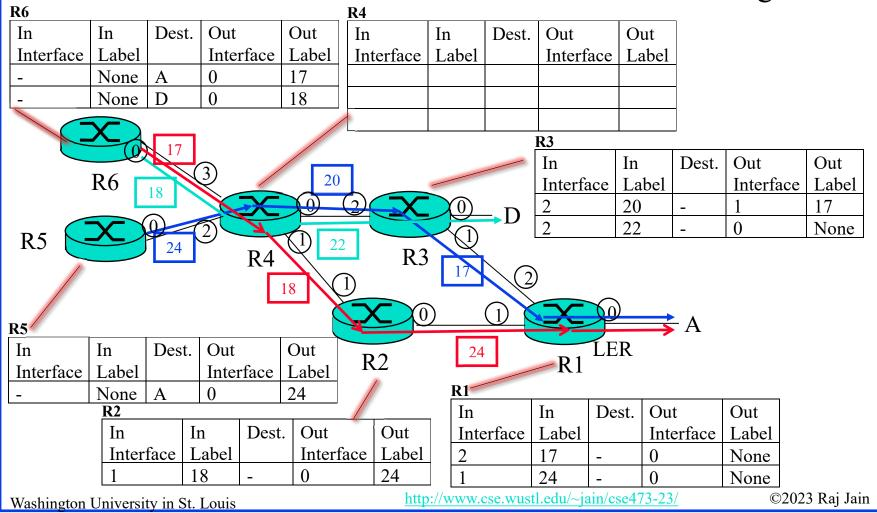
[6 points] Consider the MPLS network shown in the "MPLS Forwarding Tables" slide. Suppose that we want to perform traffic engineering so that packets from R6 destined for A are switched to A via R6-R4-R2-R1 and packets from R5 destined for A are switched via R5-R4-R3-R1. Show the updated MPLS table in R4 that would make this possible. For simplicity, use the same label values as shown currently. Only LSP paths change, and the table at Router R4.

Student Questions

6.57

Homework 6C (Cont)

□ Interface numbers are in circles. Label IDs are in rectangles.



Homework 6D: MPLS

[28 points] The next figure shows the flows on an MPLS network with the reverse direction flows. Using the Labels shown, fill in all the tables.



Homework 6D (Cont)

Interface numbers are in circles. Label IDs are in rectangles. **R6 R4** Dest. Out In In Out In Dest. Out Out In Interface Label Interface Label Interface Label Interface Label **R3** Out Dest. Out In In **R6** 20 Interface Label Interface Label () (1) 22 24 R4 R3 R5 18 A **R5** Dest. Out LER Out In In 24 R2 R 1 Label Label Interface Interface R1 **R2** In Dest. Out Out In Out Interface Label Interface Label In In Dest. Out Interface Label Interface Label http://www.cse.wustl.edu/~jain/cse473-23/ ©2023 Raj Jain Washington University in St. Louis

6.60

Google's Data Center



Student Questions

Source: http://webodysseum.com/technologyscience/visit-the-googles-data-centers/

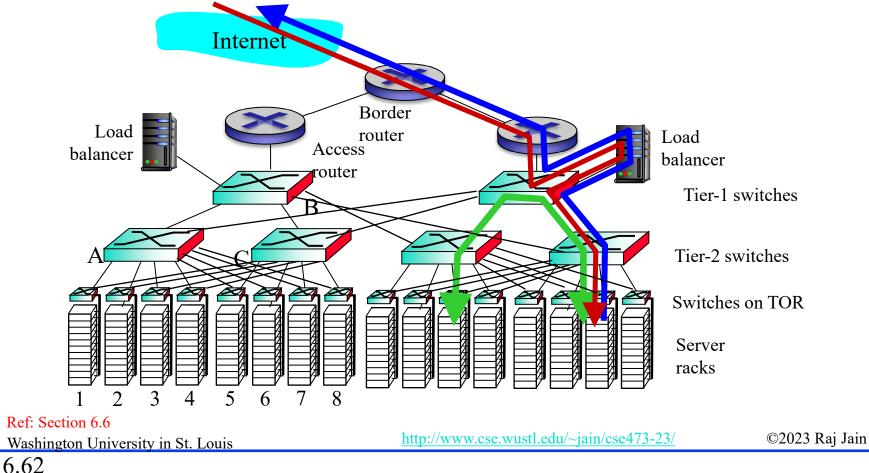
Washington University in St. Louis

http://www.cse.wustl.edu/~jain/cse473-23/

©2023 Raj Jain

Data Center Networks Topology

- □ **3-Tier Architecture**: Server switches, Aggregation, Core
- □ **Middleboxes**: Load balancer, Firewall, Intrusion detection, ...
- Rich Interconnection between switches
- Server switches on "top of rack" (TOR) or "end of rack" (EOR)



Student Questions

 Is TOR the bottom tier, aggregation the middle tier, and core the upper tier?

No. TOR is the position, not the tier.

 Do load balancers only interface with Tier-1 switches, and if so, why?

Load balancers can be used anywhere. Here, they are shown to separate the traffic at entry.

Protocols: Complete PictureTask: Connect and search in www.google.comDHCPDefaultDHCPDefaultGatewayServerGoogleAdvertiser						Student Questions
DHCP Request DHCP Respon ARP Request for Default Ga ARP Respons DNS Request DNS Respons TCP Syn TCP Syn Ack HTTP Requess HTTP Respon TCP FIN TCP FIN Ack TCP FIN Ack DNS Request DNS Respons TCP Syn TCP Syn Ack HTTP Request	st nse ateway e for Google se se st for Google se for Google for Google se for Google for Advertiser for Advertiser for Se for Advertiser for Se for Google for Go		tp://www.cse.wustl.edu			
6.63						

Summary



- 1. CRC uses mod-2 division using specially selected numbers
- 2. IEEE 802.3 uses a *truncated binary exponential backoff*.
- 3. Ethernet uses 48-bit universal addresses.
- 4. Ethernet bridges are transparent and self-learning
- 5. 802.1Q allows several virtual LANs inside a LAN.
- 6. Address Resolution Protocol (ARP) is used to find the MAC address for a given IP address and vice versa.
- 7. MPLS allows virtual circuits (LSPs) on IP networks.
- 8. Data centers use a multi-tier switching architecture with redundancy.

Washington University in St. Louis

6.64

http://www.cse.wustl.edu/~jain/cse473-23/

Student Questions

□ In general, the routing layer builds the table. The link layer follows the routing table, builds switch tables, and sends the bits. The data layer monitors the status of bits. Is that right?

The routing layer builds the routing tables. The data link layer does not follow the routing table. It builds its switch tables using its observations and sends frames.

The physical layer codes bits into waveform on the media and detect malformed bits.

The data link layer checks the correctness of the frames using CRC.

The routing layer further checks the correctness of datagrams using their checksum.

Acronyms

- ARPAddress Resolution Protocol
- □ ASCII American Standard Code for Information Exchange
- □ CAT Category
- CD Collision Detection
- CRCCyclic Redundancy Check
- CSMA Carrier Sense Multiple Access
- DA Destination Address
- DEI Drop Eligibility Indicator
- DHCP Dynamic Host Control Protocol
- DNS Domain Name Server
- DOCSIS Data over Cable Service Interface Specification
- **FDMA** Frequency Division Multiple Access
- HTTPHypertext Transfer Protocol
- □ ID Identifier
- □ IEEE Institution of Electrical and Electronic Engineers

Student Questions

□ How do routers know when an address is CIDR vs. classed?

Routers do not need to know. CIDR vs. classed is issue at address allocation time. Now all allocations are CIDR. Before CIDR, all allocations were class-based. Now, CIDR.

Acronyms (Cont)

Internet Protocol IP IPX Internetwork Packet Exchange LAN Local Area Network Label Distribution Protocol LDP Logical Link Control LLC Label Switched Path LSP MAC Media Access Control MAP Map Multiprotocol Label Switching MPLS MSB Most Significant Byte First Network Interface Card NIC **OSPF** Open Shortest Path First Organizationally Unique Identifier OUI Private Branch Exchange PBX PCP Priority Code Point PHY Physical Layer

Student Questions

• What is the purpose of OpenFlow, and why is it no longer used?

OpenFlow showed the world how to program networks. It turned out to be micromanagement, and so other protocols are used that are more granular.

Washington University in St. Louis

http://www.cse.wustl.edu/~jain/cse473-23/

©2023 Raj Jain

6.66

Acronyms (Cont)

- □ SA Source Address
- □ STP Shielded Twisted Pair
- **TCP** Transmission Control Protocol
- **TDMA** Time Division Multiple Access
- **TOR** Top of the Rack
- **TPI** Tag Protocol Identifier
 - TTL Time to live
 - TX Transmit

6.67

- UTPUnshielded Twisted Pair
- VLANVirtual Local Area Network



Student Questions

□ When should iBGP be used instead of OSPF?

OSPF prepares a routeing table and distributes it. BGP is used to distribute externally learned info.

- □ Can you go over HW 4a and 4b?
- □ I want to see my former attempts for assignments.

I don't know how to allow that on Canvas.

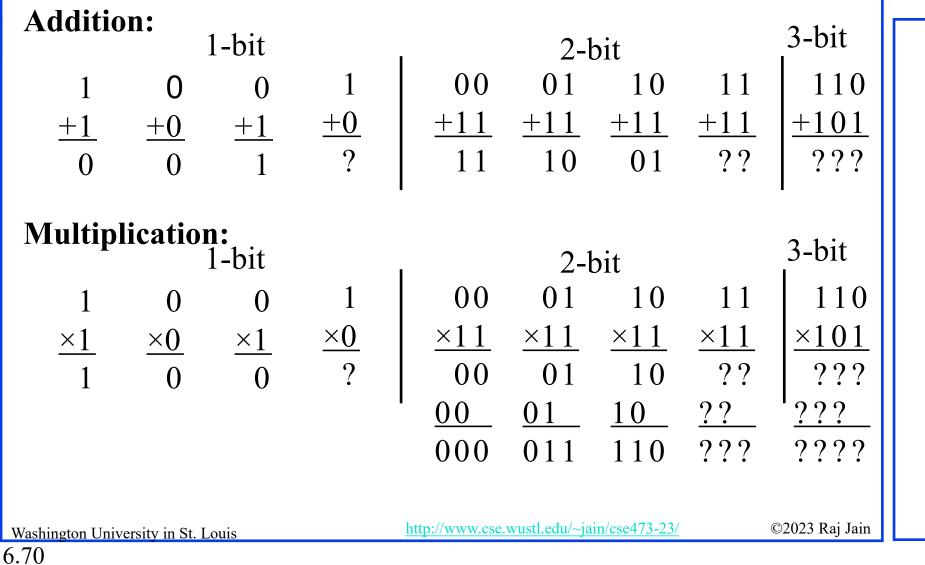
 Can you clarify whether a one-page cheat sheet can be front and back? I believe I came in with the wrong assumption last time.

You can use both the front and back sides of one $8.5" \times 11"$ sheet.

 Will this exam cover any mobile and wireless concepts?

No

Modulo 2 Arithmetic: More Examples



Modulo 2 Division: More Examples

