The Link Layer and LANs

Raj Jain

Washington University in Saint Louis Saint Louis, MO 63130 Jain@wustl.edu

Audio/Video recordings of this lecture are available on-line at:

http://www.cse.wustl.edu/~jain/cse473-11/

Washington University in St. Louis

CSE473S

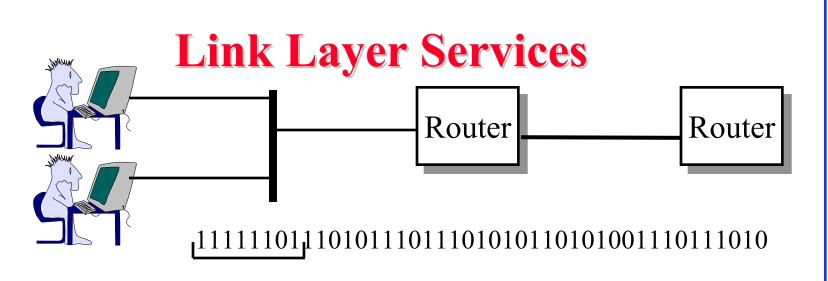


- 1. Datalink Services
- 2. Error Detection
- 3. Multiple Access
- 4. Bridging
- 5. Point-to-Point Protocol and MPLS

Note: This class lecture is based on Chapter 5 of the textbook (Kurose and Ross) and the figures provided by the authors.

Washington University in St. Louis

CSE473S



- ☐ Link = One hop
- ☐ Framing: Bit patterns at begin/end of a frame
- Multiple Access: Multiple users sharing a wire
- Flow Control
- Error Detection/Correction
- Reliable Delivery:
- Duplex Operation

Washington University in St. Louis

CSE473S

Line Duplexity

■ Simplex: Transmit or receive, e.g., Television

T \longrightarrow R

□ Full Duplex: Transmit and receive simultaneously, e.g., Telephone

T/R T/R

 Half-Duplex: Transmit and receive alternately, e.g., Police Radio

Washington University in St. Louis

CSE473S



Error Detection

- Parity Checks
- Check Digit Method
- Modulo 2 Arithmetic
- Cyclic Redundancy Check (CRC)
- Popular CRC Polynomials

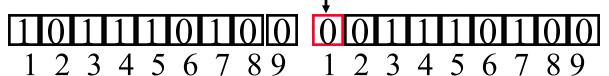
Washington University in St. Louis

CSE473S

Parity Checks



Odd Parity



1-bit error

000100100000110100

1 2 3 4 5 6 7 8 9 1 2 3 4 5 6 7 8 9

3-bit error

2-bit error


Even Parity

Washington University in St. Louis

CSE473S

Two Dimensional Parity

Detect and correct single bit errors



Washington University in St. Louis

CSE473S

Check Digit Method

■ Make number divisible by 9

Example: 823 is to be sent

1. Left-shift: 8230

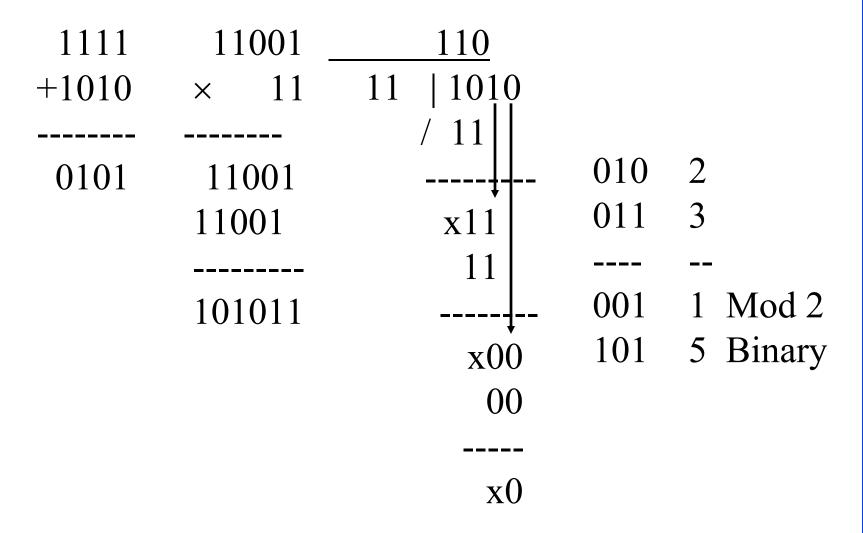
- 2. Divide by 9, find remainder: 4
- 3. Subtract remainder from 9: 9-4=5
- 4. Add the result of step 3 to step 1: 8235
- 5. Check that the result is divisible by 9.

Detects all single-digit errors: <u>7</u>235, 8<u>3</u>35, 82<u>5</u>5, 823<u>7</u>

Detects several multiple-digit errors: 8765, 7346

Does not detect some errors: <u>73</u>35, 8<u>77</u>5, ...

Modulo 2 Arithmetic



Washington University in St. Louis

CSE473S

Cyclic Redundancy Check (CRC)

- Binary Check Digit Method
- Make number divisible by P=110101 (n+1=6 bits)

Example: M=1010001101 is to be sent

- 1. Left-shift M by n bits $2^{n}M = 101000110100000$
- 2. Divide 2ⁿM by P, find remainder: R=01110
- 3. Subtract remainder from $P \leftarrow Not$ required in Mod 2
- 4. Add the result of step 2 to step 1: T=1010001101011110
- 5. Check that the result T is divisible by P.

Washington University in St. Louis

CSE473S

Modulo 2 Division

Q = 1101010110

P=110101)101000110100000=2ⁿM

<u>110101</u>

 $\underline{000000}$

01110 = R

Washington University in St. Louis

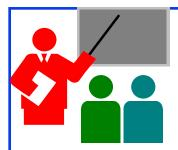
CSE473S

Checking At The Receiver

110101) 101000110101110

Washington University in St. Louis

CSE473S



Error Detection: Review

- 1. Parity bits can help detect/correct errors
- 2. Remainder obtained by diving by a prime number provides good error detection
- 3. CRC uses mod 2 division

Washington University in St. Louis

CSE473S

Homework 5A

□ Find the CRC of 1001100 using a generator 1011. Use mod 2 division. Show all steps.

Washington University in St. Louis

CSE473S

Review Exercises

- □ Do not submit
- □ R2
- □ P1, P2, P5, P6, P7
- □ Read Sections 5.1-5.2 (Pages 441-455)

Washington University in St. Louis

CSE473S



Ethernet and ARP

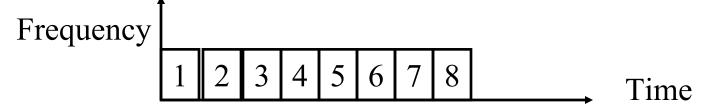
- 1. Multiple Access
- 2. CSMA/CD
- 3. IEEE 802.3 CSMA/CD
- 4. Ethernet Standards
- 5. CSMA/CD Performance
- 6. Distance-B/W Principle
- 7. Ethernet vs. Fast Ethernet
- 8. IEEE 802 Address Format
- 9. Address Resolution Protocol

Washington University in St. Louis


CSE473S

Multiple Access

- How multiple users can share a link?
- □ Time Division Multiplexing



Frequency Division Multiplexing



Washington University in St. Louis

CSE473S

CSMA/CD

- Aloha at Univ of Hawaii: Transmit whenever you like Worst case utilization = 1/(2e) =18%
- Slotted Aloha: Fixed size transmission slots Worst case utilization = 1/e = 37%
- □ CSMA: Carrier Sense Multiple Access Listen before you transmit
- p-Persistent CSMA: If idle, transmit with probability p. Delay by one time unit with probability 1-p
- □ CSMA/CD: CSMA with Collision Detection Listen while transmitting. Stop if you hear someone else

Washington University in St. Louis

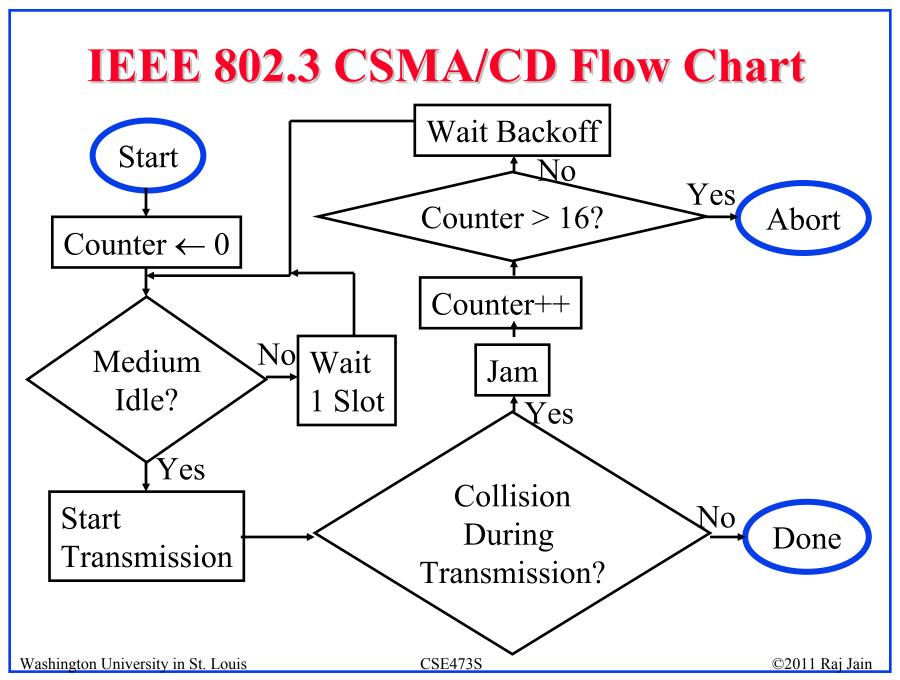
CSE473S

IEEE 802.3 CSMA/CD

- ☐ If the medium is idle, transmit (1-persistent).
- ☐ If the medium is busy, wait until idle and then transmit immediately.
- □ If a collision is detected while transmitting,
 - □ Transmit a jam signal for one slot (= 51.2 μs = 64 byte times)
 - □ Wait for a random time and reattempt (up to 16 times)
 - \square Random time = Uniform[0,2^{min(k,10)}-1] slots
- □ Collision detected by monitoring the voltage
 High voltage ⇒ two or more transmitters ⇒ Collision
 ⇒ Length of the cable is limited to 2 km

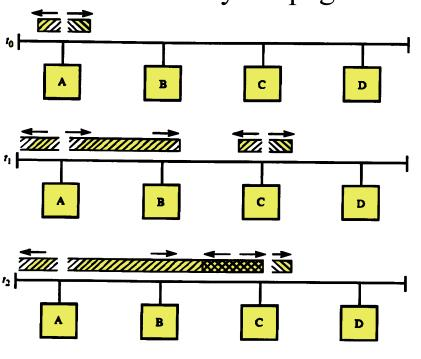
Washington University in St. Louis

CSE473S

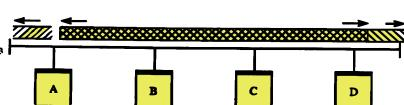


CSMA/CD Operation

Collision window = $2 \times \text{One-way Propagation delay} = 51.2 \,\mu\text{s}$



One way delay = 25.6 µs Max Distance <2.5 km



Washington University in St. Louis

CSE473S

IEEE 802 Address Format

□ 48-bit:1000 0000 : 0000 0001 : 0100 0011

: 0000 0000 : 1000 0000 : 0000 1100

= 80:01:43:00:80:0C

Organizationally Unique			
Identifier (OUI)		24 bits assigned by	
Individual/	Universal/	,	OUI Owner
Group	Local		

22

- Multicast = "To all bridges on this LAN"
- Broadcast = "To all stations"

= 1111111....111 = FF:FF:FF:FF:FF

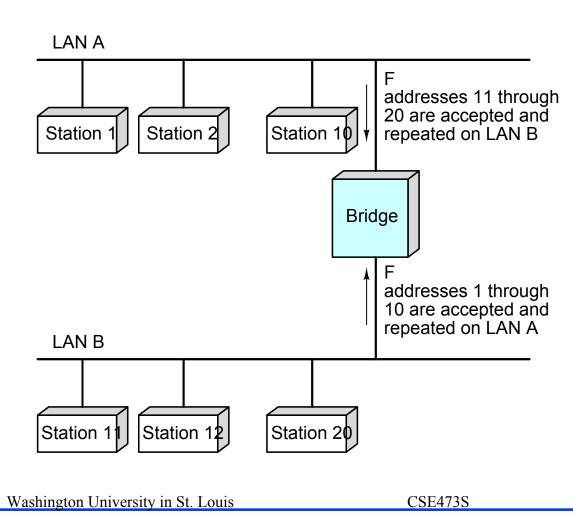
Washington University in St. Louis

CSE473S

©2011 Rai Jain

24

Bridges



Bridge: Functions

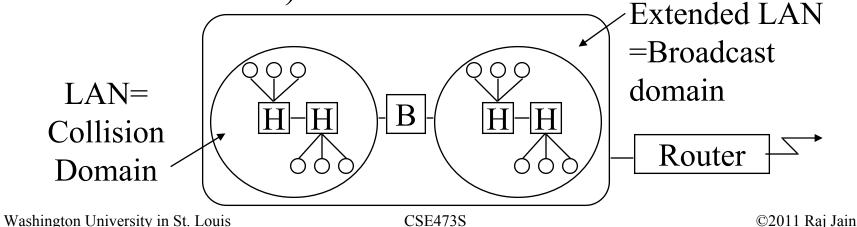
- Monitor all frames on LAN A
- □ Pickup frames that are for stations on the other side
- □ Retransmit the frames on the other side
- Knows or learns about stations are on various sides
 Learns by looking at source addresses ⇒ Self-learning
- Makes no modification to content of the frames. May change headers.
- Provides storage for frames to be forwarded
- □ Improves reliability (less nodes per LAN)
- □ Improves performance (more bandwidth per node)
- □ Security (Keeps different traffic from entering a LAN)
- May provide flow and congestion control

Washington University in St. Louis


CSE473S

Interconnection Devices

- **Repeater**: PHY device that restores data and collision signals
- □ **Hub:** Multiport repeater + fault detection, notification and signal broadcast
- **Bridge:** Datalink layer device connecting two or more collision domains
- **Router:** Network layer device (does not propagate MAC multicasts)



Address Resolution Protocol



- □ Problem: Given an IP address find the MAC address
- □ Solution: Address resolution protocol
- The host broadcasts a request: "What is the MAC address of 127.123.115.08?"
- □ The host whose IP address is 127.123.115.08 replies back:
 - "The MAC address for 127.123.115.08 is 8A-5F-3C-23-45-56₁₆"
- □ A router may act as a proxy for many IP addresses

Washington University in St. Louis

CSE473S

Ethernet and ARP: Review



- 1. CSMA/CD = Listen while transmitting and stop on collision
- 2. IEEE 802.3 uses a truncated binary exponential backoff.
- 3. Ethernet uses 48-bit addresses of which the first bit is the unicast/multicast, 2nd bit is universal/local, 22-bits are OUI (Organizationally unique identifier).
- 4. Address Resolution Protocol (ARP) is used to find the MAC address for a given IP address and vice versa.

Washington University in St. Louis

CSE473S

Review Exercises

- □ Do not submit
- □ Review questions R1-R4, R8-R12
- Problems: P14-P23, P25-P27, P28, P29-P32
 (Skip Problems P8-P13, P24)
- □ Read Sections 5.3-5-4 (Pages 469-486)

Washington University in St. Louis

CSE473S

Homework 5B

- Submit answer to the Problem 18:
- Suppose nodes A and B are on the same 10 Mbps Ethernet bus, and the propagation delay between the two nodes is 325 bit times. Suppose node A begins transmitting a frame and, before it finishes, node B begins transmitting a frame. Can A finish transmitting before it detects that B has transmitted? Why or why not? In the worst case when does B's signal reach A? (Minimum frame size is 512+64 bits).

A

Washington University in St. Louis

CSE473S



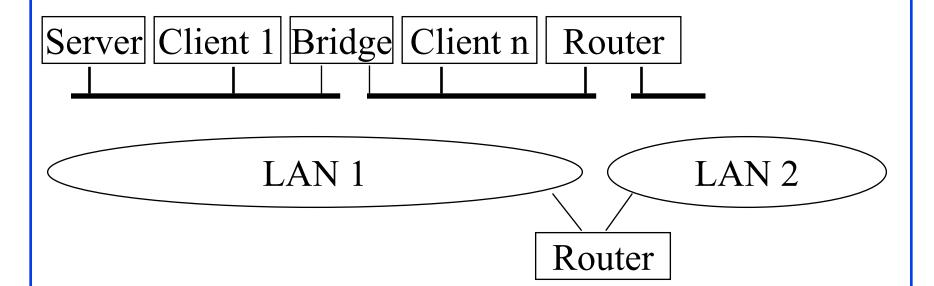
LLC, VLANs, PPP, and MPLS

- Virtual LAN
- 2. PPP
- 3. Multiprotocol Label Switching (MPLS)

Washington University in St. Louis

CSE473S

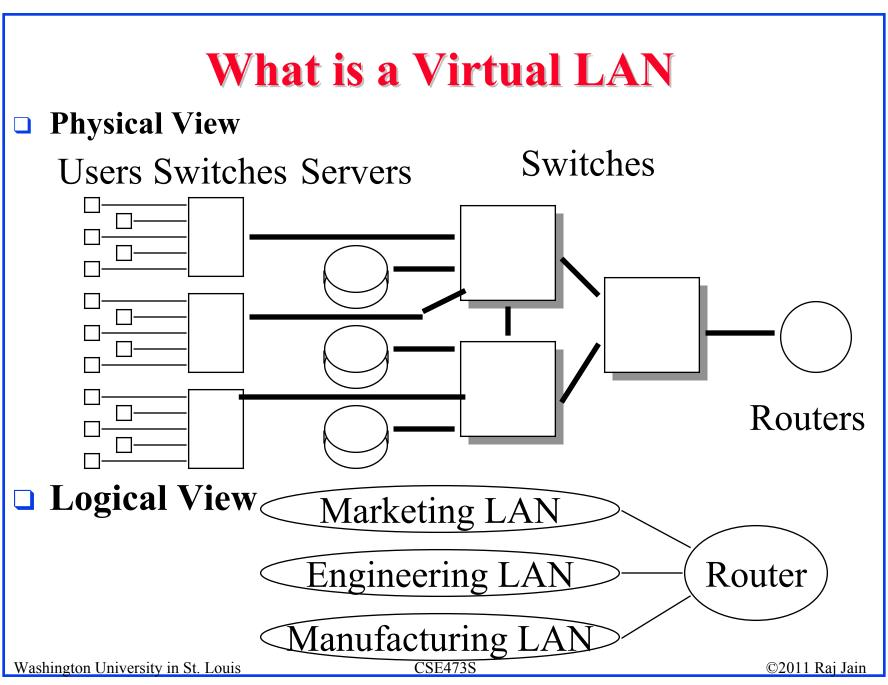
What is a LAN?



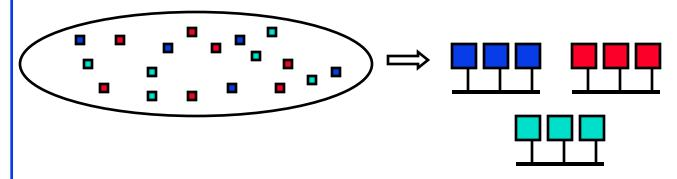
- □ LAN = Single broadcast domain = Subnet
- No routing between members of a LAN
- Routing required between LANs

Washington University in St. Louis

CSE473S



Virtual LAN



- □ Virtual LAN = Broadcasts and multicast goes only to the nodes in the virtual LAN
- □ LAN membership defined by the network manager ⇒ Virtual

Washington University in St. Louis

CSE473S

VLAN: Why?

- Virtual is Better than Real
 - □ Location-independent
 - ⇒ Marketing LAN can be all over the building
 - □ Users can move but not change LAN
 - □ Traffic between LANs is routed
 - ⇒ Better to keep all traffic on one LAN
 - □ Switch when you can, route when you must
 - ⇒ Do not VLAN over expensive WAN links
 - □ Better security

Washington University in St. Louis

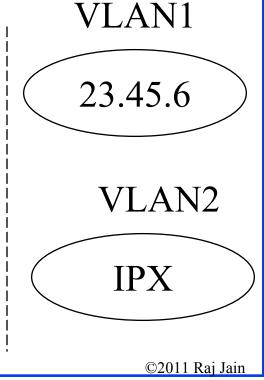
CSE473S

Types of Virtual LANs

- □ Layer-1 VLAN = Group of Physical ports
- □ Layer-2 VLAN = Group of MAC addresses
- □ Layer-3 VLAN = IP subnet

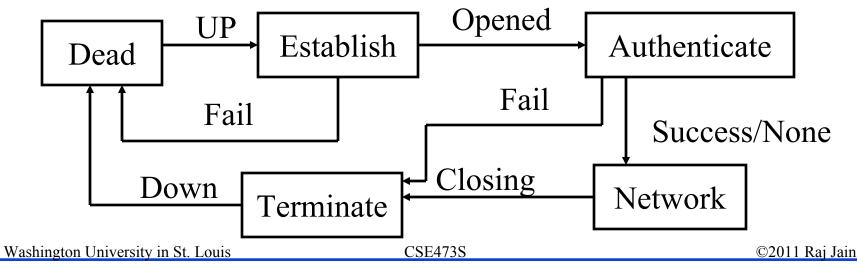
Switch	VLAN			
Port	1	2		
A1				
A2		$\sqrt{}$		
A3				
B1				
B2				
Washington University in St. Louis				

VLAN1 VLAN2 A1B234565600 D34578923434 1345678903333 3438473450555 4387434304343 4780357056135 4153953470641 3473436374133 3403847333412 3483434343143 4343134134234 VLAN2 21B234565600 634578923434 8345678903333 9438473450555 5387434304343 6780357056135 9153953470641 3473436374133 3403847333412 8403847333412 8483434343134



PPP: Introduction ISP's Modems

- Point-to-point Protocol
- Originally for User-network connection
- Now being used for router-router connection
- Three Components: Data encaptulation, Link Control Protocol (LCP), Network Control Protocols (NCP)



PPP (Cont)

- Typical connection setup:
 - ☐ Home PC Modem calls Internet Provider's router: sets up physical link
 - □ PC sends Link Control Protocol (LCP) packets
 - + Select PPP (data link) parameters. Authenticate.
 - □ PC sends Network Control Protocol (NCP) packets
 - + Select network parameters, E.g., Get IP address
- Transfer IP packets

Washington University in St. Louis

CSE473S

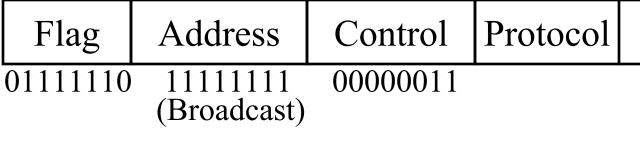
PPP Design Requirements [RFC 1557]

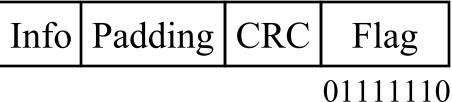
- Packet Framing: Bit stream to frames
- □ **Protocol Multiplexing**: carry any network layer protocol (not just IP) at same time
- □ Bit Transparency: must carry any bit pattern in data
- **Error Detection**: (no correction)
- □ Connection Liveness: Signal link failures
- Network Layer Address Negotiation: Endpoints can learn/configure each other's network address
- □ Non-Goals:
 - □ No error correction/recovery
 - □ No flow control
 - □ Out of order delivery OK
 - □ No need to support multipoint links (e.g., polling)

Washington University in St. Louis

CSF473S

PPP in HDLC-Like Framing



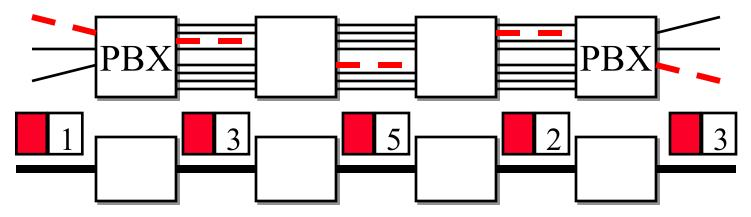


- \blacksquare Flag = 0111 1110 = 7E
- Byte Stuffing: $7E \Rightarrow 7D 5E$ $7D \Rightarrow 7D 5D$
- Byte stuffing method indicated in the textbook is incorrect.
- □ Address=FF \Rightarrow All stations. Control=03 \Rightarrow Unnumbered
- □ 16-bit CRC default. 32-bit CRC can be negotiated using LCP

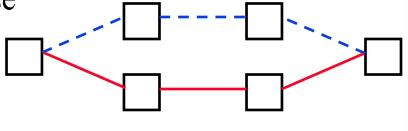
Washington University in St. Louis

CSE473S

Multiprotocol Label Switching (MPLS)



- □ Allows virtual circuits in IP Networks (May 1996)
- Each packet has a virtual circuit number called 'label'
- Label determines the packet's queuing and forwarding
- Circuits are called Label Switched Paths (LSPs)
- □ LSP's have to be set up before use
- Allows traffic engineering



Washington University in St. Louis

CSE473S

Label Switching Example Ethernet Header | IP Header | Payload Payload IP Header Ethernet Header Label 64 3 <64> **R**1 <3> **R3** R2 <5> 3 Washington University in St. Louis **CSE473S** ©2011 Raj Jain



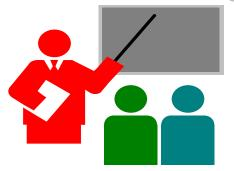
LLC, VLANs, PPP, MPLS:Review

- 1. Virtual LANs allow hosts to be moved to different broadcast domains (subnets).
- 2. Point-to-Point protocol (PPP) is used for link and network layer configuration and framing
- 3. Multiprotocol Label Switching (MPLS) allows label-switched paths (LSPs) in IP networks.

Washington University in St. Louis

CSE473S

Summary



- 1. CRC uses mod-2 division using polynomial representation for binary numbers
- 2. IEEE 802.3 uses a truncated binary exponential backoff.
- 3. Address Resolution Protocol (ARP) is used to find the MAC address for a given IP address and vice versa.
- 4. PPP is used for configuration and framing on point-to-point links
- 5. MPLS allows virtual circuits (LSPs) on IP networks.

Washington University in St. Louis

CSE473S

Review Exercises

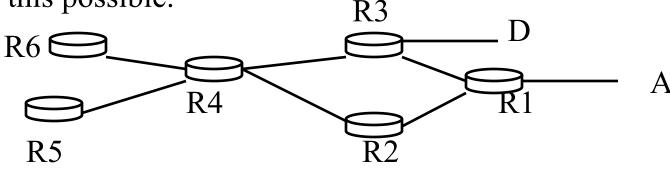
- Do not submit.
- □ Try the following textbook problems: R15, R16, P35-P36
- □ Read Sections 5.6-5.8 (Pages 486-504)

Washington University in St. Louis

CSE473S

Homework 5C

- Submit answer to Problem P35:
- Consider the MPLS network shown in Figure 5.36 and the labels described on page 503. Suppose that routers R5 and R6 are now MPLS enabled. Suppose that we want to perform traffic engineering so that packets from R6 destined for A are switched to A via R6-R4-R3-R1 and packets from R5 destined for A are switched via R5-R4-R2-R1. Show the MPLS tables in R5 and R6 as well as the modified table in R4 that would make this possible.



Washington University in St. Louis

CSE473S